# Weekly Market Summary

Published by: Missouri Department of Agriculture Ag Business Development Division Market News Program



Chris Chinn, Director
Jill Wood, Division Director
Tony Hancock, Editor
agmarketnews.mo.gov
http://www.ams.usda.gov/marketnews.htm

Michael L. Parson, Governor

Volume XLII, Number 35 ♦ P.O. Box 630, Jefferson City, MO 65102 ♦ (573) 751-4211 ♦ Monday, September 05, 2022

#### MISSOURI WEEKLY FEEDER CATTLE WEIGHTEDAVERAGE REPORT

Receipts: 17,505 Week ago: 19,199 Year ago: 18,807 Steers and Heifers Medium and Large 1—Weighted average weights and prices

#### STEERS: Medium and Large 1

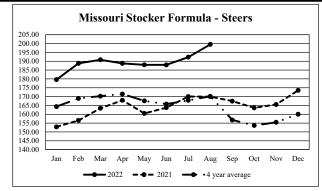
| 323 lbs. 227.86 524 lbs. 210.61 716 lbs. 189.42 925 lbs. 165.50 331 lbs. 194.96 526 lbs. 181.78 714 lbs. 173.10 1017 lbs. 114.00 375 lbs. 223.14 571 lbs. 204.81 770 lbs. 184.63 986 lbs. 162.25 373 lbs. 197.00 581 lbs. 177.68 780 lbs. 168.30 421 lbs. 222.78 626 lbs. 203.64 827 lbs. 174.14 421 lbs. 192.53 629 lbs. 178.09 840 lbs. 167.03 | 290 lbs. 234.04 474 lbs. 216.29 323 lbs. 227.86 524 lbs. 210.61 |                 | 872 lbs. 184.73 288 lbs. 203.62 |                 |                 |                   |
|--|---|-----------------|---------------------------------|-----------------|-----------------|-------------------|
|  | 375 lbs. 223.14 571 lbs. 204.81                                 | 770 lbs. 184.63 | 986 lbs. 162.25 373 lbs. 197.00 | 581 lbs. 177.68 | 780 lbs. 168.30 | 101 / 108. 114.00 |

Missouri Steer (Heifer) Stocker Formula for 09/05/2022 Monday's Missouri Stocker Formula consists of 3337 (3569) head with a weighted average weight of 546.77 (541.55) lbs. and a price value of 201.53 (179.02), 3.16 lower (0.85 lower) than last Monday.

This a rolling seven day calculated weighted value which combines all Feeder Steers reported by MDA/USDA Market News Service weighing from 400-649 lbs. in the Medium and Large 1 and Medium and Large 1-2 frame and muscle classifications, including all comment cattle except Brahman X. Heifer values are in parentheses.

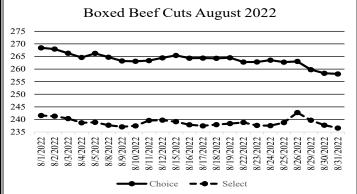
#### Missouri Weekly Cattle Auction Summary 09/05/22

Compared to last week, steers under 650 lbs. sold uneven from 5.00 lower to 5.00 higher, over 650 lbs. sold mostly steady. Heifers sold steady to weak. The supply of feeders was moderate to light. Demand best for those limited load lots of yearlings which make up less of the offering each week as the offering becomes increasingly more calves. Although still a few weeks away from the dreaded temperature swings that result in pens full of sick calves, buyers are already showing much less interest in unweaned, bawling, fleshy calves that come with extremely high health risk. Verified health programs with legitimate weaning and vaccinations programs are a must if producers wish to see upper ends of the market and this will only become more of a requirement until a hard frost comes, until then discounts are likely to grow each week. Boxed beef cutouts were steady to lower, which is typical now that summer is unofficially over and many grills get put away following Labor Day. Choice closed Friday at 259.42, down 3.93 and select at 238.59, exactly where it closed last Friday. Feedlot sales as of Friday afternoon totaled just over 70K head. The gap between the north and the south has nearly disappeared now. Live sales were reported from 141.00-144.00 and dressed sales from 228.00-232.00. The Missouri Stocker Formula consist of 3337 head with a weighted average weight of 546.77 lbs. and a price value of 201.53, 3.16 lower than last week. The steer/heifer spread is currently 22.51



\*Graph is updated the first Monday of each month.

| NATIONAL                | NATIONAL BOXED BEEF CUTOUT/BOXED BEEF CUTS |               |             |  |
|-------------------------|--|---------------|-------------|--|
| <u>DATE</u>             | <u>CHOICE</u>                              | <u>SELECT</u> | TOTAL LOADS |  |
| 08/29                   | 263.04                                     | 242.75        | 91          |  |
| 08/30                   | 259.79                                     | 239.68        | 162         |  |
| 08/31                   | 258.34                                     | 237.74        | 156         |  |
| 09/01                   | 258.07                                     | 236.59        | 109         |  |
| 09/02                   | 259.42                                     | 238.58        | 89          |  |
| 5 Day Simple<br>Average | 259.73                                     | 239.07        |             |  |



| WEEKLY LIVESTOCK SLAUGHTER 09/03/22 |               |             |              |
|-------------------------------------|---------------|-------------|--------------|
|                                     | <u>CATTLE</u> | <u>HOGS</u> | <u>SHEEP</u> |
| Week to Date:                       | 638,000       | 2,350,000   | 32,000       |
| Last Week:                          | 678,000       | 2,405,000   | 32,000       |
| Last Year:                          | 621,000       | 2,385,000   | 36,000       |

The Weekly Market Summary, as well as historical summaries, are available on our website <a href="https://agmarketnews.mo.gov/summaries">https://agmarketnews.mo.gov/summaries</a>
Market News Hotline: 1-573-522-9244

SOUTHWEST MISSOURI WEEKLY SUMMARY
(Joplin and Springfield)
Receipts: 7089 Week ago: 7018 Year ago: 7061
Compared to last week, steers and heifers early week steady to 4.00 higher, spots 10.00 higher on steers less than 525 lbs, late week steers steady to weak and heifers unevenly steady from 2.00 lower to 3.00 higher. Slaughter cows steady. Slaughter bulls steady to 2.00 lower.

| FEEDER STEERS:     | <b>FEEDER HEIFERS</b> : |
|--------------------|-------------------------|
| Medium and Large 1 | Medium and Large 1      |

| 300-400 lbs.                  | 206.00-247.50                  |              | 181.00-208.00 |
|-------------------------------|--------------------------------|--------------|---------------|
| 400-500 lbs.                  | 199.00-228.00                  |              | 176.00-199.00 |
| 500-600 lbs.                  | 193.50-218.00                  | 500-600 lbs. | 167.00-188.00 |
| 600-700 lbs.                  | 180.00-209.00                  | 700-800 lbs. | 158.00-184.50 |
| 700-800 lbs.                  | 174.00-196.00                  |              | 151.50-176.00 |
| 800-900 lbs.<br>900-1000 lbs. | 167.00-180.00<br>162.00-168.00 |              | 162.00        |

#### FEEDER HOLSTEIN STEERS Large 3

Scarce Scarce

**SLAUGHTER COWS:** Breaking SLAUGHTER COWS: Breaking and Boning (70-85% lean) 73.00 -89.00, high dressing 84.00-95.00; low dressing 65.00-79.00. Lean (85-90%) 64.00-80.00 SLAUGHTER BULLS: Yield Grade 1-2 1210-2180 lbs. 97.00-112.00-1111.00 113.00; high dressing 114.00-123.00; low dressing 84.00-101.00

BRED COWS: Medium and Large 1 2-8 yrs pkg 1156 lbs 2nd to 3rd stage 1600.00 per head. Medium and Large 1-2 2-8 yrs 930-1460 lbs 2nd to 3rd stage 900.00-1300.00, 1st stage 875.00-1010.00 per head

BRED HEIFERS: Medium and Large 1 13 hd yearlings 930 lbs 2nd to 3rd stage 1550.00 per head. Medium and Large 1-2 yearlings 771-975 lbs 2nd to 3rd stage 950.00-1225.00 per head

### SOUTH CENTRAL MISSOURI WEEKLY SUMMARY

(West Plains)

Receipts: 2383 Week ago: 3228 Year Ago: 3860 Compared to last week, steer and heifer calves under 600 lbs 4.00 to 8.00 higher, heavier weights steady to 4.00 higher. Slaughter cows 2.00 to 3.00 lower. Slaughter bulls steady.

#### **FEEDER STEERS: FEEDER HEIFERS:** Medium and Large 1 Medium and Large 1 215 00 225 00 : 300 400 lb 200 400 11

| 300-400 lbs. | 215.00-225.00 | : 300-400 lbs. | 18/.00-192.00 |
|--------------|---------------|----------------|---------------|
| 400-500 lbs. | 205.00-227.00 | 400-500 lbs.   | 177.00-195.00 |
| 500-600 lbs. | 200.00-223.00 | 500-600 lbs.   | 172.50-184.00 |
| 600-700 lbs. | 184.00-204.00 | 600-700 lbs.   | 170.00-182.50 |
| 700-800 lbs. | 176.50-180.00 | 700-750 lbs.   | 167.00        |
|              |               |                |               |
|              |               | •              |               |

#### FEEDER HOLSTEIN STEERS Large 3

Scarce

EERS SLAUGHTER COWS: Breaking and Boning (70-85% lean) 80.00-90.00, high dressing 90.00-98.00; low dressing 71.00-79.00. Lean (85-90%) 65.00-77.00

SLAUGHTER BULLS: Yield Grade 1-2 1290-2255 lbs. 100.00-114.00; high dressing 115.00-133.00; low dressing 80.00-98.00

stage 1050.00 per head

BRED COWS: Medium and Large COW & CALF PAIRS: Medium 1-2 2-8 yrs 1035-1480 lbs 2nd to and Large 1-2 2-8 yrs few 1075-3rd stage 1150.00-1450.00; over 8 1319 lbs with 150-300 lb calves years 1129-1200 lbs 2nd to 3rd 1500.00-1650.00 per pair

#### WEST CENTRAL MISSOURI WEEKLY SUMMARY

(Kingsville, Windsor, Butler)
Receipts: 4390 Week ago: 3394 Year ago: 2989
Compared to last week, feeders sold mostly steady to firm. Slaughter cows sold steady to 3.00 lower.

#### **FEEDER STEERS:** FEEDER HEIFERS: Medium and Large 1 Medium and Large 1

| 350-400 lbs. | 216.00-220.00 | 300-400 lbs. | 200.00-215.00 |
|--------------|---------------|--------------|---------------|
| 400-500 lbs. | 209.00-228.00 | 400-500 lbs. | 179.00-204.50 |
| 500-600 lbs. | 191.00-218.00 | 500-600 lbs. | 172.75-190.00 |
| 600-700 lbs. | 186.00-217.00 |              | 165.00-187.00 |
| 700-800 lbs. | 179.00-194.75 | 700-800 lbs. | 163.00-180.00 |
| Pkg 823 lbs. | 179.00        | 800-900 lbs. | 144.00-168.00 |

<u>SLAUGHTER</u> <u>BULLS:</u> Yield <u>SLAUGHTER</u> <u>COWS:</u> Break-ing and Boning (70-85% lean) 126.00; high dressing 119.00-127.00; low dressing 94.00-104.00 74.00-94.50, high dressing 85.50 -102.50. Lean (85-90%) 64.00-

BRED COWS: Medium and Large 1-2 over 8 yrs 1070-1098 lbs 2nd 10 drd stage 84.00-86.00 CWT 150-300 lb calves

1300.00-1575.00 per pair

## NORTHEAST MISSOURI WEEKLY SUMMARY (Bowling Green, Kingdom City, Palmyra)

Receipts: 3331 Week ago: 4064 Year ago: 2636 Compared to last week, early week 600-650 lb. steers sold 3.00-6.00 lower, 400-550 lb. heifers sold 4.00-8.00 lower other weights steady to firm. Late week sales steady on a limited test. Slaughter cows sold mostly steady.

| Medium and   | Large 1       | Medium a     | and Large 1   |
|--------------|---------------|--------------|---------------|
| 400-500 lbs. | 213.00-234.00 | 500-600 lbs. | 190.50-200.00 |
| 500-600 lbs. | 207.00-218.25 |              | 181.00-193.00 |
| 600-650 lbs. | 199.00-203.00 |              | 171.50-185.00 |

187.00-195.00

115.00; high dressing 116.00-129.00; low dressing 88.00-100.00

700-750 lbs.

FEEDER STEERS:

<u>SLAUGHTER BULLS:</u> Yield <u>SLAUGHTER COWS:</u> Breaking Grade 1-2 1250-1970 lbs 102.00- and Boning, (70-85% lean) 83.00-92.50; high dressing 91.00-111.00; low dressing 73.00-83.50. Lean (85 -90%) 73.50-85.00

FEEDER HEIFERS:

SLAUGHTER STEERS: Choice BRED COWS: Medium and Large and Prime 2-3 150.50-152.00. 1 2-4 yrs 1330-1400 lbs 3rd stage Choice 2-3 147.50-149.00. Select 1875.00-2000.00; 2-8 yrs 1223and Choice 2-3 144.00-147.00

1405 lbs 3rd stage 1675.00-1775.00 per pair

and Prime 2-3 152.00-154.00. 1200-1550 lbs with 150-300 lb Choice 1-3 146.50. Choice 2-3 calves 2000.00-2450.00: calves 148.00-151.50 2600.00-2700.00 per pair

### NORTH CENTRAL MISSOURI WEEKLY SUMMARY

(Macon, Unionville, Green City, New Cambria)
Receipts: 2057 Week ago: 1422 Year ago: 0
Compared to the recent sales, steers and heifers firm to higher under-

tone. Slaughter cows steady to firm.

\*Sale barns on a summer schedule and may not have a sale each week.

| FEEDER STEERS:     | FEEDER HEIFERS:    |
|--------------------|--------------------|
| Medium and Large 1 | Medium and Large 1 |

| 400-500 lbs. | 215.50-219.00 | 500-600 lbs.   | 176.50-188.50 |
|--------------|---------------|----------------|---------------|
| 500-600 lbs. | 194.00-209.00 | 600-700 lbs.   | 174.00-186.75 |
| 600-700 lbs. | 186.75-205.00 |                | 173.75-180.25 |
| Pkg 790 lbs. | 184.00        | 21 hd 833 lbs. | 166.00        |
| 850-900 lbs  | 180 00-188 50 |                |               |

<u>SLAUGHTER</u> <u>BULLS:</u> Yield <u>SLAUGHTER COWS:</u> Breaking and Grade 1-2 1275-2275 lbs Boning, (70-85% lean) 74.00-90.00; 100.00-114.00, high dressing high dressing 84.00-98.50. Lean (85-115.00-122.00) high dressing 84.00-98.50. Lean (85-90%) 64.00-84.00

**BRED COWS: Scarce** COW & CALF PAIRS: Scarce

#### SOUTHEAST MISSOURI WEEKLY SUMMARY

(Jackson and Farmington)

Receipts: 1284 Week ago: 1451 Year ago: 1358 Compared to last week, steers and heifers uneven from 5.00 lower to 10.00 higher. Slaughter cows and bulls steady to 3.00 higher.

#### FEEDER STEERS: Medium and Large 1

#### FEEDER HEIFERS: Medium and Large 1

| 300-400 lbs. | 201.00-213.00 | 300-400 lbs. | 160.00-183.00 |
|--------------|---------------|--------------|---------------|
| 400-500 lbs. | 189.00-211.00 | 400-500 lbs. | 160.00-195.00 |
| 500-600 lbs. | 186.00-194.00 | 500-600 lbs. | 156.00-177.00 |
| 600-700 lbs. | 170.00-199.00 | 600-700 lbs. | 155.00-177.00 |
| 700-800 lbs. | 159.00-176.00 | 700-800 lbs. | 141.00-172.00 |

<u>SLAUGHTER</u> <u>BULLS:</u> Yield <u>SLAUGHTER COWS:</u> Breaking Grade 1-2 1065-2420 lbs. 92.00- and Boning (75-85% lean) 70.00 105.00, high dressing 107.00- -87.00; high dressing 84.00-120.00

92.00. Lean (85-90% lean) 55.00 -66.00

BRED COWS: Medium and Large 2 2-8 yrs few 1005-1140 lbs 2nd and Large 2 2-8 yrs 1000-1200 stage 1025.00-1200.00; over 8 yrs lbs with 150-300 lb calves 1230-1350 lbs 3rd stage 935.00-1150.00 per head

1100.00-1600.00; 2-8 yrs 1000-1200 lbs with 150 lb to over 300 lb calves 1600.00-1800.00 per

#### EAST CENTRAL MISSOURI WEEKLY SUMMARY

(Cuba, Vienna)

Receipts: 1606 Week ago: 1632 Year ago: 2012 Compared to last week, steers under 500 lbs steady to 5.00 higher, over 500 lbs steady to 4.00 lower. Heifers steady to 4.00 lower. Slaughter cows steady to 1.00 lower.

#### FEEDER STEERS: Medium and Large 1

#### FEEDER HEIFERS: Medium and Large 1

|              |               | :             |               |
|--------------|---------------|---------------|---------------|
| 300-400 lbs. | 225.00-242.00 | 300-400 lbs.  | 204.00-216.00 |
| 400-500 lbs. | 205.00-237.00 |               | 200.00-212.00 |
| 500-600 lbs. | 202.50-216.00 | 500-600 lbs.  | 171.00-208.00 |
| 650-700 lbs. | 187.00-197.50 |               | 178.00-186.00 |
| Pkg 850 lbs. | 175.00        | Pkg 738 lbs.  | 166.00        |
| · ·          |               | Pkg 887 lbs.  | 134.50        |
|              |               | Lot 1017 lbs. | 114.00        |
|              |               |               |               |

dressing 90.00-98.00

 SLAUGHTER
 BULLS:
 Yield
 SLAUGHTER COWS:
 Breaking and Boning, (70-85% lean)
 82.50-90.00;

 104.00-117.00;
 high dressing dressing served.
 high dressing served.
 50-90.50;
 low ing few 77.50-80.50.
 Lean (85-90%)

BRED COWS: Medium and COW & CALF PAIRS: Scarce Large 1-2 2-8 yrs 1070-1285 lbs 2nd to 3rd stage 1110.00-1410.00 per head

### NORTHWEST MISSOURI WEEKLY SUMMARY (Tina) (W/E 08/26/22) Receipts: 2105 Two weeks ago: 1309

Compared to two weeks ago, steers 6.00 to 8.00 higher, spots 12.00 to 14.00 higher. Heifers 8.00 to 10.00 higher. Slaughter cows 4.00 to 6.00

|  | STEERS:<br>and Large 1   | <u>FEEDER HEIFERS</u> :<br>Medium and Large 1 |  |  |
|--|--|---|--|--|
| 0-500 lbs.<br>0-600 lbs.<br>0-700 lbs.<br>0-750 lbs. | 216.00-223.00<br>207.00-219.00<br>175.50-203.25<br>171.00-187.25 | 500-600 lbs.<br>600-650 lbs.                  | 184.00-191.00<br>180.00-184.00<br>171.00-179.50<br>157.50-169.50 |  |

400 500 600

<u>SLAUGHTER BULLS:</u> Yield Grade 1-2 1285-2300 lbs 98.00- Boning, (70-85% lean) 74.00-84.50; 114.00; high dressing ind 125.00; low dressing ind 90.00 high dressing 82.50-99.50. Lean (85-125.00; low dressing ind 90.00 high dressing 82.50-99.50. Lean (85-125.00; low dressing ind 90.00 high dressing 82.50-99.50. Lean (85-125.00; low dressing ind 90.00 high dressing 82.50-99.50. Lean (85-125.00; low dressing ind 90.00 high dressing 82.50-99.50. Lean (85-125.00; low dressing ind 90.00 high dressing 82.50-99.50. Lean (85-125.00; low dressing ind 90.00 high dressing 82.50-99.50. Lean (85-125.00; low dressing ind 90.00 high dressing 82.50-99.50. Lean (85-125.00; low dressing ind 90.00 high dressing ind 90.00 high dressing 82.50-99.50. Lean (85-125.00; low dressing ind 90.00 high dressing ind 90.00 high dressing 82.50-99.50. Lean (85-125.00; low dressing ind 90.00 high dressing 82.50-99.50. Lean (85-125.00; low dressing ind 90.00 high dressing 82.50-99.50. Lean (85-125.00; low dressing 82.50-99.50) high dressing 82.50-99.50 high dressing 8

2075.00. Medium and Large 1-2 2-8 yrs 1113-1520 lbs 2nd to 3rd stage 1525.00-1850.00 per head

BRED COWS: Medium and Large 1 2-8 yrs 1170-1415 lbs Large 1 2-8 yrs 1000-1380 lbs with 2nd to 3rd stage 1825.00- 150 lb to over 300 lb calves 1700.00-2050.00. Medium and Large 1-2 975-1300 lbs with baby to 300 lb calves 1525.00-1700.00 per pair

#### AFTERNOON NATIONAL SLAUGHTER **CATTLE REVIEW 09/02/22**

Thus far Friday trade was mostly inactive on light demand in all feeding regions. Not enough purchases in any region for a full market trend. The last reported market all regions was on Wednesday. In the Southern Plains live purchases traded at 141.00. In Nebraska live and dressed purchases traded at 143.00 and 228.00, respectively. In the Western Cornbelt live and dressed purchases traded from 143.00-144.00 and from 228.00-232.00, respectively.

| Negotiated Cash Sales: |            |                           |               |        |        |                |        |  |
|------------------------|------------|---------------------------|---------------|--------|--------|----------------|--------|--|
| Confirmed:             |            |                           | Week Ago:     | 2,220  |        | Year<br>Ago:   | 1,957  |  |
| Week to date:          | 70,041     |                           | Week Ago:     | 66,088 |        | Year<br>Ago:   | 60,325 |  |
| Live Basis             | Live Basis |                           | <u>Steers</u> |        |        | <u>Heifers</u> |        |  |
| Over 80% Cho           | ice        | 145.00                    |               |        | 140.00 |                |        |  |
| 65-80% Choice          |            | 140.00                    |               |        | -      |                |        |  |
| 35-65% Choice          |            | -                         |               |        | -      |                |        |  |
| 0-35% Choice           |            | -                         |               |        |        | -              |        |  |
| Total All Grades       |            | 140.00-145.00, avg 140.66 |               |        | 140.00 |                |        |  |
| Dressed Basis          |            |                           |               |        |        |                |        |  |
| Over 80% Choice        |            | 225.00                    |               |        | 225.00 |                |        |  |
| 65-80% Choice          |            | -                         |               |        | -      |                |        |  |
| 35-65% Choice          |            | -                         |               |        | -      |                |        |  |
| 0-35% Choice           |            | -                         |               |        | -      |                |        |  |
| Total All Grades       |            | 225.00                    |               |        | 225.00 |                |        |  |

#### WEEKLY COMMODITY FUTURES TRENDS

Compared to last week, :Live Cattle 0.30 to 1.50 higher, Lean Hogs Oct and Dec 0.25 to 0.63 lower, others 0.23 to 1.65 higher, Feeder Cattle 0.88 to 1.67 higher.

#### Daily Futures Closes

|  |  | Dung r atai                                    |  |  |  |
|--|--|--|--|--|--|
|  | Mon.   | Tues.  | Wed.   | Thu.   | Fri.   |
| Cattle Aug Oct Dec Feb Apr                   | 141.55<br>142.90<br>148.92<br>153.65<br>157.57 | 142.50<br>143.82<br>149.80<br>154.35<br>158.10 | 141.55<br>142.57<br>148.47<br>153.32<br>157.27 | 142.80<br>148.57<br>153.15<br>157.27           | 144.55<br>150.25<br>154.37<br>158.02           |
| Lean Hogs<br>Oct<br>Dec<br>Feb<br>Apr<br>May | 92.25<br>84.60<br>87.92<br>91.52<br>95.22      | 93.60<br>85.50<br>88.62<br>92.25<br>95.95      | 91.52<br>83.87<br>87.80<br>97.87<br>95.90      | 91.95<br>83.77<br>87.55<br>91.67<br>95.87      | 90.02<br>82.70<br>86.70<br>91.15<br>95.57      |
| Fdr Cat<br>Sep<br>Oct<br>Nov<br>Jan<br>Mar   | 179.92<br>181.07<br>182.90<br>184.00<br>185.90 | 182.17<br>183.27<br>184.70<br>185.50<br>187.50 | 182.45<br>183.47<br>184.52<br>185.12<br>186.92 | 183.15<br>184.35<br>185.70<br>186.40<br>188.27 | 183.87<br>184.95<br>186.25<br>187.07<br>189.10 |
| Milk<br>Aug<br>Sep<br>Oct                    | 20.13<br>19.89<br>20.41                        | 20.12<br>19.79<br>20.10                        | 19.63<br>19.89                                 | 19.59<br>19.52                                 | 19.75<br>19.94                                 |

#### WEEKLY COMMODITY GRAIN FUTURES TRENDS

Compared to last week, Soybeans 0.35 to 0.95 lower, Wheat 0.06 to 0.09 higher, Corn steady to 0.02 higher, KC Wheat 0.02 to 0.12 lower, Soybean Meal 10.10 to 34.00 lower.

#### Daily Grain Futures Closes

|   | Mon.  | Tues.  | Wed.   | Thu.   | Fri.   |
|---|---|--|--|--|--|
| Soybeans<br>Sep<br>Nov<br>Jan<br>Mar<br>May | 1534 3/4<br>1437 3/4<br>1443<br>1444<br>1444 1/4    | 1513<br>1432 1/2<br>1437 1/2<br>1439 1/4<br>1440 1/2 | 1507 1/2<br>1422 1/2<br>1427 3/4<br>1430<br>1431 1/2 | 1472 3/4<br>1394 3/4<br>1399 3/4<br>1402 1/2<br>1404 1/2 | 1510 1/2<br>1420 1/2<br>1425 1/4<br>1428<br>1429 1/2 |
| Wheat<br>Sep<br>Dec<br>Mar<br>May<br>Jul    | 820<br>842 3/4<br>857 1/2<br>864 3/4<br>864 1/2     | 798 1/4<br>820 1/4<br>836 1/4<br>845<br>846 3/4      | 809<br>831 1/2<br>847 3/4<br>856 3/4<br>858 1/4      | 775 1/2<br>794 1/4<br>811 1/4<br>821<br>823              | 793<br>811<br>827 1/4<br>837 1/4<br>838 1/2          |
| Corn<br>Sep<br>Dec<br>Mar<br>May<br>Jul     | 683 3/4<br>683<br>687 3/4<br>688<br>683             | 679 3/4<br>677 1/4<br>683 1/4<br>684 1/2<br>679 3/4  | 673 3/4<br>670 1/2<br>676 1/2<br>678 1/4<br>674 1/4  | 658 1/4<br>658<br>663 3/4<br>666<br>661 1/2              | 669<br>665 3/4<br>671 1/4<br>672 1/2<br>667 1/4      |
| KC Wheat<br>Sep<br>Dec<br>Mar<br>May<br>Jul | 912 1/2<br>912 1/2<br>912 1/4<br>911 1/2<br>900 1/2 | 908 3/4<br>897 3/4<br>898 1/2<br>898 1/4<br>888 1/4  | 924 1/4<br>912 1/2<br>911 1/4<br>910 3/4<br>900 3/4  | 863 1/2<br>868<br>867 1/2<br>866 1/2<br>856 1/2          | 871 1/2<br>877 3/4<br>879<br>879<br>868 3/4          |
| SB Meal<br>Sep<br>Oct<br>Dec<br>Jan<br>Mar  | 478.40<br>433.60<br>427.10<br>421.80<br>413.30      | 462.40<br>429.80<br>424.50<br>418.90<br>409.80       | 458.90<br>420.70<br>415.10<br>409.90<br>401.60       | 452.00<br>422.60<br>415.30<br>410.00<br>401.80           | 444.10<br>424.00<br>417.70<br>413.00<br>404.80       |

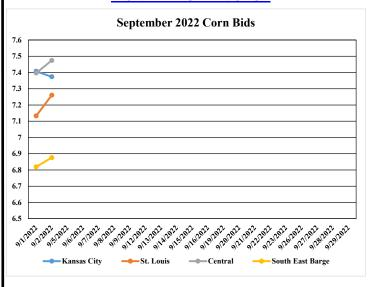
#### MISSOURI GRAIN WEEKLY TRENDS

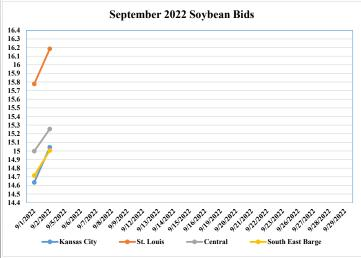
Compared to last week, Soybeans 1.09 lower to 1.29 higher, Wheat 0.12 lower to 0.21 higher, Corn steady to 0.58 lower, Sorghum steady to 0.22 higher.

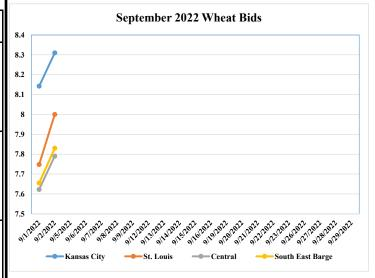
| to 0.22 higher.   |  |  |  |  |  |  |  |
|---|--|--|--|--|--|--|--|
| Area  | #1 Soybeans  | #2 Soft<br>Wheat   | #2 Corn  | #2 Grain<br>Sorghum  |  |  |  |
| Kansas City<br>Friday**<br>Monday<br>Tuesday<br>Wednesday<br>Thursday<br>Friday | 14.46-16.11<br>14.23-15.88<br>14.18-15.83<br>14.07-15.72<br>13.80-15.45<br>14.06-15.71 | 8.10<br>8.45<br>8.23<br>8.16<br>8.14<br>8.31                               | 7.39-7.44<br>7.59-7.74<br>7.55-7.70<br>7.48-7.63<br>7.33-7.48<br>7.31-7.44 | 6.99<br>7.18<br>7.12<br>7.05<br>6.93<br>7.01                               |  |  |  |
| St. Louis<br>Friday**<br>Monday<br>Tuesday<br>Wednesday<br>Thursday<br>Friday   | 17.28<br>17.05<br>17.00<br>16.89<br>15.78<br>16.19                                     | 8.00-8.10<br>8.35-8.45<br>7.91-8.16<br>8.02-8.27<br>7.69-7.81<br>7.86-8.16 | 7.57<br>7.72<br>7.68<br>7.61<br>7.13<br>7.26                               | 6.29-6.64<br>6.44-6.83<br>6.40-6.77<br>6.33-6.55<br>6.63-6.78<br>6.29-6.86 |  |  |  |
| Central<br>Friday**<br>Monday<br>Tuesday<br>Wednesday<br>Thursday<br>Friday     | 15.56-15.71<br>15.33-15.48<br>15.28-15.43<br>15.17-15.32<br>14.90-15.05<br>15.16-15.31 | 7.35-7.75<br>7.70-8.10<br>7.48-7.88<br>7.99<br>7.62<br>7.79                | 7.54-7.74<br>7.53-7.89<br>7.37-7.77<br>7.30-7.70<br>7.08-7.58<br>7.16-7.66 |  |  |  |  |
| S.E. MO<br>Friday**<br>Monday<br>Tuesday<br>Wednesday<br>Thursday<br>Friday     | 15.07-15.21<br>14.88-15.38<br>14.83-15.23<br>14.72-15.12<br>14.45-14.85<br>14.81-15.11 | 7.50-7.75<br>7.85-8.10<br>7.63-7.88<br>7.99<br>7.66<br>7.83                | 6.89-7.19<br>7.04-7.34<br>7.00-7.20<br>6.79-7.13<br>6.63-6.98<br>6.75-6.99 |  |  |  |  |

(PRICES PER BUSHEL) \*NEW CROP \*\*PREVIOUS WEEK'S PRICES \*Bids calculated using Kansas City, St. Louis, and St. Joseph bids

#### **MONTHLY GRAIN CROP**







\*Axis value ranges may be updated to reflect data points.

| WHOLESALE FEEDSTUFFS PRICES 09/02/22<br>(DOLLARS PER TON-BULK BASIS) |        |                        |                                  |                    |  |  |  |
|--|--------|------------------------|----------------------------------|--------------------|--|--|--|
| Area Soybean Hulls - Pellets   |        | Cottonseed<br>Meal 41% | Corn<br>Gluten<br>Pellets<br>21% | Wheat<br>Middlings |  |  |  |
| Kansas City  | 215.00 | n/a                    | 285.00                           | 272.50             |  |  |  |
| St. Louis  | n/a    | n/a                    | 290.00                           | 251.50             |  |  |  |

#### GRAIN CRUSHINGS AND CO-PRODUCTS PRODUCTION

Total corn consumed for alcohol and other uses was 500 million bushels in July 2022. Total corn consumption was up 1 percent from June 2022 but down 1 percent from July 2021. July 2022 usage included 91.3 percent for alcohol and 8.7 percent for other purposes. Corn consumed for beverage alcohol totaled 3.40 million bushels, down 7 percent from June 2022 and down 7 percent from July 2021. Corn for fuel alcohol, at 446 million bushels, was up less than 1 percent from June 2022 but down 1 percent from July 2021. Corn consumed in July 2022 for dry milling fuel production and wet milling fuel production was 92.8 percent and 7.2 percent, respectively.

Dry mill co-product production of distillers dried grains with solubles (DDGS) was 1.93 million tons during July 2022, up 1 percent from June 2022 but down 2 percent from July 2021. Distillers wet grains (DWG) 65 percent or more moisture was 1.28 million tons in July 2022, down less than 1 percent from June 2022 but up 14 percent from July 2021.

Wet mill corn gluten feed production was 271,334 tons during July 2022, down 6 percent from June 2022 and down 11 percent from July 2021. Wet corn gluten feed 40 to 60 percent moisture was 221,764 tons in July 2022, up 9 percent from June 2022 and up 6 percent from July

#### AGRICULTURAL PRICES

July Prices Received Index Down 0.1 Percent. The July Prices Received Index 2011 Base (Agricultural Production), at 134.7, decreased 0.1 percent from June but increased 26 percent from July 2021. At 124.2, the Crop Production Index was down 1.2 percent from last month but up 16 percent from the previous year. The Livestock Production Index, at 148.1 increased 2.2 percent from June and 38 percent from July last year. Producers received lower prices during July for broilers, soybeans, wheat, and corn but higher prices for market eggs, hay, hogs, and cattle. In addition to prices, the volume change of commodities marketed also influences the indexes. In July, there was decreased monthly movement for milk, cattle, oranges, and broilers and increased marketing of wheat, grapes, hay, and cotton.

July Prices Paid Index Up 0.5 Percent. The July Prices Paid Index for Commodities and Services, Interest, Taxes, and Farm Wage Rates (PPITW), at 135.6, is up 0.5 percent from June 2022 and 13 percent from July 2021. Higher prices in July for hay & forages, feeder cattle, other services, and herbicides more than offset lower prices for nitrogen, diesel, mixed fertilizer, and feed grains.

| Index Group                             | July 2021 | June 2022 | July 2022 |
|---|-----------|-----------|-----------|
| Prices received by farmers              | 107%      | 134.9%    | 134.7%    |
| Prices paid by farmers                  | 120.4%    | 134.9%    | 135.6%    |
| Ratio of prices received to prices paid | 89%       | 100%      | 99%       |

MISSOURI WEEKLY HAY SUMMARY 09/01/22
Despite the fact drought conditions have slowly been improving over the last three or four weeks and many areas are seeing green growing pastures. Over all, state wide pasture conditions actually declined pretty significantly over the last week. As of the latest report, 36 percent of pastures are rated very poor to poor, 32 percent fair and 32 percent good to excellent. Although fall having accounts for a very small portion of the states' annual hay harvest, many farmers are hoping for significant fall growth in order to add some bales to the short inventory. However, if these hopes will turn in to reality is still a big question in many areas at the current time. Hay supplies are light to moderate. Hay movement is moderate, demand is moderate to good and prices are steady to firm. Missouri Department of Agriculture has a hay directory visit http://mda.mo.gov/abd/haydirectory/ . For listings of hay: http:// mda.mo.gov/abd/haydirectory/ For listings agebb.missouri.edu/haylst/

Alfalfa - Supreme 250.00-300.00, small square 10.00-15.00 per bale

Alfalfa - Premium 180.00-250.00

Alfalfa - Good 150.00-180.00, small square 5.00-9.00 per bale

Alfalfa - Fair 125.00-150.00

Alfalfa/grass mix - Good/Premium small square 5.00-9.00 per bale

Mixed grass - Good/Premium 125.00-175.00

Mixed grass - Fair/Good 100.00-150.00, small square 5.00-8.00 per bale Mixed grass - Fair 50.00-85.00 per large round bale

Wheat straw - 4.00-7.00 per small square bale

Please Note: The above volumes (tonnage, acres, and bales) listed on this USDA LPGMN report are for confirmed trades only, it does not include estimated volume (tonnage) for bids or offers to the trade.

The current hay directory can be found at: https://apps.mda.mo.gov/HayDirectory.

List your hay for sale at:

https://agmarketnews.mo.gov/hay-directory/hay-listing-online-form#no-

## MISSOURI WEEKLY SHEEP/GOAT AUCTION SUMMARY Receipts: 1140 Week Ago: 1820 Last Year: 1265

All prices CWT unless otherwise noted.

SHEEP: Feeder Lambs: Hair Small and Medium 1-2 30-40 lbs 300.00-365.00; 40-50 lbs 255.00-337.50. Slaughter lambs wooled and 300.00-365.00; 40-50 lbs 255.00-337.50. Slaughter lambs wooled and shorn Choice and Prime 1-3 pkg 82 lbs 170.00. Choice 1-3 70-80 lbs 150.00. Good 1-2 135-140 lbs 100.00. hair Choice and Prime 1-3 45-60 lbs 272.50-320.00; 60-70 lbs 245.00-295.00; 70-80 lbs 220.00-240.00. Choice 1-3 60-70 lbs 200.00-250.00; 70-90 lbs 145.00-220.00. Good 1-2 60-70 lbs 152.50-165.00; pkg 77 lbs 115.00; 90-100 lbs 100.00-132.50. Slaughter ewes Good 2-3 80-110 lbs 125.00-175.00. Utility and Good 1-3 75-140 lbs 100.00-140.00. Cull and Utility 1-2 few 90-100 lbs 82.50-100.00; pkg 105 lbs 60.00. Replacement ewes hair Small and Medium 1-2 yearlings 25-45 lbs open 345.00-400.00; 60-75 lbs open 210.00-290.00; 2-4 yrs 85-120 lbs 185.00-205.00.

GOATS: Feeder kids Selection 1 30-40 lbs 350.00-435.00, replacements 405.00-510.00; 40-50 lbs 320.00-380.00. Selection 2 20-30 lbs 250.00-255.00; 30-40 lbs 215.00-295.00; 40-50 lbs 265.00-305.00. Selection 3 40-45 lbs 125.00-170.00, pygmies 150.00-170.00. Wether kids Selection 1 lot 42 lbs 355.00. Slaughter kids Selection 1 50-60 lbs 300.00-345.00. Selection 2 55-65 lbs 250.00-275.00. Selection 3 40-65 lbs 155.00-165.00. Slaughter nannies/does Selection 1-2 55-65 lbs 175.00-205.00; 60-75 lbs pygmies 170.00-187.50; 80-90 lbs 140.00-175.00; 90-125 lbs 110.00-165.00. Slaughter bucks/billies Selection 1-2 pkg 62 lbs 250.00; 40-85 lbs pygmies 130.00-200.00; 90-180 lbs 160.00-225.00. Wethers Selection 1-2 70-145 lbs 250.00-330.00. Wether kids Selection 2 75-85 lbs 265.00-272.50. Replacement nannies/does Selection 1-2 yearlings 65-75 lbs open 320.00-380.00; 1-2 yrs pkg 58 lbs exposed 205.00; 2-4 yrs 100-135 lbs exposed 165.00-365.00.

Explanatory Notes: Stage - Represents estimated lambing/kidding period (Open, Exposed, Bred, Fall = Sep-Nov, Win = Dec-Feb, Spr = Mar-May, Sum=Jun-Aug

NATIONAL DIRECT DELIVERED FEEDER PIG REPORT 09/02/22 Receipts: 102,482 Week ago: 57,922 Year Ago: 134,236 Early weaned pigs 1.00 per head lower. All feeder pigs 2.00 per head

Early weaned pigs 10-12 lbs. basis: Formula 41,182 head 35.50-55.34, weighted average 43.67. Cash 52,816 head 20.00-46.50, weighted aver-

Feeder pigs 40 pounds basis: Cash 8,484 head 49.00-70.00, weighted average 61.89

#### **NATIONAL DAILY DIRECT PRIOR DAY** HOG REPORTS FOR 09/02/22

BARROWS AND GILTS (Carcass Basis): 4,994 head Base Carcass Price, 94.00-125.00, weighted average 99.67

SOWS (Live Basis): 6,965 head 300-500 lbs. 36.00-87.00 Over 500 lbs. 57.57-88.003

### MISSOURI WEEKLY DIRECT SLAUGHTER CATTLE REPORT 09/02/22

Weekly Receipts: 360 Week ago: 320 Year ago: 360 Trading as of Friday morning: light to moderate with flat dressed sales mostly 4.00 lower and grid dressed sales inactive.

LIVE STEERS & HEIFERS: No sales reported

**DRESSED STEERS & HEIFERS:** 

5 loads flat Tue 229.00

GRADE AND WEIGHT (Grid): no sales reported

Click here for the current National Crop Progress

Click here for the current Missouri Crop Progress