Weekly Market Summary

Published by: Missouri Department of Agriculture Ag Business Development Division Market News Program



Chris Chinn, Director Jill Wood, Division Director Tony Hancock, Editor <u>agmarketnews.mo.gov</u> http://www.ams.usda.gov/marketnews.htm

Michael L. Parson, Governor

Volume XLII, Number 40 ♦ P.O. Box 630, Jefferson City, MO 65102 ♦ (573) 751-4211 ♦ Monday, October 10, 2022

MISSOURI WEEKLY FEEDER CATTLE WEIGHTEDAVERAGE REPORT

Receipts: 23,951 Week ago: 24,574 Year ago: 19,262 Steers and Heifers Medium and Large 1—Weighted average weights and prices

STEERS: Medium and Large 1

HEIFERS: Medium and Large 1

		:	
286 lbs. 210.84 477 lbs. 202.10	674 lbs. 188.82 869 lbs. 178.40	275 lbs. 157.44 474 lbs. 169.90	671 lbs. 175.59 886 lbs. 154.93
324 lbs. 210.76 519 lbs. 193.00		328 lbs. 177.70 523 lbs. 170.74	
524 IOS. 210.70 519 IOS. 195.00	/24 108. 160.24 921 108. 1/0.91	328 IDS. 177.70 323 IDS. 170.74	/22 108. 1/2.19 91/108. 142.34
376 lbs. 215.26 574 lbs. 192.76	770 lbs. 176.33 965 lbs. 163.89	371 lbs. 172.53 569 lbs. 176.68	775 lbs. 161.77
427 11- 202 21 (20 11- 19((7		:	
427 lbs. 203.81 620 lbs. 186.67	821 IDS. 1/8./2	428 lbs. 174.06 623 lbs. 177.80	829 IDS. 157.28

Missouri Steer (Heifer) Stocker Formula for 10/10/2022

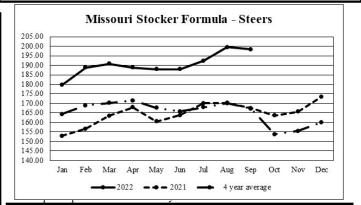
Monday's Missouri Stocker Formula consists of **3770** (5058) head with a weighted average weight of **539.76** (543.85) lbs. and a price value of **186.22** (167.68), 6.18 lower (1.50 higher) than last Monday.

This a rolling seven day calculated weighted value which combines all Feeder Steers reported by MDA/USDA Market News Service weighing from 400-649 lbs. in the Medium and Large 1 and Medium and Large 1-2 frame and muscle classifications, including all comment cattle except Brahman X. Heifer values are in parentheses.

Missouri Weekly Cattle Auction Summary 10/10/2022

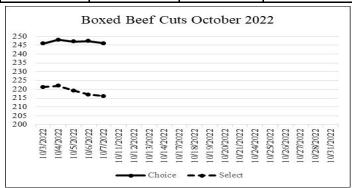
Compared to last week, markets continue to be very mixed. Overall steer under 650 lbs. sold mostly 5.00 lower, weights over 650 lbs. sold mostly steady. Feeder heifers under 550 lbs. sold steady to 2.00 lower, weights over 550 lbs. sold steady to 4.00 higher. The supply of feeders was moderate with many more unweaned, unvaccinated calves offered than buyers would prefer to see. Demand was mixed and mostly dependent upon heath programs or lack there off. Although the percentage of steers and heifers was fairly normal, there was an unusually large number of six weight heifers this week. Several load lots of six weight heifers sold at different barns this week at prices which made many observers who might not have been paying a lot of attention take a second look to see if they were really heifers. Although many of these heifers were confirmed as being bought to be fed out, it is quite likely several showed up at barns earlier than planned due to dry conditions, resulting in lack of grass and hay supplies. Under normal conditions it is likely many of these same heifers would have been grown out and brought to market at a later date as replacements. Kingsville Livestock Market had one of the several impressive prices around the state this week with 82 head load of 618 lb. heifers which sold at 190.00. Once again this week this week the largest draft in the state was at Ozarks Regional Stockyards with 230 head of 921 lb. steers selling in one hammer drop at 168.50. This near identical sale to the one last week was 5.50 lower. Although grain harvest is in full swing around the state, it seemed there was much more talk about hay supplies than corn yields around the barns. Boxed beef cutouts were lower this week. Choice closed at 246.02, down 2.32 and select at 216.13, down 4.00 compared to last Friday. Livestock slaughter continues to be running at an impressive pace and feed yards are said to be very current. Negotiated sales gained a bit of ground this week, as of the Friday afternoon report volume was a bit shy of 95K head. Live sales were reported 144.00-148.00 and dressed sales mostly at 230.00. The Missouri Stocker Formula consist of 3770 head with a weighted average weight of 539.76 and a price value of 186.22, 6.18 lower than last week. The steer/heifer spread was 18.54.

The Weekly Market Summary, as well as historical summaries, are available on our website <u>https://agmarketnews.mo.gov/summaries</u> Market News Hotline: 1-573-522-9244



NATIONAL BOXED BEEF CUTOUT/BOXED BEEF CUTS

DATE	<u>CHOICE</u>	<u>SELECT</u>	TOTAL LOADS
10/3	245.94	221.31	116
10/4	248.04	221.91	99
10/5	247.06	219.22	169
10/6	247.36	216.99	208
10/7	246.07	216.13	133
5 Day Simple Average			



*Axis value ranges may be updated to reflect data points.

WEEKLY LIVESTOCK SLAUGHTER 10/08/22					
	<u>CATTLE</u> <u>HOGS</u> <u>SHEE</u>				
Week to Date:	664,000	2,558,000	33,000		
Last Week:	664,000	2,487,000	33,000		
Last Year:	657,000	2,599,000	40,000		

SOUTHWEST MISSOURI WEEKLY SUMMARY (Joplin and Springfield) Receipts: 8000 Week ago: 8861 Year ago: 7126 Compared to last week, early week steers steady to 4.00 higher and heif- ers 2.00 to 6.00 higher; late week steers under 700 lbs steady to 4.00 lower, over 700 lbs steady to firm and heifers under 600 lbs 2.00 to 4.00 lower, over 600 lbs not well tested. Slaughter cows 3.00 to 5.00 lower. Slaughter bulls steady to 4.00 lower.	WEST CENTRAL MISSOURI WEEKLY SUMMARY (Kingsville, Windsor, Butler) Receipts: 5396 Week ago: 6149 Year ago: 3969 Compared to last week, steer and heifer calves weak to 5.00 lower and yearlings mostly steady. Slaughter cows weak to 6.00 lower. EEDER STEERS: FEEDER STEERS: FEEDER HEIFERS: Medium and Large 1 Medium and Large 1
FEEDER STEERS: Medium and Large 1 FEEDER HEIFERS: Medium and Large 1 300-400 lbs. 200.00-215.00 300-350 lbs. 160.00-188.00 400-500 lbs. 179.00-209.00 400-500 lbs. 154.00-177.00 500-600 lbs. 173.00-194.00 500-600 lbs. 151.50-173.00	300-400 lbs. 199.00-224.00 300-400 lbs. 163.00-192.50 400-500 lbs. 190.00-222.00 400-500 lbs. 163.00-192.50 500-600 lbs. 185.50-205.00 500-600 lbs. 164.00-184.00 600-700 lbs. 176.50-197.85 600-700 lbs. 160.00-190.00 700-800 lbs. 173.50-189.50 700-800 lbs. 154.00-178.00 800-900 lbs. 176.00-182.75 154.00-178.00
600-700 lbs. 161.00-188.50 600-700 lbs. 146.00-172.00 700-800 lbs. 161.00-187.00 700-750 lbs. 165.00-166.00 800-900 lbs. 152.00-178.00 800-900 lbs. 158.00-160.00 900-1000 lbs. 163.00-174.40 900-950 lbs. 148.00-149.00 FEEDER HOLSTEIN STEERS SLAUGHTER COWS: Breaking	SLAUGHTERBULLS:YieldSLAUGHTERCOWS:BreakingGrade1-21170-2170Ibs94.00-and Boning(70-85% lean)60.00-107.50;highdressing110.50-79.50, highdressing70.00-88.00.118.00;lowdressing83.50-97.00Lean(85-90%)50.00-68.50
Large 3 and Boning (70-85% lean) 57.50 Scarce Scarce -81.00, high dressing 71.00- 93.00; low dressing 53.00-67.00. Lean (85-90%) 55.00-69.50 SLAUGHTER BULLS: Yield Grade 1-2 1225-2230 lbs. 91.00- 110.50; high dressing 104.00-	BRED COWS: Medium and Large 1 2-4 yrs 1063-1238 lbs 2nd to 3rd stage 1300.00-1650.00, 1st stage to 3rd stage 125.00 per headCOW & CALF PAIRS: Medium and Large 1 5-8 yrs 1100-1285 to 3rd stage 1725.00 per head 1st stage with 150-300 lb calves 175.00; 5-8 yrs 11 hd 1221 lbs 2nd 1775.00-1850.00, 7 pair rebred 1st stage with 150-300 lb calves 2100.00 per pairNORTHEAST MISSOURI WEEKLY SUMMARY
BRED COWS: Medium and Large COW & CALF PAIRS: Medium 1 few 2-8 yrs 1025-1315 lbs 1st and Large 1-2 2-8 yrs 985-1625 stage 1250.00-1275.00. Medium lbs with baby to over 300 lb and Large 1-2 2-8 yrs 965-1500 lb calves 1150.00-1650.00; over 8 2nd to 3rd stage 925.00-1275.00; yrs 1440-1625 lbs with 150-300 over 8 yrs 1120-1180 lbs 2nd to lb calves 1500.00-1525.00 per	(Bowling Green, Kingdom City, Palmyra) Receipts: 4329 Week ago: 4508 Year ago: 3851 Compared to last week, steers 450-700 lbs steady to 3.00 higher, several pots 800-850 lbs 2.00 to 5.00 higher, over 850 lbs firm undertone. Heif- ers 400-500 lbs lower undertone on a light test, 500-600 lb heifers une- venly steady and 600-650 lbs firm to higher undertone. Slaughter cows steady to 5.00 lower.
3rd stage 860.00-900.00 per head head <u>BRED HEIFERS</u> : Medium and Large 1-2 yearlings 760-832 lbs 1st stage 800.00-935.00 per head	FEEDER STEERS: Medium and Large 1 FEEDER HEIFERS: Medium and Large 1 400-500 lbs. 210.00-224.00 400-500 lbs. 175.00-182.00 500-600 lbs. 205.00-224.50 500-550 lbs. 175.00-182.00 600-700 lbs. 190.00-214.00 600-700 lbs. 175.00-182.75 700-800 lbs. 187.50-191.00 800-900 lbs. 176.75-182.75 900-930 lbs. 171.25-171.85 171.25-171.85
SOUTH CENTRAL MISSOURI WEEKLY SUMMARY (West Plains, Phillipsburg) Receipts: 4809 Week ago: 3524 Year Ago: 3044 Compared to last week, steer and heifer calves steady to 4.00 lower. Yearling steers 5.00 lower. Slaughter cows and bulls 3.00 to 5.00 low- er.	SLAUGHTER BULLS: Yield SLAUGHTER COWS: Breaking Grade 1-2 1275-2580 lbs 103.00- and Boning, (70-85% lean) 71.00- 114.00; low dressing 89.00-101.00 85.50; high dressing 83.50-91.50; low dressing 62.00-74.00. Lean (85-90%) 70.00-79.00
FEEDER STEERS: Medium and Large 1FEEDER HEIFERS: Medium and Large 1200,400 ll200,00,222,00 il 250,400 ll200,400 ll177,00,105,00	SLAUGHTER STEERS: Choice BRED COWS: Medium and Large and Prime 2-3 pkg 151.00. Choice 1 2-8 yrs 1164-1348 lbs 2nd to 3rd 2-3 145.50-148.00. Select and stage 1675.00-1950.00. Medium Choice 1-3 138.00-143.50 and Large 1-2 2-8 yrs 1055-1488 lbs 2nd to 3rd stage 1250.00- 1525.00, 1st stage 900.00-1100.00 1525.00, 1st stage 900.00-1100.00
300-400 lbs. 200.00-222.00 350-400 lbs. 177.00-185.00 400-500 lbs. 194.00-218.00 400-500 lbs. 171.00-180.50 550-600 lbs. 185.00-215.00 500-600 lbs. 163.00-171.00 600-700 lbs. 184.00-193.50 600-700 lbs. 157.00-166.00 12 hd 810 lbs. 165.00 700-800 lbs. 150.50-159.00 230 hd 918 lbs. 168.50 168.50 150.50-159.00	SLAUGHTER HEIFERS:Choice2-3144.00-148.50.SelectChoice 1-3142.00Choice 1-3142.00
FEEDER HOLSTEIN STEERS Large 3 SLAUGHTER COWS: Breaking and Boning (70-85% lean) 62.50- 78.00, high dressing 73.50-87.00; low dressing 58.00-70.00. Lean Pkg 659 lbs. Pkg 447 lbs. 110.00 Pkg 659 lbs. 120.00 SLAUGHTER BULLS: Yield Grade 1-2 Grade 1-2 1160-2325 lbs. 87.00- 104.00	NORTH CENTRAL MISSOURI WEEKLY SUMMARY (Macon, Unionville, Green City, New Cambria) Receipts: 4089 Week ago: 1350 Year ago: 2487 Compared to the recent sales, steers and heifers uneven from 5.00 lower to 4.00 higher. Slaughter cows steady to 6.00 lower. *Some sale barns on a bi-weekly schedule and may not have a sale each week. <u>FEEDER STEERS:</u> Medium and Large 1 450-500 lbs. 203.00-209.00 450-500 lbs. 203.00-209.00 450-500 lbs. 176.00-200.00
108.00; high dressing 104.00- 125.00; low dressing 70.00-90.00 BRED COWS: Medium and Large COW & CALF PAIRS: and Large 1-2 2-8 yrs 1010-1245 3rd stage 885.00-1200.00, 1st lbs with 150-300 lb calves stage 750.00-1000.00 per head. 1350.00-1450.00 per pair. Medium	500-600 lbs. 190.00-210.00 500-600 lbs. 174.50-192.25 600-700 lbs. 178.00-200.00 600-700 lbs. 175.25-186.25 700-800 lbs. 173.00-186.50 700-800 lbs. 168.50-185.00 800-900 lbs. 165.50-184.75 168.50-185.00 62 hd 934 lbs. 178.00 SLAUGHTER BULLS: Yield SLAUGHTER COWS: Breaking and Coole 12, 1420 2005 lbs.
Medium and Large 2 2-8 yrs 750- um and Large 2 3 pair 2-8 yrs 1142 lbs 1st to 3rd stage 650.00- 1050-1100 lbs with 150-300 lb 1000.00 per head calves 1250.00 per pair	Grade 1-2 1430-2095 lbs 85.00- Boning, (70-85% lean) 69.00-85.00; 109.50 low dressing 60.00-76.00. Lean (85-90%) 60.00-76.50
BRED HEIFERS: Medium and Large 1-2 yearlings 772-907 lbs 1st to 3rd stage 800.00-1000.00 per head	BRED COWS: Scarce COW & CALF PAIRS: Scarce

SOUTHEAST MISSOURI WEEKLY SUMMARY

(Jackson and Farmington)

Receipts: 2182 Week ago: 1630 Year ago: 1640 Compared to last week, steers and heifers uneven from 10.00 lower to 2.00 higher. Slaughter cows 3.00 to 5.00 lower and slaughter bulls 1.00 to 2.00 lower.

	STEERS: and Large 1		<u>HEIFERS</u> : nd Large 1		
300-400 lbs. 400-500 lbs. 500-600 lbs. 600-700 lbs. 700-800 lbs. 800-900 lbs.	173.00-209.00 170.00-197.00 160.00-192.00 148.00-181.00 148.00-173.00 150.00-155.00	400-500 lbs. 500-600 lbs. 600-700 lbs.	145.00-165.00 142.50-174.00 139.00-166.00 145.00-164.00 135.00-158.00 129.00-143.00		
	BULLS: Yield)-2400 lbs. 84.00- dressing 104.00-	and Boning (75- -80.00; high	<u>COWS:</u> Breaking 85% lean) 62.50 dressing 76.00- 90% lean) 46.00		
	Aedium and Large 205 lbs 2nd to 3rd 0.00 per head	and Large 2 cou	PAIRS: Medium uple 2-8 yrs 1000 to 150 lb calves per head		
EAST CENTRAL MISSOURI WEEKLY SUMMARY (Cuba, Vienna)					
Receipts:	1657 Week ago	: 2417 Year ag	jo: 2247		

Compared to last week, steers under 650 lbs steady to 8.00 higher, over 650 lbs steady to 3.00 lower. Heifers steady to 3.00 lower. Slaughter cows 4.00 to 6.00 lower.

<u>FEEDER STEERS:</u>		FEEDER HEIFERS:		
Medium and Large 1		Medium and Large 1		
300-400 lbs. 400-500 lbs. 500-600 lbs. 600-700 lbs. 700-750 lbs.	213.00-225.00 193.00-218.00 187.50-202.50 173.50-195.00 163.50-167.00	400-500 lbs. 500-600 lbs. 600-700 lbs.	178.50-191.00 164.00-188.00 157.50-168.50 136.00-155.50	

800-850 lbs.

 SLAUGHTER
 BULLS:
 Yield
 SLAUGHTER COWS:
 Breaking and

 Grade 1-2
 1305-2600 lbs 90.00 Boning, (70-85% lean)
 70.00-78.00;

 109.00;
 low
 dressing
 74.00

 95.00
 grade 77.50-81.50; low dressing
 67.00-70.00.
 Lean
63.00-70.00

BRED COWS: Medium and COW & CALF PAIRS: Scarce Large 1-2 2-8 yrs 1030-1428 lbs 2nd to 3rd stage 1060.00-1410.00 per head

155.00-162.00

NORTHWEST MISSOURI WEEKLY SUMMARY (Tina) (w/e 9-30-22) Receipts: 1941 Two weeks ago: 1660

Compared to two weeks ago, steers 4.00 to 6.00 lower, but a comparable package of 5 weights 8.00 higher. Heifers 6.00 to 8.00 lower. Slaughter cows steady to 2.00 lower.

FEEDER STEERS:		<u>FEEDER</u>	<u>HEIFERS</u> :
Medium and Large 1		Medium a	nd Large 1
400-500 lbs. 500-600 lbs. 600-700 lbs. 57 hd 814 lbs	201.00-224.00 185.00-223.00 171.00-195.00 178.60	500-600 lbs.	$\begin{array}{c} 180.00-192.00\\ 170.00-183.00\\ 153.50-181.00\\ 159.25-167.60\\ 153.50-155.25\end{array}$

90%) 59.00-69.00

calves 147500-1900.00 per pair

<u>SLAUGHTER BULLS:</u> Yield <u>SLAUGHTER COWS</u>: Breaking and Boning, (70-85% lean) 71.00-85.75; high dressing 80.00-94.50. Lean (85-

BRED COWS: Medium and Large 1-2 2-8 yrs 941-1550 lbs 2nd to 3rd stage 1510.00-1675.00. Medium and Large 2 2 8 close 147500-1900.00 per pair -8 yrs 1020-1416 lbs 2nd to 3rd stage 1075.00-1275.00 per head

AFTERNOON NATIONAL SLAUGHTER CATTLE REVIEW 10/07/22

Thus far for Friday negotiated cash trading has been limited on light demand in all major feeding regions. Not enough purchases in any region for a market trend. The last reported market trend in any region was on Thursday. In the Southern Plains live purchases traded at 144.00. In Nebraska live and dressed purchases traded from 146.00-148.00 and at 230.00, respectively. In the Western Cornbelt, live and dressed purchases traded from 146.00-148.00 and at 230.00, respectively.

Negotiated Cash Sales:

Confirmed: 5,927 Week Ago: 4,755 Year Ago: 2,9 Week to date: 94,564 Week Ago: 97,384 Year Ago: 84, Live Basis Steers Heifers Over 80% Choice 146.00-149.00, avg 147.89 147.00 65-80% Choice - 143.00		
Live Basis Steers Heifers Over 80% Choice 146.00-149.00, avg 147.89 147.00	62	
Over 80% Choice 146.00-149.00, avg 147.89 147.00	303	
, s		
65-80% Choice - 143.00		
35-65% Choice		
0-35% Choice		
Total All Grades 146.00-149.00, avg 147.89 143.00-147.00, avg 14	46.31	
Dressed Basis		
Over 80% Choice 230.00-232.00, avg 230.35 -	-	
65-80% Choice		
35-65% Choice		
0-35% Choice		
Total All Grades 230.00-232.00, avg 230.35 -		

WEEKLY COMMODITY FUTURES TRENDS

Compared to last week, Soybeans 1.00 to 2.05 higher, Wheat 0.10 to 3.73 higher, Feeder Cattle 0.23 to 1.00 higher.

Daily Futures Closes					
	Mon.	Tues.	Wed.	Thu.	Fri.
Cattle Oct Dec Feb Apr Jun	144.32 148.02 151.55 155.30 151.90	144.20 147.50 151.25 155.30 151.95	144.67 147.92 151.75 155.97 152.60	145.32 147.87 151.62 155.80 152.55	145.32 148.05 151.75 155.77 152.55
Lean Hogs Oct Dec Feb Apr May	88.77 77.72 80.10 85.67 90.60	87.00 74.42 77.27 83.30 88.95	90.80 76.50 78.87 84.52 88.95	92.37 77.77 80.30 85.62 90.40	92.95 77.15 79.95 85.40 90.50
Fdr Cat Oct Nov Jan Mar Apr	175.52 176.05 177.02 179.15 183.15	174.65 175.20 176.07 178.30 182.42	176.55 177.32 178.07 179.95 183.90	175.72 176.42 177.85 179.90 183.82	174.72 175.62 176.60 178.30 182.37
Milk Oct Nov Dec	22.20 21.38 20.97	19.83 22.26 21.80	21.84 21.29 20.79	22.11 21.94 21.34	22.11 21.85 21.23

WEEKLY COMMODITY GRAIN FUTURES TRENDS

Compared to last week, Soybeans 0.03 to 0.09 higher, Wheat 0.10 to 0.41 lower, Corn 0.06 to 0.10 higher, KC Wheat 0.03 to 0.23 lower, Soybean Meal Oct 1.70 higher, others 2.30 to 3.20 lower.

	Mon.	Tues.	Wed.	Thu.	Fri.
Soybeans Nov Jan Mar May Jul	1374 1384 1391 3/4 1399 1/2 1402	1383 1/2 1393 1/2 1401 1/2 1410 1/2 1414 3/4	1369 3/4 1380 1/2 1389 1397 1/2 1402	1358 1370 1/2 1381 1389 3/4 1394 3/4	1367 1379 1/4 1389 1397 1/4 1402 1/4
Wheat Dec Mar May Jul Sep	912 925 931 1/4 911 904 1/2	903 915 1/2 921 3/4 904 1/2 899 3/4	902 915 1/4 922 1/4 909 1/4 906	879 892 3/4 900 1/2 891 1/4 890	880 1/4 895 903 1/4 896 1/2 895 1/4
Corn Dec Mar May Jul Sep	680 6/4 687 1/2 688 681 3/4 629 1/4	683 690 691 684 3/4 632 1/4	684 691 1/4 692 1/4 686 1/4 634 1/2	675 1/2 683 1/4 684 3/4 680 633	683 1/4 691 692 1/2 687 639 1/4
KC Wheat Dec Mar May Jul Sep	988 3/4 985 1/2 982 959 3/4 947 3/4	988 3/4 984 3/4 980 3/4 959 3/4 949 3/4	990 1/4 986 3/4 984 965 1/2 956	965 962 1/2 960 944 1/4 936	968 3/4 966 1/4 964 3/4 950 3/4 946 1/4
SB Meal Oct Dec Jan Mar May	405.60 405.30 402.50 398.30 395.80	403.00 401.50 399.10 395.80 395.20	402.50 398.50 395.70 391.60 390.80	397.40 393.40 392.50 389.80 389.30	404.90 400.70 398.10 394.10 392.60

Daily Grain Futures Closes

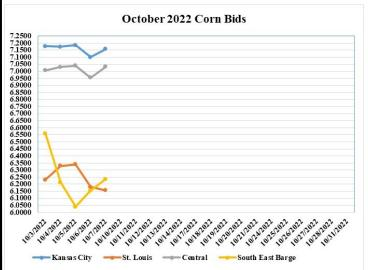
MISSOURI GRAIN WEEKLY TRENDS

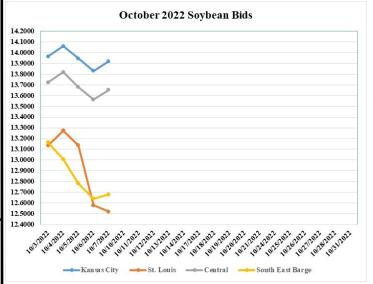
Compared to last week, Soybeans 0.73 lower to 0.12 higher, Wheat 0.42 to 0.51 lower, Corn 0.38 lower to 0.02 higher, Sorghum 0.25 to 0.40 lower.

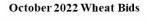
Area	#1 Soybeans	#2 Soft Wheat	#2 Corn	#2 Grain Sorghum
<u>Kansas City</u> Friday** Monday Tuesday Wednesday Thursday Friday	13.55-14.50 13.74-14.24 13.84-14.34 13.70-14.20 13.58-14.08 13.67-14.17	9.62 9.52 9.43 9.42 9.09 9.10	7.12-7.18 7.15-7.21 7.17-7.18 7.18-7.19 7.10-7.11 7.13-7.18	7.13 7.16 7.18 6.84 6.76 6.83
<u>St. Louis</u> Friday** Monday Tuesday Wednesday Thursday Friday	13.09-13.40 13.09-13.18 13.22-13.34 13.08-13.20 12.58 12.37-12.67	7.72-9.07 7.62-8.97 7.53-8.88 7.52-8.87 7.29-8.64 7.30-8.60	6.28-6.46 6.21-6.26 6.23-6.43 6.24-6.44 6.01-6.36 6.08-6.23	6.38-6.53 6.11 6.13 6.14 6.06 6.13
<u>Central</u> Friday** Monday Tuesday Wednesday Thursday Friday	13.57-13.65 13.69-13.74 13.79-13.84 13.65-13.70 13.53-13.58 13.62-13.67	9.02 8.92 8.83 8.82 8.59 8.60	6.88-6.98 7.01 7.03 7.04 6.96 7.03	
S.E. MO Friday** Monday Tuesday Wednesday Thursday Friday	13.02-13.10 13.14-13.19 12.58-13.19 12.54-13.00 12.42-12.78 12.51-12.77	9.22 9.12 9.03 9.02 8.79 8.80	6.03-6.58 6.51-6.61 5.68-6.63 5.34-6.44 6.01-6.36 6.08-6.43	

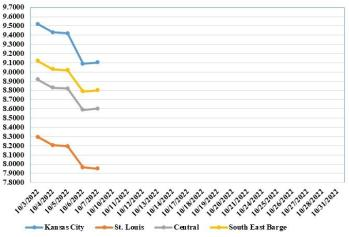
(PRICES PER BUSHEL) *NEW CROP **PREVIOUS WEEK'S PRICES *Bids calculated using Kansas City, St. Louis, and St. Joseph bids

MONTHLY GRAIN CROP









*Axis value ranges may be updated to reflect data points.

WHOLESALE FEEDSTUFFS PRICES 10/07/22 (DOLLARS PER TON-BULK BASIS)						
Area	<u>Sovbean</u> Hulls - Pellets	<u>Soybean</u> <u>Meal</u> 46.5-48%	<u>Corn</u> <u>Gluten</u> <u>Pellets</u> 21%	<u>Wheat</u> <u>Middlings</u>		
Kansas City St. Louis	288.33 n/a	413.20 n/a	319.33 300.00	285.00 257.50		

GRAIN CRUSHINGS AND CO-PRODUCTS PRODUCTION 10/03/2022

Total corn consumed for alcohol and other uses was 484 million bushels in August 2022. Total corn consumption was down 3 percent from July 2022 but up 3 percent from August 2021. August 2022 usage included 91.5 percent for alcohol and 8.5 percent for other purposes. Corn consumed for beverage alcohol totaled 4.01 million bushels, up 18 percent from July 2022 and up 69 percent from August 2021. Corn for fuel alcohol, at 432 million bushels, was down 3 percent from July 2022 but up 4 percent from August 2021. Corn consumed in August 2022 for dry milling fuel production and wet milling fuel production was 93.5 percent and 6.5 percent, respectively. Dry mill co-product production of distillers dried grains with solu-

bles (DDGS) was 1.87 million tons during August 2022, down 3 percent from July 2022 but up 2 percent from August 2021. Distillers wet grains (DWG) 65 percent or more moisture was 1.32 million tons in August 2022, up 3 percent from July 2022 and up 13 percent from August 2021. Wet mill corn gluten feed production was 248,856 tons during Au-gust 2022, down 8 percent from July 2022 and down 9 percent from August 2021. Wet corn gluten feed 40 to 60 percent moisture was 189,203 tons in August 2022, down 15 percent from July 2022 and down 8 percent from August 2021.

BROILER HATCHERY 10/05/2022

Broiler-Type Eggs Set in the United States Up 4 Percent

Hatcheries in the United States weekly program set 239 million eggs in incubators during the week ending October 1, 2022, up 4 percent from a year ago. Average hatchability for chicks hatched during the week in the United States was 80.3 percent. Average hatchability is calculated by dividing chicks hatched during the week by eggs set three-weeks earlier.

Broiler-Type Chicks Placed in the United States Up 6 Percent Broiler growers in the United States weekly program placed 189 million chicks for meat production during the week ending October 1, 2022, up 6 percent from a year ago. Cumulative placements from the week ending January 8, 2022 through October 1, 2022 for the United States were 7.36 billion. Cumulative placements were up 1 percent from the same period a year earlier.

MISSOURI WEEKLY HAY SUMMARY 10/06/22 Hay interest remains very high as conditions around the state continue to decline. Many cattlemen and women are being forced to make tough decisions and culling of cattle continues for some it was not the first unplanned trip to the auction this year. Hay is by no means abundant, but it also isn't so scarce it can't be found either. One actually doesn't have to spend an extreme amount of time on the computer or phone to find hay, the problem that potential customers are facing is it is only October. To start feeding now would make for a very long feeding season. Actual hay cost like everything is also much higher than usual, as well as trucking cost. So there is a lot of numbers to pencil down in order to make the best decisions. Near 94 percent of the state is now showing on the drought monitor with 12.5 percent now in D3-D4 status. The supply of hay is light to moderate and demand is moderate and prices mostly steady. The Missouri Department of Agriculture has a hay directory visit http://mda.mo.gov/abd/haydirectory/ for listings of hay http://agebb.missouri.edu/haylst/

Alfalfa - Supreme 250.00-300.00, small square 10.00-15.00 per bale Alfalfa - Premium 180.00-250.00

Alfalfa - Good 150.00-180.00, small square 5.00-9.00 per bale

Alfalfa - Fair 125.00-150.00

Alfalfa/grass mix - Good/Premium small square 5.00-9.00 per bale

Mixed grass - Good/Premium 125.00-175.00

Mixed grass - Fair/Good 100.00-150.00, small square 5.00-8.00 per bale Mixed grass - Fair 50.00-85.00 per large round bale

Wheat straw - 4.00-7.00 per small square bale

Please Note: The above volumes (tonnage, acres, and bales) listed on this USDA LPGMN report are for confirmed trades only, it does not include estimated volume (tonnage) for bids or offers to the trade. The current hay directory can be found at:

https://apps.mda.mo.gov/HayDirectory.

List your hay for sale at:

https://agmarketnews.mo.gov/hay-directory/hay-listing-online-form#no-back

MISSOURI WEEKLY SHEEP/GOAT AUCTION SUMMARY 10/07/22

Receipts: 880 Week Ago: 1044 Last Year: 0

All prices CWT unless otherwise noted.

SHEEP: Feeder lambs hair Small and Medium 1-2 30-50 lbs 162.50-230.00, fancy 235.00-255.00. Slaughter lambs Good 1-2 wooled and shorn 125-150 lbs 90.00. Choice and Prime 1-3 hair 50-60 lbs 220.00-232.50; 62 Ibs 190.00-210.00; 70-95 lbs 145.00-170.00. Choice 1-3 hair lot 56 lbs 205.00; 60-80 lbs 135.00-165.00; 80-120 lbs 120.00-130.00. Good 1-2 hair 75-105 lbs 102.50-110.00, 80-120 lbs 120.00-130.00, Good 1-3 250 lbs 90.00-95.00, Good 2-3 hair 75-110 lbs 142.50-175.00.0 Utility and Good 1-3 hair 125-145 lbs 120.00-135.00. Cull and Utility 1-2 hair 100-130 lbs 60.00-80.00. Slaughter bucks 1-2 pkg 215 lbs 95.00. Replacement ewes Small and Medium 1-2 hair yearlings 70-85 lbs exposed 160.00-165.00 165.00.

GOATS: Feeder kids Selection 1 30-50 lbs 285.00-360.00. Selection 2 **GOATS**: Feeder kids Selection 1 30-50 lbs 285.00-360.00. Selection 2 25-45 lbs 225.00-260.00, pygmies 205.00-267.50. Selection 3 20-50 lbs pygmies 120.00-177.00. Wether kids Selection 1 pkg 40 lbs 345.00. Selection 3 pkg 45 lbs 155.00. Slaughter kids Selection 1 50-60 lbs 285.00-325.00. Selection 2 50-85 lbs 205.00-277.50. Selection 3 pkg 52 lbs 190.00; pkg 70 lbs 140.00. Slaughter nannies/does Selection 1-2 60-175 lbs 120.00-190.00., pygmies 52 lbs 225.00; 68 lbs 80.00; thin fleshed 85.00-90.00. Slaughter bucks/billies 90-100 lbs 230.00-260.00; 100-135 lbs 180.00-320.00; 150-175 lbs 145.00-215.00. Wethers Selection 1-2 80-125 lbs 205.00-265.00. Wether kids Selection 1pkg 52 lbs 315.00. Selection 2 60-70 lbs 265.00-272.50; pkg 72 lbs 215.00. Replacement nannies/does Selection 1-2 yearlings pkg 57 lbs open 355.00; 1-2 yrs 80-90 lbs exposed 300.00-320.00.

Explanatory Notes: Stage - Represents estimated lambing/kidding period (Open, Exposed, Bred, Fall = Sep-Nov, Win = Dec-Feb, Spr = Mar-May, Sum=Jun-Aug

NATIONAL DIRECT DELIVERED FEEDER PIG REPORT 10/07/22 Receipts: 89,324 Week ago: 60,274 Year Ago: 132,523 Early weaned pigs 2.00 per head lower. All feeder pigs 3.00 per head lower.

Early weaned pigs 10-12 lbs. basis: Formula 39,789 head 29.81-56.04, weighted average 44.44. Cash 37,799 head 20.00-41.00, weighted average 31.85

Feeder pigs 40 pounds basis: Cash 11,736 head 45.00-58.00, weighted average 50.58

NATIONAL DAILY DIRECT PRIOR DAY HOG REPORTS FOR 10/07/22

BARROWS AND GILTS (Carcass Basis): 8,221 head Base Carcass Price, 79.00-98.00, weighted average 88.92

SOWS (Live Basis) : 6,263 head 300-500 lbs. 30.00-80.00 Over 500 lbs. 59.21-83.00

MISSOURI WEEKLY DIRECT SLAUGHTER CATTLE REPORT 10/07/22

Weekly Receipts: 520 Week ago: 760 Year ago: 320 Trading as of Friday morning: light to moderate with flat dressed sales 2.00 higher and grid dressed 2.00 higher.

LIVE STEERS & HEIFERS: DRESSED STEERS & HEIFERS: 4 loads 147.00 No sales reported

GRADE AND WEIGHT (Grid): 4 loads Thu 240.00

Click here for the current National Crop Progress Click here for the current Missouri Crop Progress