# Weekly Market Summary

Published by: Missouri Department of Agriculture Ag Business Development Division Market News Program



Chris Chinn, Director
Jill Wood, Division Director
Tony Hancock, Editor
agmarketnews.mo.gov
http://www.ams.usda.gov/marketnews.htm

Michael L. Parson, Governor

Volume XLII, Number 43 ♦ P.O. Box 630, Jefferson City, MO 65102 ♦ (573) 751-4211 ♦ Monday, October 31, 2022

### MISSOURI WEEKLY FEEDER CATTLE WEIGHTEDAVERAGE REPORT

Receipts: 19,109 Week ago: 19,002 Year ago: 20,040 Steers and Heifers Medium and Large 1—Weighted average weights and prices

STEERS: Medium and Large 1

329 lbs. 197	.72 521 lbs.	194.52	732 lbs. 185.02	926 lbs. 179.07 32	29 lbs. 171.08	515 lbs. 164.97	730 lbs. 172.57
376 lbs. 205	.57 579 lbs.	187.91	785 lbs. 181.14	1008 lbs. 156.50 37	78 lbs. 169.32	571 lbs. 164.94	778 lbs. 164.39
428 lbs. 200	.28 620 lbs.	181.94	818 lbs. 184.68	42	26 lbs. 172.60	635 lbs. 176.77	815 lbs. 158.61
477 lbs. 200	.50 673 lbs.	179.68	876 lbs. 179.07	47	74 lbs. 170.55	667 lbs. 169.45	864 lbs. 159.25

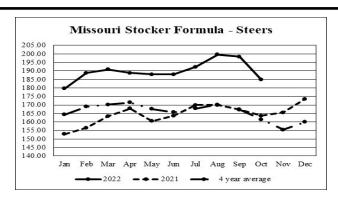
Missouri Steer (Heifer) Stocker Formula for 10/31/2022 Monday's Missouri Stocker Formula consists of 3162 (3298) head with a weighted average weight of 549.19 (536.19) lbs. and a price value of 184.02 (162.18), 1.78 higher (3.56 higher) than last Monday.

This a rolling seven day calculated weighted value which combines all Feeder Steers reported by MDA/USDA Market News Service weighing from 400-649 lbs. in the Medium and Large 1 and Medium and Large 1-2 frame and muscle classifications, including all comment cattle except Brahman X. Heifer values are in parentheses.

#### **Missouri Weekly Cattle Auction Summary** 10/31/2022

Compared to last week, feeders sold steady to 3.00 higher with several load lots of yearlings sharply higher. The supply of feeders was moderate with 54 percent of the feeder offering over 600 lbs. Several load and multi load lots of high quality feeders offered at barns this week. Demand for feeders is moderate. As October comes to an end and wraps up "dead calf month" and the weather becomes more stable buyers are able to deal with those calves with little to no health programs a bit better. Although they will always be less desirable discounts are becoming less. Rains have brightened the moods and even some talk of wheat pasture possibilities in parts of OK and TX providing some much needed outlets besides straight to crowded feedlots. As mentioned earlier several loads and multi load lots were offered at various sales this week. The largest was a multi load lot which sold at Mo-Kan Livestock Market in Butler and consisted of 316 head of high quality reputation steers with and average weight of 824 lbs. and sold for 188.00. Despite the much needed rains that fell the drought has and continues to affect markets. One eye catching fact that has been noticed has been the lower prices for replacements. Going into winter no one has any extra feed and there are many more sellers than buyers for extra mommas currently. Very few pairs will top the 2k mark and it's almost impossible for bred cows to bring that, even though some producers have been forced to turn loose of some very good quality cows. Boxed beef cutouts gained significant ground with choice closing at 263.26, up 9.55 and select closing at 234.49, up 10.13 compared to last week. Negotiated feedlot sales as of Friday afternoon was near 82K head. Live sales were reported from 151.00-155.00 and dressed sales 240.00. The Missouri Stocker Formula consist of 3162 head with a weighted average weight of 548.19 lbs. and a price value of 184.02, up 1.78 from last week. The steer/heifer spread is 21.84.

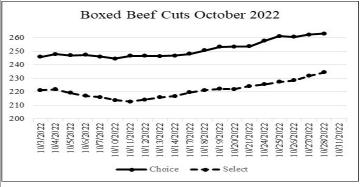
The Weekly Market Summary, as well as historical summaries, are available on our website <a href="https://agmarketnews.mo.gov/summaries">https://agmarketnews.mo.gov/summaries</a>
Market News Hotline: 1-573-522-9244



HEIFERS: Medium and Large 1

\*Graph is updated the first Monday of each month.

<u>NATIONAL</u>	NATIONAL BOXED BEEF CUTOUT/BOXED BEEF CUTS					
<u>DATE</u>	<b>CHOICE</b>	<u>SELECT</u>	TOTAL LOADS			
10/24	257.92	225.61	86			
10/25	261.43	227.35	149			
10/26	260.86	228.60	150			
10/27	262.49	231.91	129			
10/28	263.26	234.49	93			
5 Day Simple Average	261.19	229.59				



\*Axis value ranges may be updated to reflect data points.

WEEKLY LIVESTOCK SLAUGHTER 10/29/22					
<u>CATTLE</u> <u>HOGS</u> <u>SHEEP</u>					
Week to Date:	668,000	2,557,000	32,000		
Last Week:	673,000	2,571,000	33,000		
Last Year:	668,000	2,552,000	37,000		

SOUTHWEST MISSOURI WEEKLY SUMMARY
(Joplin and Springfield)
Receipts: 6877 Week ago: 6560 Year ago: 6446
Compared to last week, steers under 550 lbs 7.00 to 13.00 higher, over 550 lbs 2.00 to 6.00 higher; heifers uneven from 3.00 lower to 5.00 higher, spots up to 10.00 higher on heifer calves early week. Slaughter cows and bulls mostly steady.

FEEDER STEERS:	FEEDER HEIFERS:
Medium and Large 1	Medium and Large 1

300-400 lbs.	195.00-222.00	300-400 lbs.	170.00-180.00
400-500 lbs.	185.00-210.00		161.00-180.00
500-600 lbs.	172.00-197.50		153.00-176.00
600-700 lbs.	161.00-187.00		143.00-170.00
700-800 lbs.	159.00-183.00		144.00-164.00
800-900 lbs.	154.00-181.50		155.00-159.00
110 hd 938 lbs.	173.75		

#### FEEDER HOLSTEIN STEERS Large 3

400-500 lbs.	111.00-116.00	8
500-550 lbs.	89.00-102.00	L
700-800 lbs.	80.00-104.00	S
Pkg 863 lbs.	80.00	G
Pkg 863 lbs.	80.00	G

SLAUGHTER COWS: Breaking and Boning (70-85% lean) 56.50 74.00, high dressing 67.00-35.00; low dressing 45.00-62.50. ean (85-90%) 50.00-62.00 LAUGHTER BULLS: Yield Grade 1-2 1210-2310 lbs. 85.00-99.50; high dressing 99.00-115.00; low dressing 75.00-88.00

BRED COWS: Medium and Large 1-2 2-8 yrs 870-1460 lbs 1st to 3rd stage 810.00-1200.00 per head.

COW & CALF PAIRS: Medium and Large 1-2 couple pairs 2-8 yrs 1448 lbs with over 300 lb

calves 1125.00 per pair

BRED HEIFERS: Medium and Large 1-2 yearlings 825-1083 lbs 1st stage 710.00-1050.00; 2-4 yrs 855-1120 lbs 2nd to 3rd stage 700.00-1075.00, 1st stage 650.00-850.00 per head

#### SOUTH CENTRAL MISSOURI WEEKLY SUMMARY

(West Plains, Phillipsburg)

Receipts: 4459 Week ago: 4456 Year Ago: 3644 Compared to last week, feeders unevenly steady to 4.00 higher, with some under 500 lbs. sharply higher late week. Slaughter cows steady and bulls steady to 5.00 lower.

#### FEEDER STEERS: **FEEDER HEIFERS:** Medium and Large 1 Medium and Large 1

300-400 lbs.	190.00-209.00	300-400 lbs.	165.00-186.00
400-500 lbs.	185.00-220.00	400-500 lbs.	162.00-178.00
500-600 lbs.	180.00-200.00	500-600 lbs.	155.00-168.00
600-700 lbs.	170.00-179.25		149.00-167.00
Pkg 773 lbs.	168.50	700-750 lbs.	145.00-152.50
Load 874 lbs.	167.00	800-850 lbs.	147.00-148.50

#### FEEDER HOLSTEIN STEERS Large 3

scarce

SLAUGHTER COWS: Breaking and Boning (70-85% lean) 61.50-75.00, high dressing 69.00-88.00; low dressing 51.00-65.00. Lean (85-90%) 51.50-64.00

SLAUGHTER BULLS: Yield Grade 1-2 1230-2200 lbs. 85.00-100.00; high dressing 100.00-116.00; low dressing 66.00-85.00

BRED COWS: Medium and Large COW & CALF PAIRS: Medium 
 1-2
 2-8
 yrs
 1000-1425
 lbs
 2nd
 and Large
 1-2
 2-8
 yrs
 1350-1400

 and 3rd
 stage
 950.00-1300.00
 1st
 lbs
 with
 150-300
 lbs
 calves

 stage
 1025.00-1150.00
 per head
 1200.00-1375.00
 per pair

#### WEST CENTRAL MISSOURI WEEKLY SUMMARY

(Kingsville, Windsor, Butler)
Receipts: 3944 Week ago: 4365 Year ago: 5825
Compared to last week, steer and heifer calves mostly steady, yearlings steady to 3.00 higher. Slaughter cows sold steady to 3.00 lower.

#### FEEDER STEERS: FEEDER HEIFERS: Medium and Large 1 Medium and Large 1

400-500 lbs.	192.00-218.00	300-400 lbs.	169.50-180.50
500-600 lbs.	188.00-195.50		169.00-189.00
600-700 lbs.	177.00-182.75		155.00-176.00
700-800 lbs.	174.00-190.10	600-700 lbs.	177.00-189.75
800-900 lbs.	169.50-188.00		17.00-183.25

**BULLS: SLAUGHTER** Grade 1-2 1250-2275 lbs 92.00- and Boning (70-85% lean) 54.00-105.00; high dressing 104.50- 78.00, high dressing 66.00-83.00. 105.00; high dressing 104.50-111.00; low dressing 85.00-95.50

BRED COWS: Medium and Large 1 -2 2-8 yrs 1000-1315 lbs 2nd and 3rd stage 1025.00-1100.00 per head

Yield **SLAUGHTER COWS**: Breaking Lean (85-90%) 50.00-67.00

> COW & CALF PAIRS: Medium and Large 1-2 over 5 yrs 1200-1450 lbs with baby to 150 lb calves 1025.00-1185.00 per pair

#### NORTHEAST MISSOURI WEEKLY SUMMARY

(Bowling Green, Kingdom City, Palmyra) Receipts: 3140 Week ago: 3830 Year ago: 2433

Compared to last week, steers under 650 lbs steady to firm, over 650 lb not well tested. Feeder heifers 400-500 lbs sold steady to firm, 500-600 lbs lower undertone and yearling heifers over 650 lbs firm undertone. Slaughter cows sold steady to 3.00 lower.

FEEDER STEERS:	FEEDER HEIFERS:
Medium and Large 1	Medium and Large 1

350-400 lbs.	214.00-226.00	400-500 lbs.	166.00-191.00
400-500 lbs.	201.00-226.00	500-600 lbs.	162.50-175.00
500-600 lbs.	187.00-214.00	600-700 lbs.	162.50-177.50
600-700 lbs.	177.00-191.00	70 hd 779 lbs.	167.85
700-750 lbs.	176.00-182.00	850-900 lbs.	155.50-169.00

SLAUGHTER BULLS: Yield SLAUGHTER COWS: Breaking Grade 1-2 1330-2260 lbs 98.00- and Boning, (70-85% lean) 67.00-107.50; high dressing 110.00-113.00; low dressing 83.50-99.00

78.00; high dressing 75.50-88.00; low dressing 57.00-69.00. Lean (85 -90%) 63.50-72.50

<u>SLAUGHTER STEERS:</u> Choice 2-3 150.50-151.00. Choice 2-4 143.00-148.50. Select and Choice 1-3 142.00-148.00. Select and Choice 2-3 138.00-143.00. Select 1-2 135.00-140.00.

BRED COWS: Scarce

SLAUGHTER HEIFERS: Choice 2-3 149.00-149.50. Choice 2-4 143.00-149.00. Select and Choice 1-3 142.00-144.00. Select

and Choice 2-3 140.00-143.00.

COW &CALF PAIRS: Scarce

#### NORTH CENTRAL MISSOURI WEEKLY SUMMARY

(Macon, Unionville, Green City, New Cambria)
Receipts: 2286 Week ago: 2630 Year ago: 2618
Compared to two weeks ago, steers mostly 2.00 to 4.00 higher, spots sharply higher; heifers 2.00 to 3.00 lower, except a few pots of heifers steady to firm. Slaughter cows weak to 5.00 lower.
\*Some sale barns on a bi-weekly schedule and may not have a sale each week.

#### FEEDER STEERS: FEEDER HEIFERS: Medium and Large 1 Medium and Large 1

SLAUGHTER BULLS: Yield SLAUGHTER COWS: Breaking and

Grade 1-2 1475-1970 lbs Boning, (70-85% lean) 64.00-80.00; 102.00-104.00, low dressing high dressing 77.50-86.00. Lean (85-87.50-95.00

1310.00 per head

BRED COWS: Medium and Large 1-2 2-4 yrs 1100-1180 lbs 2nd to 3rd stage 1410.00-1600.00; 2-8 yrs 1045-1438 lbs 2nd to 3rd stage 1060.00-1600.00 yrs band to 3rd stage 1060.00-1600.00 yrs band with 150-300 lb calves 1500.00 with 150-300 lb calves 1550.00-1600.00 yrs band 21210.00 page band 21210.00 p and Large 1-2 2-8 yrs 1150-1400 lbs with 150-300 lb calves 1550.00-1700.00 per pair

#### SOUTHEAST MISSOURI WEEKLY SUMMARY

(Jackson and Farmington)
Receipts: 1126 Week ago: 2473 Year ago: 1482
Compared to last week, steers 1.00 to 10.00 lower and heifers uneven from 10.00 lower to 4.00 higher. Slaughter cows and bulls steady to 1.00 lower.

FEEDER S Medium and			HEIFERS: and Large 1
300-400 lbs. 400-500 lbs. 500-550 lbs. 600-700 lbs. 700-800 lbs.	175.00-192.00 165.00-180.00 167.00-178.00 150.00-170.00 142.00-162.00	400-500 lbs. 500-600 lbs. 600-700 lbs.	145.00-175.00 140.00-169.00 140.00-166.00 130.00-161.00 137.00-145.00

90.00, high dressing 94.00-99.00

<u>SLAUGHTER BULLS:</u> Yield <u>SLAUGHTER COWS:</u> Breaking Grade 1-2 1025-2330 lbs. 75.00- and Boning (75-85% lean) 51.00 -70.50; high dressing 68.00-76.50. Lean (85-90% lean) 40.00 -61.00

BRED COWS: Medium and Large COW & CALF PAIRS: Medium 2 2-8 yrs 1020-1355 lbs 2nd staeg and Large 2 2-8 yrs 1200-1400 675.00-1200.00; 1180-1510 lbs 3rd lbs with 150-300 lb calves stage 830.00-1400.00; over 8 yrs 1150.00-1700.00 per pair 1035-1295 lbs 3rd stage 650.00-875.00 per head

#### EAST CENTRAL MISSOURI WEEKLY SUMMARY

(Cuba, Vienna)

Receipts: 1385 Week ago: 672 Year ago: 1368 Compared to last week, feeders steady to 6.00 higher, Slaughter cows steady to 2.00 lower.

<u>FEEDER</u> Medium ar			HEIFERS: and Large 1
400-500 lbs. 500-600 lbs. 600-650 lbs. 700-800 lbs.	180.00-204.00 185.00-196.50 174.00-189.50 174.00-181.50	500-600 lbs. 600-700 lbs.	160.00-184.00 163.00-175.00 157.50-164.50

<u>SLAUGHTER BULLS:</u> Yield <u>SLAUGHTER COWS:</u> Breaking and Grade 1-2 1410-2305 lbs 87.50- Boning, (70-85% lean) 64.00-73.50; 99.50; high dressing 103.00- high dressing 73.50-79.00; low dress-104.00; low dressing 80.00- ing 57.00-64.00. Lean (85-90%) 92.00 57.50-64.00

BRED COWS: Medium and COW & CALF PAIRS: Scarce Large 1-2 6 hd 2-8 yrs 1185 lbs 2nd stage 1150.00 per head

### NORTHWEST MISSOURI WEEKLY SUMMARY

(Tina) (week ending 10/29/22) Receipts: 953 Two weeks ago: 1002

Compared to two weeks ago, steers under 600 lbs 9.00 to 11.00 lower, over 600 lbs 1.00 to 4.00 lower. Heifers overall traded with a weak undertone on a light test. Slaughter cows uneven, breakers and lean cow s1.00 to 4.00 higher, boners 1.00 to 2.00 lower.

<u>FEEDER</u> Medium a	STEERS: nd Large 1	FEEDER HEIFERS: Medium and Large 1			
400-500 lbs. 500-600 lbs. 600-700 lbs. 700-750 lbs. 10 hd 803 lbs.	191.50-199.00 181.00-197.00 173.00-186.00 161.50-168.50 177.50	500-600 lbs. 600-700 lbs. 76 hd fancy 713lbs.	171.00-184.00 158.00-169.00 157.00-165.50 173.25		
Grade 1-2 1002	-2120 lbs 91.00-	SLAUGHTER COWS Boning, (70-85% lea	n) 65.00-77.50;		

90%) 59.00-63.00

BRED COWS: Scarce COW & CALF PAIRS: Scarce

#### AFTERNOON NATIONAL SLAUGHTER **CATTLE REVIEW 10/28/22**

Thus far for Friday in Nebraska and Western Cornbelt negotiated cash trading has been slow on light demand. In both regions a few live and dressed purchases traded from 152.00-153.00 and at 240.00, respectively. However, not enough purchases in either region for a full market trend. In the Southern Plains negotiated cash trading has been at a standstill. Thursday was the last reported market in these regions. In the Southern Plains live purchases traded at 150.00. In Nebraska live and dressed purchases traded from 152.00-153.00 and at 240.00, respectively. In the Western Cornbelt live and dressed purchases traded from 151.00-153.00 and at 240.00, respectively.

Negotiated Cash Sales:								
Confirmed:	10,873		Week Ago:	1,609		Year Ago:	1,246	
Week to date:	8	31,773	Week Ago:	100,579		Year Ago:	102,933	
Live Basis			<b>Steers</b>			<u>Heifers</u>		
Over 80% Choic	ce	152.00	)-153.00, avg 1	-153.00, avg 152.69		152.00-153.00, avg 152.82		
65-80% Choice	65-80% Choice		152.00		-			
35-65% Choice	9		-		-			
0-35% Choice			-		-			
Total All Grade	es	152.00	2.00-153.00, avg 152.56		152.00-153.00, avg 152.82			
<u>Dressed Basis</u>								
Over 80% Choic	ce	240.00			240.00			
65-80% Choice	9	-			-			
35-65% Choice	9	-			-			
0-35% Choice		-						

#### WEEKLY COMMODITY FUTURES TRENDS

240.00

240.00

**Total All Grades** 

Compared to last week, Live Cattle 0.15 to 0.97 higher, except Oct 0.10 lower; Lean Hogs 0.80 to 3.02 lower, except Jun 0.23 higher, Feeder Cattle uneven from 0.48 lower to 0.36 higher.

#### Daily Futures Closes

	Mon.	Tues.	Wed.	Thu.	Fri.
Cattle Oct Dec Feb Apr Jun	151.60 154.12 156.97 159.42 155.30	151.67 153.30 156.70 159.25 154.92	151.45 153.57 157.02 159.57 155.10	151.40 153.42 156.85 159.50 154.77	150.37 153.00 156.32 159.22 154.42
Lean Hogs Dec Feb Apr May Jun	87.92 90.45 93.90 97.65 103.82	88.45 90.67 93.95 98.00 104.15	88.50 91.00 94.17 98.20 104.60	85.12 88.15 92.12 96.77 103.40	86.10 88.85 92.70 97.10 104.10
Fdr Cat Oct Nov Jan Mar Apr	175.67 179.15 181.95 183.82 187.87	176.60 177.92 180.25 182.00 186.07	176.42 178.82 181.25 183.05 186.92	175.97 178.12 180.45 182.45 186.32	177.87 180.37 182.57 186.47
Milk Oct Nov Dec	21.80 21.17 19.52	21.78 20.85 19.35	21.78 20.47 19.10	21.83 20.39 18.80	21.83 20.21 18.81

#### WEEKLY COMMODITY GRAIN FUTURES TRENDS

Compared to last week, Soybeans 0.03 to 0.09 lower, Wheat 0.14 to 0.22 lower, Corn 0.03 to 0.05 lower, KC Wheat 0.20 to 0.23 lower, Soybean Meal 2.90 to 7.50 higher.

#### Daily Grain Futures Closes

	Mon.	Tues.	Wed.	Thu.	Fri.
Soybeans Nov Jan Mar May Jul	1372 1381 1/4 1389 1/4 1396 1/2 1400 1/4	1382 1392 1/4 1401 1409 1412 3/4	1381 3/4 1393 1401 3/4 1409 1/4 1412 3/4	1382 1/4 1393 1/2 1402 1409 1/2 1412 1/2	1387 3/4 1400 1/4 1409 1416 1/4 1419 1/2
Wheat Dec Mar May Jul Sep	838 3/4 858 1/4 868 1/2 867 871	834 3/4 854 1/4 865 1/4 865 1/4 870 1/2	840 1/2 859 1/2 869 3/4 869 874 1/4	838 1/2 858 868 1/2 868 1/2 874	829 1/4 849 860 861 1/2 867 3/4
Corn Dec Mar May Jul Sep	681 1/2 687 3/4 687 1/4 681 1/2 635 1/2	686 1/4 692 1/4 692 685 3/4 639	685 690 1/2 690 683 1/2 637 1/4	682 1/4 687 3/4 687 681 635	680 3/4 686 3/4 686 1/4 680 1/2 634 1/2
KC Wheat Dec Mar May Jul Sep	938 937 935 3/4 931 930 1/4	934 1/2 934 932 1/2 926 1/2 926	940 3/4 940 1/2 938 3/4 931 3/4 930	932 1/4 931 3/4 930 1/4 924 3/4 924 1/2	925 924 3/4 923 3/4 919 919
SB Meal Dec Jan Mar May Jul	408.70 402.40 394.50 390.90 391.00	415.60 407.50 398.10 393.70 393.60	408.70 402.00 394.30 390.00 389.70	415.40 407.90 399.80 395.30 394.40	425.40 416.20 406.70 401.80 400.50

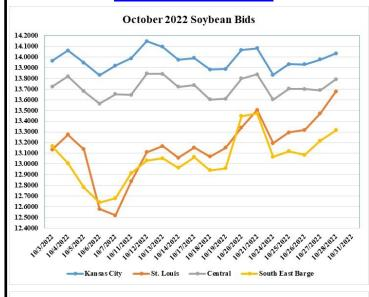
#### MISSOURI GRAIN WEEKLY TRENDS

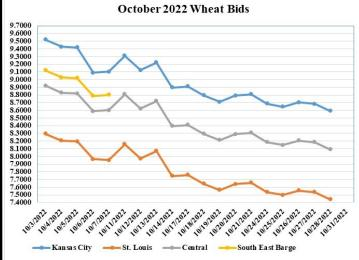
Compared to last week, Soybeans 0.07 lower to 0.28 higher, Wheat 0.21 to 0.22 lower, Corn 0.13 lower to 0.07 higher, Sorghum 0.02 to 0.32 higher.

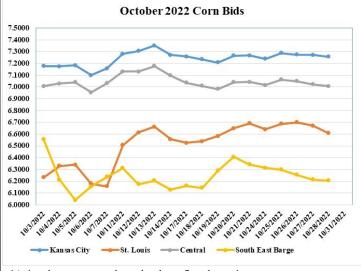
Area	#1 Soybeans	#2 Soft Wheat	#2 Corn	#2 Grain Sorghum
Kansas City Friday** Monday Tuesday Wednesday Thursday Friday	14.00-14.20 13.72-13.97 13.82-14.07 13.82-14.07 13.89-14.07 13.95-14.13	8.80 8.69 8.65 8.71 8.69 8.59	7.19-7.34 7.17-7.32 7.21-7.36 7.20-7.35 7.22-7.32 7.21-7.31	6.84 6.82 6.86 6.85 7.17 7.16
St. Louis Friday** Monday Tuesday Wednesday Thursday Friday	13.40-13.60 13.17-13.22 13.27-13.32 13.32-13.62 13.68	7.00-8.30 6.89-8.19 6.85-8.15 6.91-8.21 6.89-8.19 6.79-8.09	6.64-6.74 6.62-6.67 6.66-6.71 6.65-6.75 6.62-6.72 6.61	6.14 6.12-6.17 6.16-6.21 6.20 6.17 6.16
Central Friday** Monday Tuesday Wednesday Thursday Friday	13.80-13.85 13.57-13.62 13.67-13.72 13.67-13.72 13.67-13.72 13.72-13.90	8.30 8.19 8.15 8.21 8.19 8.09	7.04 7.02 7.06 7.05 7.02 7.01	
S.E. MO Friday** Monday Tuesday Wednesday Thursday Friday	13.45-13.50 12.56-13.27 12.67-13.32 12.46-13.37 12.97-13.37 13.03-13.43		5.39-7.09 5.37-7.07 5.40-7.11 5.40-7.10 5.37-7.02 5.36-7.01	

(PRICES PER BUSHEL) \*NEW CROP \*\*PREVIOUS WEEK'S PRICES \*Bids calculated using Kansas City, St. Louis, and St. Joseph bids

#### **MONTHLY GRAIN CROP**







<sup>\*</sup>Axis value ranges may be updated to reflect data points.

WHOLESALE FEEDSTUFFS PRICES 10/28/22 (DOLLARS PER TON-BULK BASIS)						
Area Sovbean Hulls - Pellets Meal 46.5-48% Corn Gluten Pellets Wheat Middlings						
Kansas City St. Louis	310.00 n/a	431.90 n/a	306.50 290.00	255.00 225.00		

#### **COLD STORAGE** 10/24/2022

#### September 2022 Highlights

Total natural cheese stocks in refrigerated warehouses on September 30, 2022 were down 1 percent from the previous month but up 1 percent from September 30, 2021.

Butter stocks were down 4 percent from last month and down 18 percent from a year ago.

**Total frozen poultry supplies** on September 30, 2022 were up slightly from the previous month and up 10 percent from a year ago. Total stocks of chicken were up 5 percent from the previous month and up 18 percent from last year. Total pounds of turkey in freezers were down 9 percent from last month and down 5 percent from September 30, 2021.

**Total frozen fruit stocks** were up 6 percent from last month and up 8 percent from a year ago.

#### **BROILER HATCHERY 10/26/2022**

#### **Broiler-Type Eggs Set in the United States Up Slightly**

Hatcheries in the United States weekly program set 235 million eggs in incubators during the week ending October 22, 2022, up slightly from a year ago. Average hatchability for chicks hatched during the week in the United States was 80.0 percent. Average hatchability is calculated by dividing chicks hatched during the week by eggs set three-weeks earlier.

#### Broiler-Type Chicks Placed in the United States Up 6 Percent

Broiler growers in the United States weekly program placed 188 million chicks for meat production during the week ending October 22, 2022, up 6 percent from a year ago. Cumulative placements from the week ending January 8, 2022 through October 22, 2022 for the United States were 7.92 billion. Cumulative placements were up 2 percent from the same period a year earlier.

#### **MISSOURI WEEKLY HAY SUMMARY 10/27/2022**

Rains fell around the state with many areas reporting in the 1-3 inch range. It has been so dry however, that the moisture was absorbed so fast the creeks didn't even start to run and combines were back in the fields the very next day. It's nearly impossible to drive any distance without seeing a flatbed or a bumper hitch loaded with hay on the roads now. Many farmers know they don't have enough for winter and currently feeding so the market is pretty active. The supply of hay is light to mod erate and demand is moderate and prices mostly steady. The Missouri Department of Agriculture has a hay directory visit http://mda.mo.gov/abd/haydirectory/ for listings of hay http://agebb.missouri.edu/haylst/

Alfalfa - Supreme 250.00-300.00, small square 10.00-15.00 per bale

Alfalfa - Premium 180.00-250.00

Alfalfa - Good 150.00-180.00, small square 5.00-9.00 per bale

Alfalfa - Fair 125.00-150.00

Alfalfa/grass mix - Good/Premium small square 5.00-9.00 per bale

Mixed grass - Good/Premium 125.00-175.00

Mixed grass - Fair/Good 100.00-150.00, small square 5.00-8.00 per bale Mixed grass - Fair 50.00-85.00 per large round bale

Wheat straw - 4.00-7.00 per small square bale

Please Note: The above volumes (tonnage, acres, and bales) listed on this USDA LPGMN report are for confirmed trades only, it does not include estimated volume (tonnage) for bids or offers to the trade.

The current hay directory can be found at:

https://apps.mda.mo.gov/HayDirectory. List your hay for sale at:

tetnews.mo.gov/hay-directory/hay-listing-online-form#no-back

#### MISSOURI WEEKLY SHEEP/GOAT AUCTION SUMMARY

10/27/2022

Receipts: 946 Week Ago: 2425 Last Year: 771

SHEEP: Feeder lambs Small and Medium 1-2 hair 30-40 lbs 232.00-272.00; 40-50 lbs 225.00-227.50. Small and Medium 2 hair pkg 43 lbs 162.00. Slaughter lambs Choice 1-3 w/s Choice 1-3 pkg 61 lbs 160.00; 125-130 lbs 108.00-111.00. Good 1-2 w/s 17 hd 85 lbs 112.00; pkg 112 lbs 90.00. Choice and Prime 1-3 hair 50-60 lbs 215.00-235.00; 60-70 lbs 190.00-225.00; pkg 73 lbs 164.00; 80-90 lbs 151.00-155.00. Choice 1-3 hair 50-60 lbs 191.00-205.00; 60-70 lbs 175.00-200.00; 70-80 lbs 154.00-158.00; 80-100 lbs 125.00-147.00. Slaughter ewes Good 2-3 hair 90-120 lbs 120.00-130.00. Utility and Good 1-3 hair 115-135 lbs 94.00-112.00. Cull and Utility 1-2 hair 80-120 lbs 65.00-70.00. Slaughter bucks 1-2 pkg 250 lbs 80.00. Bucks 1-2 hair 175-180 lbs 95.00-114.00. 250 lbs 80.00. Bucks 1-2 hair 175-180 lbs 95.00-114.00.

Replacement ewes Small and Medium 1-2 hair 1-2 yrs exposed pkg 83 lbs 223.00; pkg 88 lbs open 140.00; 2-4 yrs 100-115 lbs exposed 137.00-138.00.

Total frozen vegetable stocks were up 21 percent from last month and up 1 percent from a year ago.

Total red meat supplies in freezers were up 1 percent from the previous month and up 17 percent from last year. Total pounds of beef in freezers were up 2 percent from the previous month and up 19 percent from last year. Frozen pork supplies were down slightly from the previous month but up 14 percent from last year. Stocks of pork bellies were up 3 percent from last month and up 183 percent from last year.

Replacement nannies/does Selection 1-2 1-2 yrs pkg 106 lbs exposed 245.00; pkg 85 lbs open 227.50; 2-4 yrs pkg 91 lbs exposed 171.00.

Explanatory Notes: Stage - Represents estimated lambing/kidding period (Open, Exp=exposed, Bred, Fall = Sep-Nov, Win = Dec-Feb, Spr = Mar-May, Sum=Jun-Aug; w/s = wooled and shorn; /hd= per head; All price CWT unless otherwise noted.

MISSOURI DROUGHT MONITOR 10/27/2022							
<u>Date</u>	None	<u>D0</u>	<u>D1</u>	<u>D2</u>	<u>D3</u>	<u>D4</u>	
10/25/22	0	11.00	46.66	32.10	10.24	0	
10/18/22	0	13.60	36.00	36.12	11.73	2.55	
10/26/21	83.41	16.06	0.53	0	0	0	

Reflects percentage of Missouri impacted by drought.
D0 Abnormally Dry; D1 Moderate Drought; D2 Severe Drought; D3 Extreme Drought; D4 Exceptional Drought

### NATIONAL DIRECT DELIVERED FEEDER PIG REPORT 10/28/22 Receipts: 107,354 Week ago: 73,043 Year Ago: 89,782

Early weaned pigs and all feeder pigs 2.00 to 3.00 per head higher. Early weaned pigs 10-12 lbs. basis: Formula 44,811 head 32.52-53.00, weighted average . 40.78

Cash 51,838 head 22.00-42.00, weighted average 32.92

Feeder pigs 40 pounds basis: Cash 10,705 head 45.00-56.00, weighted average 53.99

## NATIONAL DAILY DIRECT PRIOR DAY HOG REPORTS FOR 10/28/22

BARROWS AND GILTS (Carcass Basis): 4519 head Base Carcass Price 87.00-100.50, weighted average 89.91

SOWS (Live Basis) : 6364 head 300-500 lbs. 28.00-78.50 Over 500 lbs. 28.00-78.50

### MISSOURI WEEKLY DIRECT SLAUGHTER CATTLE REPORT 10/28/22

Weekly Receipts: 560 Week ago: 200 Year ago: 400 Trading as of Friday morning: light to moderate with flat dressed sales 4.00 to 8.00 higher. Live sales 2.00 higher.

LIVE STEERS & HEIFERS: Late last Fri 1 load 148.00 1 load Thu 150.00 FOB

DRESSED STEERS & HEIFERS: 2 loads Tue 236.00 flat; 2 loads Wed 238.00 flat; 3 loads Thu 240.00 flat

GRADE AND WEIGHT (Grid): 2 loads late last Fri 244.00; 2 loads Fri morning 248.00; 1 load Fri morning 247.50

Click here for the current National Crop Progress Click here for the current Missouri Crop Progress