Weekly Market Summary

Published by: Missouri Department of Agriculture Ag Business Development Division Market News Program



Chris Chinn, Director Jill Wood, Division Director Tony Hancock, Editor <u>agmarketnews.mo.gov</u> http://www.ams.usda.gov/marketnews.htm

Michael L. Parson, Governor

Volume XLIII, Number 2 ♦ P.O. Box 630, Jefferson City, MO 65102 ♦ (573) 751-4211 ♦ Monday, January 16, 2023

MISSOURI WEEKLY FEEDER CATTLE WEIGHTEDAVERAGE REPORT

Receipts: 49.302 Week ago: 54,479 Year ago: 44,708 Steers and Heifers Medium and Large 1—Weighted average weights and prices

STEERS: Medium and Large 1

HEIFERS: Medium and Large 1

	e		e
328 lbs. 226.94 527 lbs. 211.93	719 lbs. 180.20	915 lbs. 176.02 331 lbs. 190.62	524 lbs. 182.18 722 lbs. 167.62
375 lbs. 224.86 572 lbs. 203.23	782 lbs. 180.05		576 lbs. 177.64 782 lbs. 165.84
423 lbs. 223.24 626 lbs. 192.57	818 lbs. 177.13	428 lbs. 186.89	622 lbs. 173.72 800 lbs. 155.00
474 lbs. 223.10 670 lbs. 185.94	873 lbs. 180.51	475 lbs. 188.12	672 lbs. 171.94

Missouri Steer (Heifer) Stocker Formula for 01/16/2023

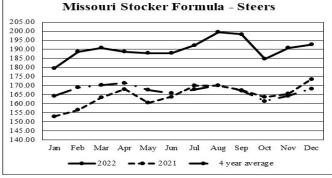
Monday's Missouri Stocker Formula consists of **12,259** (**11,052**) head with a weighted average weight of **553.74** (**538.75**) lbs. and a price value of **200.02** (**176.11**), 1.59 higher (1.32 higher) than last week.

This a rolling seven day calculated weighted value which combines all Feeder Steers reported by MDA/USDA Market News Service weighing from 400-649 lbs. in the Medium and Large 1 and Medium and Large 1-2 frame and muscle classifications, including all comment cattle except Brahman X. Heifer values are in parentheses.

Missouri Weekly Cattle Auction Summary 01/16/2023

Compared to last week feeders sold 2.00 to 5.00 higher. Another big week in the state with barns working long hours to get all the cattle marketed. Demand was good to very good. Reporters noted that even with the heavy supplies of feeders that buyers had plenty of orders to keep markets strong right up till the end and in some cases the highest prices of the day came in the very late hours of the sale. Although it is still quite some time till grass arrives orders have shown up earlier than ever due to the extreme concern of short numbers in the near future. A few notable sales this week included 169 head of 843 lb. fancy steers which sold at Tina Livestock Market for 185.75. Unionville Livestock Market sold 13 head of 608 lb. steers at 215.00 several other 10-20 head drafts of light sixes sold around the state with a 2 in the front as well. Kingsville Livestock Auction sold 34 head of 508 lb. fancy steers at 237.50. All very good prices which no doubt made for some happy producers, but some of the most eye catching drafts this week came from the special replacement sale held at New Cambria Livestock Auction on Saturday where they sold 59 head of 2-4 year old cows bred in the 3rd stage 2400.00-2875.00 per head, with the entire 59 head averaging 2591.00. Boxed beef cutouts were lower for the week, choice closed at 276.62, down 5.01 and select closed at 256.89, down 0.06 compared to last Friday. Negotiated feedlot sales as of Friday afternoon was reported at 66k head. Live sales were reported mostly from 156.00-159.00, dressed sales mostly at 250.00-252.00. Markets came under pressure and the higher prices for feedlot sales was earlier in the week. Lower futures and a drop in cutout values as well as a spike in grain prices midweek all worked against feedlot managers this week. The Missouri Stocker Formula consist of 12,259 head with a weighted average weight of 553.74 lbs. and a price value of 200.02, 1.54 higher than last week. The steer/heifer spread is 23.91.

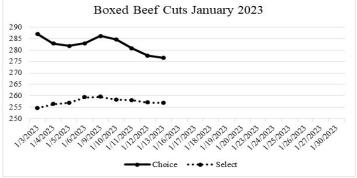
The Weekly Market Summary, as well as historical summaries, are available on our website <u>https://agmarketnews.mo.gov/summaries</u> Market News Hotline: 1-573-522-9244



*Graph is updated the first Monday of each month.

NATIONAL BOXED BEEF CUTOUT/BOXED BEEF CUTS

Infiliation and been considered been cons					
<u>DATE</u>	<u>CHOICE</u>	<u>SELECT</u>	TOTAL LOADS		
01/09	286.14	259.60	106		
01/10	284.53	258.33	128		
01/11	280.73	258.10	116		
01/12	277.49	257.01	132		
01/13	276.62	256.89	104		
5 Day Simple Average	281.10	257.99			



*Axis value ranges may be updated to reflect data points.

WEEKLY LIVESTOCK SLAUGHTER 01/14/23						
CATTLE HOGS SHEEP						
Week to Date:	661,000	2,688,000	34,000			
Last Week:	563,000	2,296,000	26,000			
Last Year:	618,000	2,367,000	33,000			

SOUTHWEST MISSOURI WEEKLY SUMMARY (Joplin and Springfield) Receipts: 16,355 Week ago: 20,417 Year ago: 14,936 Compared to last week, steers and heifers mostly steady to 5.00 higher, however some plainer cattle trended lower. Slaughter cows uneven from 4.00 lower to 4.00 higher. Slaughter bulls steady to 3.00 lower.	WEST CENTRAL MISSOURI WEEKLY SUMMARY (Kingsville, Windsor, Butler) Receipts: 9347 Week ago: 9341 Year ago: 9556 Compared to last week, steer and heifer calves steady to 10.00 higher, yearlings steady to 5.00 higher. Slaughter cows steady to 4.00 lower.
FEEDER STEERS:FEEDER HEIFERS:Medium and Large 1Medium and Large 1	FEEDER STEERS: Medium and Large 1FEEDER HEIFERS: Medium and Large 1400-500 lbs.209.00-240.00 400-500 lbs.181.00-210.50400-500 lbs.209.00-240.00 400-500 lbs.181.00-210.50
300-400 lbs. 208.00-245.00 300-400 lbs. 180.00-212.50 400-500 lbs. 204.00-240.00 400-500 lbs. 170.00-202.00 500-600 lbs. 189.00-222.00 500-600 lbs. 168.00-183.00 600-700 lbs. 176.00-204.00 600-700 lbs. 152.00-177.00 700-800 lbs. 172.00-193.85 700-800 lbs. 154.00-170.25	500-600 lbs. 197.00-235.50 500-600 lbs. 170.00-198.00 600-700 lbs. 174.00-204.50 600-700 lbs. 165.00-185.75 700-800 lbs. 168.00-191.00 700-800 lbs. 160.00-169.00 800-900 lbs. 162.50-179.35 800-900 lbs. 155.00-156.00 SLAUGHTER BULLS: Yield SLAUGHTER COWS: Breaking
800-900 lbs. 175.00-184.00 [] 25 hd 929 lbs. 179.00 FEEDER HOLSTEIN STEERS SLAUGHTER COWS: Breaking	Grade 1-2 1150-2415 lbs 88.00-: and Boning (70-85% lean) 64.50- 107.00; high dressing 106.00- 87.50, high dressing 74.00-78.00; 116.00; low dressing 72.50-93.00 low dressing 58.50-70.50. Lean (85-90%) 58.00-72.50
Large 3 and Boning (70-85% lean) 63.00 Pkg 431 lbs. 90.00 500-600 lbs. 115.00-120.00 650-700 lbs 105.00-118.00 700-750 lbs. 110.00-115.00 Grade 1-2 1205-2510 lbs. Rest of the state of	BRED COWS: Medium and Large 1-2 2-8 yrs 1025-1345 lbs 2nd to 3rd stage 1050.00-1260.00 per head
800-900 lbs. 110.00-130.00 Old 4.00; high dressing 97.50- 1050-1100 lbs. 100.00-103.00 104.00; high dressing 72.00- 86.00 BRED COWS: Medium and Large COW & CALF PAIRS: Medium 1 2-8 yrs 1090-1435 lbs 2nd to 3rd 1-2 2-8 yrs 920-1080 lbs with	NORTHEAST MISSOURI WEEKLY SUMMARY (Bowling Green, Kingdom City, Palmyra) Receipts: 7978 Week ago: 5902 Year ago: 8047 Compared to last week, steers sold steady to firm, heifers under 550 lbs sold 5.00-10.00 higher, over firm to 5.00 higher. Slaughter cows sold
stage 1300.00-1675.00, 30 hd over baby to 300 lb calves 1100.00- 8 yrs 1390 lbs 2nd to 3rd stage 1300.00, 7 pairs 1030 lbs rebred 1350.00. Medium and Large 1-2 2- 1st stage with 150-300 lb calves	steady to 2.00 higher. FEEDER STEERS: FEEDER STEERS: FEEDER HEIFERS: Medium and Large 1 Medium and Large 1
8 ys 865-1480 lbs 2nd to 3rd stage 1550.00; over 8 yrs 1145 lbs with 885.00-1300.00, 1st stage 700.00- 150-300 lb calves 1150.00; 2-8 yrs 1120-1125 lbs rebred 1st <u>BRED HEIFERS</u> : Medium and stage with over 300 lb calves Large 1 960-1024 lbs 2nd to3rd stage 1600.00-1700.00, fancy 28	400-500 lbs.203.50-229.50400-500 lbs.175.00-204.00500-600 lbs.188.00-222.00500-600 lbs.171.00-195.00600-700 lbs.173.00-200.00600-700 lbs.170.50-188.00700-800 lbs.170.50-178.25700-800 lbs.163.00-172.00800-850 lbs.173.00-173.75163.00-172.00
hd 980 lbs 2nd to 3rd stage 2000.00 per head	<u>SLAUGHTER BULLS:</u> Yield <u>SLAUGHTER COWS:</u> Breaking Grade 1-2 1400-2310 lbs 92.00- and Boning, (70-85% lean) 69.00- 104.50; high dressing 102.00- 82.00; high dressing 80.00-90.00;
SOUTH CENTRAL MISSOURI WEEKLY SUMMARY (West Plains, Phillipsburg) Receipts: 8603 Week ago: 10,445 Year Ago: 7764 Compared to last week, steers and heifers steady to 4.00 higher.	115.00; low dressing 87.00-90.00 low dressing 60.00-72.00. Lean (85 -90%) 62.00-74.00 SLAUGHTER STEERS: Choice BRED COWS: Scarce
Slaughter cows 2.00 to 4.00 lower. Slaughter bulls steady.	and Prime 2-4 161.00-166.00. Choice 2-3 155.00-161.50
FEEDER STEERS: Medium and Large 1FEEDER HEIFERS: Medium and Large 1300-400 lbs.214.00-235.00 $\stackrel{!}{:}$ 300-400 lbs.175.00-196.00	SLAUGHTER HEIFERS: Choice COW/CALF PAIRS: Scarce and Prime 2-4 163.00-166.00 Choice 2-3 157.00-164.50
400-500 lbs. 205.00-237.00 400-500 lbs. 172.50-189.00 550-600 lbs. 191.00-222.00 550-600 lbs. 164.00-182.00 600-700 lbs. 176.00-201.00 600-700 lbs. 160.00-177.00 700-800 lbs. 167.00-182.00 700-800 lbs. 165.00-169.00	
800-900 lbs. 168.00-181.00 Pkg 927 lbs. 168.00	NORTH CENTRAL MISSOURI WEEKLY SUMMARY (Macon, Unionville, Green City, New Cambria) Receipts: 7142 Week ago: 8047 Year ago: 5178 Compared to last week, steers and heifers steady to 5.00 higher, spots 10.00 higher. Slaughter cows uneven from 3.00 lower to 1.00 higher.
FEEDER HOLSTEIN STEERS Large 3SLAUGHTER COWS: and Boning (70-85% lean) 63.50- 79.00, high dressing 74.00-89.00; low dressing 54.50-70.00. Lean	*Some sale barns on a bi-weekly schedule and may not have a sale each week. <u>FEEDER STEERS:</u> Medium and Large 1 <u>FEEDER HEIFERS</u> : Medium and Large 1
(85-90%) 50.00-68.00 <u>SLAUGHTER BULLS:</u> Yield Grade 1-2 1180-2440 lbs. 93.00- 104.00; high dressing 104.00- 120.00; low dressing 60.00-93.00	400-500 lbs. 210.00-250.50 400-500 lbs. 176.00-197.50 500-600 lbs. 195.50-228.00 500-600 lbs. 171.00-199.50 650-700 lbs. 174.75-215.00 650-700 lbs. 166.60-184.50 700-800 lbs. 174.85-182.50 700-750 lbs. 167.00-170.60 850-900 lbs. 183.75-186.85 167.00-170.60 167.00-170.60
BRED COWS: Medium and Large COW & CALF PAIRS: Meduim 1-2 2-8 yrs 975-1590 lbs 2nd to and Large 1-2 2-8 yrs 1115-1252 3rd stage 850.00-1550.00, 1st lbs with 150-300 lb calves stage 1050.00-1250.00; over 8 yrs 1350.00-1625.00 per pair 1138-1245 lbs 2nd to 3rd stage 750.00-1175.00 per head	SLAUGHTER BULLS: Yield SLAUGHTER COWS: Breaking Grade 1-2 1660-1915 lbs 95.50- and Boning, (70-85% lean) 62.00- 109.50 77.50; high dressing 79.00-82.50; low dressing couple 67.00-69.00. Lean (85-90%) 55.00-71.00 55.00-71.00 55.00-71.00 100-00
BRED HEIFERS: Medium and Large 1-2 785-1010 lbs 1st to 3rd stage 1000.00-1100.00 per head	BRED COWS: Medium and Large BRED HEIFERS: Medium and large 1 under 2 yrs 1125-1280 lbs, 3rd stage 2400.00-2875.00, 5-8 yrs 1350- 1400 lbs 3rd stage 1850.00- 2000.00 per head 1850.00-

SOUTHEAST MISSOURI WEEKLY SUMMARY

(Jackson and Farmington)

Receipts: 1573 Week ago: 1949 Year ago: 1253 Compared to last week, steers and heifers steady to 6.00 higher. Slaughter cows 2.00 to 3.00 higher. Slaughter bulls steady to 1.00 higher.

FEEDER ST Medium and		<u>FEEDER H</u> Medium an	
300-400 lbs. 400-500 lbs. 500-600 lbs. 600-700 lbs. 700-800 lbs. 800-900 lbs.	196.00-232.00 179.00-207.00 175.00-197.00 162.00-185.00 155.00-170.00 141.00-165.00	400-500 lbs. 500-600 lbs. 600-700 lbs.	160.00-188.00 156.00-190.00 150.00-180.00 145.00-160.00 137.00-152.50

SLAUGHTER BULLS: Yield SLAUGHTER COWS: Breaking Grade 1-2 1100-2270 lbs. 76.00-and Boning (75-85% lean) 58.00 96.00; high dressing 98.00-104.00, low dressing ind 75.00

-70.00; high dressing 67.00-79.00. Lean (85-90% lean) 46.00 -57.00

BRED COWS: Medium and Large 2 2-8 yrs 1020-1355 lbs 1st to 3rd stage 675.00-1085.00 per head

COW & CALF PAIRS: Medium and Large 2 2-8 yrs 1100-1250 lbs with baby to 300 lb calves 1300.00-1475.00 per pair

EAST CENTRAL MISSOURI WEEKLY SUMMARY (Cuba, Vienna)

Receipts: 3852 Week ago: 1912 Year ago: 3114 Compared to last week, steers and heifers steady to 7.00 higher, several heifers 400-500 lbs 10.00 to 15.00 higher. Slaughter cows uneven from 4.00 lower to 2.00 higher.

<u>FEEDER STEERS:</u> Medium and Large 1		<u>FEEDER 1</u> Medium ai	
400-500 lbs. 500-600 lbs. 600-700 lbs. 700-800 lbs. 800-850 lbs.	210.00-232.00 190.00-222.00 172.00-198.00 168.00-181.00 166.50-176.00	500-600 lbs. 600-700 lbs. 700-800 lbs.	180.00-209.00 166.00-199.00 160.00-178.25 160.00-167.25

SLAUGHTER BULLS: Yield SLAUGHTER COWS: Breaking and Grade 1-2 1310-2255 lbs 89.50- Boning, (70-85% lean) 70.00-79.00;

104.00; low dressing 65.00-89.00 high dressing 78.00-87.00; low dress-ing 64.00-71.50. Lean (85-90%) 60.00-72.50

BRED COWS: Large 1-2 3 hd 2-8 yrs 930-1220 lbs 2nd stage 1000.00-1200.00 per head

Medium and COW & CALF PAIRS: Medium and Large 1-2 5-8 yrs 925-1085 lbs with 150-300 lb calves 1200.00-1460.00 per pair

NORTHWEST MISSOURI WEEKLY SUMMARY

(Tina)

Receipts: 2508 Week ago: 1883 Compared to last week, steers mostly steady with 600 and 700 lbs sharply higher. Heifers 2.00 to 4.00 higher. Slaughter cows not well tested.

	STEERS: nd Large 1	<u>FEEDER HEIFERS</u> : Medium and Large 1		
600-700 lbs. 700-800 lbs. 800-850 lbs. <u>SLAUGHTER</u> Grade 1-2 955 100.00, few low	200.00-227.00 195.00-217.50 181.00-196.00 170.00-183.00 174.50-179.25 <u>BULLS:</u> Yield	60 hd fancy 900 lbs <u>SLAUGHTER COW</u> Boning, (70-85% lea high dressing 70.00-8	173.00-186.50 170.00-185.50 167.00-177.00 155.00 165.50 <u>S:</u> Breaking and n) 62.50-77.00;	
Large 2 2-8yrs	: Medium and 965-995 lbs 2nd 50.00-860.00 per	90%) 48.00-57.00 COW & CALF PAIR	<u>S:</u> Scarce	

AFTERNOON NATIONAL SLAUGHTER CATTLE REVIEW 01/13/2023

So far for Friday in the Southern Plains and Nebraska negotiated cash trade has been slow to moderate with moderate demand. In the Southern Plains and Nebraska, compared to last week, the bulk of live purchase traded 1.00 lower at 156.00, a light test was note in Nebraska. In Nebraska, compared to the last dressed purchase market on Thursday, dressed traded steady from 250.00-252.00, with a light test. In the Western Cornbelt negotiated cash trade has been limited on light demand. Thursday was the last reported live purchase market with live from 157.00-159.00. Not enough dressed purchases for a market test. Last week dressed purchases traded at 252.00.

Negotiated Cash Sales:

Confirmed:	23,513	Week Ago:	13,602	Year Ago:	3,848
Week to date:	66,073	Week Ago:	67,839	Year Ago:	59,263

Live Basis	Steers	<u>Heifers</u>
Over 80% Choice	155.00-159.00, avg 156.51	156.00-157.00, avg 156.06
65-80% Choice	155.00-156.00, avg 155.85	155.00-156.00, avg 155.87
35-65% Choice	156.00	-
0-35% Choice	-	-
Total All Grades	155.00-159.00, avg 156.18	155.00-157.00, avg 156.02
Dressed Basis		
Over 80% Choice	250.00-252.00, avg 251.63	250.00-252.00, avg 250.57
65-80% Choice	250.00	250.00
35-65% Choice	250.00	-
0-35% Choice	-	-
Total All Grades	250.00-252.00, avg 251.47	250.00-252.00, avg` 250.52

WEEKLY COMMODITY FUTURES TRENDS

Compared to last week, Live Cattle 0.23 to 1.03 higher, Lean Hogs 0.20 to 2.38 lower, Feeder Cattle 1.45 to 2.78 lower and Aug 0.10 lower.

	Daily Futures Closes				
	Mon.	Tues.	Wed.	Thu.	Fri.
Cattle Feb Apr Jun Aug Oct	157.75 161.52 157.45 157.52 161.95	157.75 161.65 157.50 157.62 162.07	157.75 161.32 157.32 157.45 161.85	157.55 160.92 156.92 157.00 161.60	157.72 160.90 157.07 157.40 161.80
Lean Hogs Feb Apr May Jun Jul	80.80 90.80 97.75 106.45 107.90	79.80 89.52 96.22 105.30 106.90	79.30 88.40 95.65 104.25 105.80	78.75 87.17 95.10 103.87 106.05	78.65 87.27 95.15 103.87 105.77
Fdr Cat Jan Mar Apr May Aug	183.62 186.30 190.62 194.50 205.10	184.30 186.50 190.52 194.20 205.15	183.12 185.55 189.57 193.12 204.90	182.12 184.27 188.40 192.35 204.90	181.25 182.87 187.05 191.07 204.02
Milk Jan Feb Mar	19.70 19.15 18.71	19.53 19.10 18.67	19.58 19.29 18.63	19.52 18.78 18.40	19.46 18.59 18.29

WEEKLY COMMODITY GRAIN FUTURES TRENDS

Compared to last week, Soybeans 0.11 to 0.37 higher, Wheat steady to 0.04 lower, Corn 0.07 to 0.21 higher, KC Wheat 0.11 to 0.14 higher, Soybean Meal 1.50 to 9.90 higher, except March 1.30 lower.

	Daily Grain Futures Closes					
	Mon.	Tues.	Wed.	Thu.	Fri.	
Soybeans Jan Mar May Jul Aug	1503 1/2 1488 1/2 1493 1/2 1495 3/4 1472	1510 1485 1489 1/4 1491 1/2 1468	1515 1493 1496 1/2 1497 3/4 1470 3/4	1529 1/2 1518 1/2 1519 1/4 1518 1/2 1486 3/4	1538 1/4 1527 3/4 1527 1/4 1525 1489 3/4	
Wheat Mar Jul Sep Dec	741 1/2 750 755 1/4 763 1/4 776 1/2	731 739 1/2 744 1/4 752 1/2 766 1/4	740 748 1/4 752 1/4 760 1/4 773 3/4	742 3/4 750 3/4 754 1/4 762 775 3/4	743 3/4 752 753 3/4 760 3/4 774 3/4	
Corn Mar Jul Sep Dec	652 3/4 653 647 1/4 605 1/2 590 1/4	655 654 1/2 648 605 1/4 589 1/4	656 655 1/4 648 1/2 605 1/2 589 1/4	671 669 1/2 661 1/2 613 596	675 673 3/4 663 3/4 614 1/4 598 1/2	
KC Wheat Mar Jul Sep Dec	828 1/2 825 1/4 822 1/2 824 828 1/2	811 3/4 809 806 3/4 808 1/2 814	822 1/4 819 1/4 816 1/2 818 1/4 823 1/4	835 831 1/2 827 1/2 829 1/4 834 1/2	843 3/4 840 1/4 835 837 843 1/4	
SB Meal Jan Mar May Jul Aug	496.70 470.30 454.30 445.30 435.20	500.90 468.90 453.80 445.20 435.10	505.00 474.60 459.20 450.30 439.40	513.00 481.30 466.10 456.90 444.70	513.00 476.30 462.20 455.10 443.00	

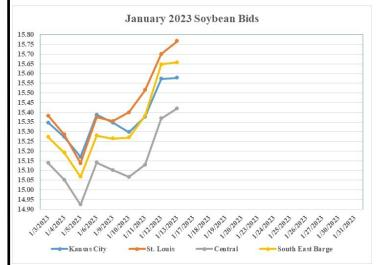
Daily Grain Futures Closes

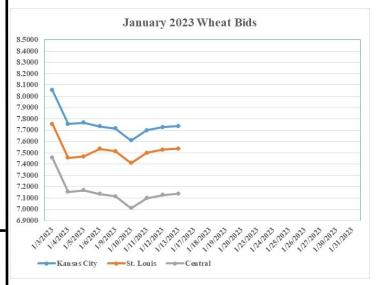
MISSOURI GRAIN WEEKLY TRENDS

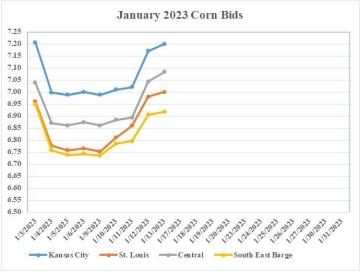
Compared to last week, Soybeans 0.06 to 0.43 higher, Wheat steady to 0.01 higher, Corn 0.19 to 0.25 higher, Sorghum 0.21 to 0.26 higher.

Area	#1 Soybeans	#2 Soft Wheat	#2 Corn	#2 Grain Sorghum
<u>Kansas City</u> Friday** Monday Tuesday Wednesday Thursday Friday	15.28-15.43 15.24-15.39 15.20-15.35 15.28-15.43 15.54-15.69 15.43-15.73	7.74 7.72 7.61 7.70 7.73 7.74	6.94-7.06 6.93-7.05 6.95-7.07 6.96-7.08 7.11-7.23 7.15-7.25	6.59 6.58 6.60 6.61 6.76 6.80
<u>St. Louis</u> Friday** Monday Tuesday Wednesday Thursday Friday	15.37-15.39 15.34-15.38 15.40 15.51-15.52 15.70-15.71 15.74-15.80	7.29-7.79 7.27-7.77 7.16-7.66 7.25-7.75 7.28-7.78 7.29-7.79	6.74-6.79 6.73-6.78 6.80-6.82 6.85-6.87 6.97-6.99 6.99-7.01	6.84 6.83 6.85 6.86 7.06 7.10
<u>Central</u> Friday** Monday Tuesday Wednesday Thursday Friday	$\begin{array}{c} 15.08\text{-}15.18\\ 15.04\text{-}15.14\\ 15.00\text{-}15.10\\ 15.08\text{-}15.18\\ 15.34\text{-}15.39\\ 15.36\text{-}15.48\end{array}$	7.04-7.24 7.02-7.22 6.91-7.11 7.00-7.20 7.03-7.23 7.04-7.24	$\begin{array}{c} 6.84\text{-}6.89\\ 6.83\text{-}6.88\\ 6.85\text{-}6.90\\ 6.86\text{-}6.91\\ 7.01\text{-}7.06\\ 7.05\text{-}7.10\end{array}$	
<u>S.E. MO</u> Friday** Monday Tuesday Wednesday Thursday Friday	15.22-15.35 15.21-15.31 15.21-15.30 15.29-15.45 15.57-15.74 15.58-15.78		$\begin{array}{c} 6.62\text{-}6.84\\ 6.68\text{-}6.81\\ 6.70\text{-}6.83\\ 6.71\text{-}6.84\\ 6.86\text{-}6.99\\ 6.85\text{-}6.97 \end{array}$	

MONTHLY GRAIN CROP







*Axis value ranges may be updated to reflect data points.

WHOLESALE FEEDSTUFFS PRICES 01/13/2023 (DOLLARS PER TON-BULK BASIS)							
Area	Area <u>Sovbean</u> <u>Hulls</u>		<u>Corn</u> <u>Gluten</u> <u>Pellets</u> 21%	<u>Wheat</u> <u>Middlings</u>			
Kansas City St. Louis	230.00 n/a	484.80 n/a	309.00 295.00	285.33 62.50			

(PRICES PER BUSHEL) *NEW CROP **PREVIOUS WEEK'S PRICES *Bids calculated using Kansas City, St. Louis, and St. Joseph bids

GRAIN STOCKS 01/12/23 Corn stored in all positions on December 1, 2022 totaled 10.8 billion bushels, down 7 percent from December 1, 2021. Of the total stocks, 6 75 billion bushels are transferred as a store of the total stocks. 6.75 billion bushels are stored on farms, down 7 percent from a year earlier. Off-farm stocks, at 4.06 billion bushels, are down 8 percent from a year ago. The September - November 2022 indicated disappearance is 4.30 billion bushels, compared with 4.67 billion bushels during the same period last year.

Soybeans stored in all positions on December 1, 2022 totaled 3.02 billion bushels, down 4 percent from December 1, 2021. Soybean stocks stored on farms totaled 1.48 billion bushels, down 3 percent from a year ago. Off-farm stocks, at 1.55 billion bushels, down 5 percent norm a year last December. Indicated disappearance for September - November 2022 totaled 1.53 billion bushels, down 4 percent from the same period a year earlier.

All wheat stored in all positions on December 1, 2022 totaled 1.28 billion bushels, down 7 percent from a year ago. On-farm stocks are estimated at 362 million bushels, up 32 percent from last December. Off -farm stocks, at 918 million bushels, ap 32 percent non nat December. On ago. The September - November 2022 indicated disappearance is 498 million bushels, 26 percent above the same period a year earlier.

WINTER WHEAT 01/12/2

White Winter, 3.73 million.

WASDE 01/12/23

OILSEEDS: U.S. oilseed production for 2022/23 is estimated at 126.0 million tons, down 2.0 million from the previous report on smaller soybean, sunflower, canola, and peanut crops. Soybean production is estimated at 4.276 billion bushels, down 69 million led by reductions for Missouri, Indiana, Illinois, and Kansas. Harvested area is estimated at 86.3 million acres, down 0.3 million from the previous report. Yield is estimated at 49.5 bushels per acre, down 0.6 bushels. The soybean ex-port forecast is reduced 55 million bushels to 2.0 billion, reflecting lower supplies, reduced import demand for China, and a higher export fore-cast for Brazil. With lower supplies only partly offset by reduced exports, ending stocks are projected at 210 million bushels, down 10 million from the previous forecast.

COARSE GRAINS: This month's 2022/23 U.S. corn outlook is for reduced production, food, seed, and industrial use (FSI), feed and residual use, exports, and ending stocks. Corn production is estimated at 13.730 billion bushels, down 200 million as an increase in yield is more than offset by a 1.6 million acre cut to harvested area. Total corn use is reduced 185 million bushels to 13.915 billion. Exports are reduced 150 million bushels to 1.925 billion, reflecting the slow pace of shipments through December, and the lowest level of outstanding sales as of early January since the 2019/20 marketing year. FSI use is lowered 10 million bushels, with reductions in corn used for starch and glucose and dex-trose. Feed and residual use is down 25 million bushels to 5.275 billion, based on indicated disappearance during the September-November quar-ter as reflected by the Grain Stocks report. With supply falling more than use, 2022/23 corn stocks are lowered 15 million bushels. The season-average corn price received by producers is unchanged at \$6.70 per bushel.

MISSOURI WEEKLY HAY SUMMARY 01/13/2023

Aside from a freak snow storm in the central part of the state early Thursday morning dropping a good 3 inches of heavy wet snow, weather conditions have been mild and temperatures have been above average on most days for the first week and a half of the New Year. Hay activity remains good, although livestock owners are counting bales and trying not to buy any more than they think they absolutely have to have to get through the remainder of feeding season. The supply of hay is light to moderate, demand is moderate, and prices mostly steady. The Missouri Department of Agriculture has a hay directory visit http://mda.mo.gov/ abd/haydirectory/ for listings of hay http://agebb.missouri.edu/haylst/ Alfalfa - Supreme 250.00-300.00, small square 10.00-15.00 per bale Alfalfa - Premium 180.00-250.00

Alfalfa - Good 150.00-180.00, small square 5.00-9.00 per bale

Alfalfa - Fair 125.00-150.00

Alfalfa/grass mix - Good/Premium small square 5.00-9.00 per bale Mixed grass - Good/Premium 125.00-175.00 Mixed grass - Fair/Good 100.00-150.00, small square 5.00-8.00 per bale

Mixed grass - Fair 50.00-85.00 per large round bale

Con stalk - 35.00 per round bale Wheat straw - 4.00-7.00 per small square bale

Please Note: The above volumes (tonnage, acres, and bales) listed on this USDA LPGMN report are for confirmed trades only, it does not include estimated volume (tonnage) for bids or offers to the trade. The current hay directory can be found at:

https://apps.mda.mo.gov/HayDirectory.

List your hay for sale at:

https://agmarketnews.mo.gov/hay-directory/hay-listing-online-form#no-back

MISSOURI WEEKLY SHEEP/GOAT AUCTION SUMMARY

01/16/2023

Receipts: 2809 Week Ago: 685 Last Year: 629

SHEEP: Feeder Lambs: Medium and Large 2 pkg 52 lbs 170.00. Hair Small and Medium 1-2 30-50 lbs 275.00-305.00, fancy 350.00. Small and Medium 2 40-55 lbs 227.50-262.50. Slaughter Lambs: Hair Choice and Prime 1-3 50-70 lbs 22730-20230. Shadghter 90 lbs 210.00-255.00, fancy 315.00. Choice 1-2 60-70 lbs 230.00-260.00; 70-90 lbs 177.00-215.00. Choice 1-3 50-70 lbs 220.00-257.50; 70-95 lbs 160.00-212.50.Ewes: Utility and Good 1-2 165-210 lbs 74.00-77.00. Utility 1-2 pkg 138 lbs 61.00. Hair Utility and Good 1-3 95-125 lbs 100.00-112.50. Replacement Ewes hair Small and Medium 1-2 1-2 yrs win 85-120 lbs 225.00-240.00 per head 2-4 yrs win 95-150 lbs 240.00-300.00 per head.

GOATS: Feeder Kids: Selection 2 30-40 lbs 252.00-310.00; 40-50 lbs 237.50-300.00. Selection 3 4-50 lbs 200.00-220.00. Slaughter Winter wheat seeded area for 2023 is expected to total 37.0 million Kids: Selection 1 50-75 lbs 280.00-310.00. Selection 2 50-80 lb 250.00-290.00; pkg 94 lbs 220.00. Does: Selection 1-2 73-125 la 250.00-290.00; pkg 94 lbs 220.00. Does: Selection 1-2 73-125 la 250.00-290.00; pkg 94 lbs 220.00. Does: Selection 1-2 73-125 la 250.00-290.00; pkg 94 lbs 220.00. Does: Selection 1-2 73-125 la 250.00-290.00; pkg 94 lbs 220.00. Does: Selection 1-2 73-125 la 250.00-290.00; pkg 94 lbs 220.00. Does: Selection 1-2 73-125 la 250.00-290.00; pkg 94 lbs 220.00. Does: Selection 1-2 73-125 la 250.00-290.00; pkg 94 lbs 220.00. Does: Selection 1-2 73-125 la 250.00-290.00; pkg 94 lbs 220.00. Does: Selection 1-2 73-125 la 250.00-290.00; pkg 94 lbs 220.00. Does: Selection 1-2 73-125 la 250.00-290.00; pkg 94 lbs 220.00. Does: Selection 1-2 73-125 la 250.00-290.00; pkg 94 lbs 220.00. Does: Selection 1-2 73-125 la 250.00-290.00; pkg 94 lbs 220.00. Does: Selection 1-2 73-125 la 250.00-290.00; pkg 94 lbs 220.00. Does: Selection 1-2 73-125 la 250.00-290.00; pkg 94 lbs 220.00. Does: Selection 1-2 73-125 la 250.00-290.00; pkg 94 lbs 220.00. Does: Selection 1-2 73-125 la 250.00-290.00; pkg 94 lbs 220.00. Does: Selection 1-2 73-125 la 250.00-290.00; pkg 94 lbs 220.00. Does: Selection 1-2 73-125 la 250.00-290.00; pkg 94 lbs 220.00] la 250.00] la 250.00 Kids: Selection 1 50-75 lbs 280.00-310.00. Selection 2 50-80 lbs 250.00-290.00; pkg 94 lbs 220.00. Does: Selection 1-2 73-125 lbs Wethers Selection 1-2 70-105 lbs 200.00-250.00. Replacement Does: Selection 1-2 1-4 yrs exposed or bred 70-96 lbs 140.00 per head.

> Explanatory Notes: Stage - Represents estimated lambing/kidding period (Open, Exp=exposed, Bred, Fall = Sep-Nov, Win = Dec-Feb, Spr = Mar-May, Sum=Jun-Aug; w/s = wooled and shorn; /hd= per head; All price CWT unless otherwise noted.

MISSOURI DROUGHT MONITOR 01/12/2023									
Date	None	<u>D0</u>	<u>D1</u>	<u>D2</u>	<u>D3</u>	<u>D4</u>			
01/10/23	41.44	49.68	7.27	1.61	0	0			
01/03/23	50.31	37.18	10.90	1.61	0	0			
01/11/22	62.89	36.68	0.43	0	0	0			

Reflects percentage of Missouri impacted by drought. D0 Abnormally Dry; D1 Moderate Drought; D2 Severe Drought; D3 Extreme Drought; D4 Exceptional Drought

TIONAL DIRECT DELIVERED FEEDER PIG REPORT 01/13/2023 Receipts: 117,092 Week ago: 91,714 Year Ago: 108,970 Early weaned pigs 5.00 per head higher, feeder pigs 3.00 per head higher. Early weaned pigs 10-12 lbs. basis: Cash 52,506 head 54.00-75.00, weighted average 68.30 Formula 54,986 head 48.00-72.00, weighted average 59.69 Feeder pigs 40 pounds basis: Cash 9,600 head 79.00-87.00, weighted average 81.81

NATIONAL DAILY DIRECT PRIOR DAY HOG REPORTS FOR 01/13/23

BARROWS AND GILTS (Carcass Basis): 5,535 head Base Carcass Price 67.00-74.50, weighted average 72.59

SOWS (Live Basis) : 7,169 head 300-500 lbs. 16.00-51.50 Over 500 lbs. 27.00-52.00

MISSOURI WEEKLY DIRECT SLAUGHTER CATTLE REPORT_01/13/2023

Weekly Receipts: 360 Week ago: 320 Year ago: 400 Trade as of Friday morning: trade is light as many producers are passing steady bids. Flat dressed sales steady and grid dressed sales steady.

LIVE STEERS & HEIFERS: DRESSED STEERS & HEIFERS: No sales reported 3 loads Fri 252.00 flat

GRADE AND WEIGHT (Grid): 3 loads Thu afternoon 260.00; 2 loads Fri 260.00

Click here for the current National Crop Progress Click here for the current Missouri Crop Progress