Weekly Market Summary

Published by: Missouri Department of Agriculture Ag Business Development Division Market News Program



Chris Chinn, Director
Jill Wood, Division Director
Tony Hancock, Editor
agmarketnews.mo.gov

http://www.ams.usda.gov/marketnews.htm

Michael L. Parson, Governor

Volume XLIII, Number 15 ♦ P.O. Box 630, Jefferson City, MO 65102 ♦ (573) 751-4211 ♦ Monday, April 17, 2023

MISSOURI WEEKLY FEEDER CATTLE WEIGHTEDAVERAGE REPORT

Receipts: 27,611 Week ago: 30,039 Year ago: 21,485
Steers and Heifers Medium and Large 1—Weighted average weights and prices

STEERS: Medium and Large 1

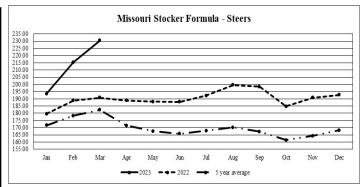
237 lbs.	284.78	424 lbs.	273.69	626 lbs.	231.13	826 lbs.	195.90	271 lbs.	262.71	475 lbs.	233.75	684 lbs.	206.68	862 lbs.	176.46
284 lbs.	279.48	471 lbs.	266.06	665 lbs.	224.87	880 lbs.	191.04	327 lbs.	252.24	521 lbs.	223.05	722 lbs.	203.13	910 lbs.	176.14
325 lbs.	282.65	526 lbs.	251.51	716 lbs.	214.19	914 lbs.	186.10	376 lbs.	246.95	577 lbs.	216.15	773 lbs.	186.10	968 lbs.	167.52
380 lbs.	275.42	569 lbs.	244.83	767 lbs.	207.07	957 lbs.	183.75	426 lbs.	236.72	620 lbs.	207.42	823 lbs.	179.30		

MISSOURI STEER (HEIFER) STOCKER FORMULA 04/17/2023 Monday's Missouri Stocker Formula consists of 5529 (5788) head with a weighted average weight of 526.10 (518.26) lbs. and a price value of 244.76 (218.02), 6.05 higher (5.92 higher) than last week.

This a rolling seven day calculated weighted value which combines all Feeder Steers reported by MDA/USDA Market News Service weighing from 400-649 lbs. in the Medium and Large 1 and Medium and Large 1 -2 frame and muscle classifications, including all comment cattle except Brahman X. Heifer values are in parentheses.

MISSOURI WEEKLY CATTLE AUCTION SUMMARY

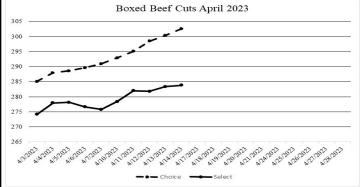
Compared to last week, feeders sold 5.00 to 10.00 higher, with some instances of 15.00 higher. The supply of feeders was moderate. For the second time in three weeks heifers outnumbered steers and bulls. The five biggest strings of the week were all heifers and all consisted of over 200 head each! Demand was good to very good. Spring field work got underway big time this week with a lot of tillage work and some planting being done. Fertilizer also got spread on many pastures and hayfields that hadn't been able to get across previously. Some stick out sales this week included 79 head of 640 lb. steers at Mid-Missouri Stockyards which sold for 230.75. New Cambria Livestock Auction sold 77 head of 716 lb. steers for 226.50. Mo-Kan Livestock Market sold 54 head of 832 lb. steers for 204.50. Out of several impressive heifer sales the draft that stood out most was 122 head of 719 lb. heifers at Joplin Regional Stockyards which sold at 215.00. Boxed beef cutouts continued to their sharp climb higher this week. Choice closed at 302.62, up 11.64 and select closed at 287.87, up 8.09 compared to last Friday. Negotiated feedlot sales as of Friday afternoon was near 85K head. Live sales were reported from 175.00 in the south to 186.00 in the north and dressed sales 285.00-290.00. This week trade once again set new all-time record high prices. The Missouri Stocker Formula consist of 5529 head with a weighted average weight of 526.10 lbs. and a price value of 244.76, 6.05 higher than last week. The steer/heifer spread is 26.74.



HEIFERS: Medium and Large 1

*Graph is updated the first Monday of each month.

NATIONAL BOXED BEEF CUTOUT/BOXED BEEF CUTS						
<u>DATE</u>	<u>CHOICE</u>	<u>SELECT</u>	TOTAL LOADS			
04/10/23	292.91	278.40	69			
04/11/23	295.10	282.04	88			
04/12/23	298.48	281.81	104			
04/13/23	300.42	283.38	97			
04/14/23	302.62	283.87	80			
5 Day Simple Average	295.58	280.28				



*Axis value ranges may be updated to reflect data points

WEEKLY LIVESTOCK SLAUGHTER 04/15/23							
<u>CATTLE</u> <u>HOGS</u> <u>SHEEP</u>							
Week to Date:	613,000	2,438,000	34,000				
Last Week:	603,000	2,370,000	34,000				
Last Year:	638,000	2,346,000	39,000				

The Weekly Market Summary, as well as historical summaries, are available on our website https://agmarketnews.mo.gov/summaries
Market News Hotline: 1-573-522-9244

SOUTHWEST MISSOURI WEEKLY SUMMARY
(Joplin and Springfield)
Receipts: 12,198 Week ago: 12,872 Year ago: 9,718
Compared to last week, steers and heifers 4.00 to 8.00 higher, spots 12.00 higher. Slaughter cows and bulls steady to 5.00 higher.

FEEDER ST Medium and		<u>FEEDER HEIFERS:</u> Medium and Large 1			
300-400 lbs. 400-500 lbs. 500-600 lbs. 600-700 lbs. 700-800 lbs. 800-900 lbs. 900-1000 lbs.	258.00-315.00 252.50-310.00 231.00-273.00 212.00-238.00 200.00-213.00 189.00-206.00 183.75-192.00	400-500 lbs. 500-600 lbs. 600-700 lbs. 700-800 lbs. 800-850 lbs.	226.00-282.00 217.00-243.00 199.00-232.00 182.00-215.00 177.50-215.00 165.00-185.50 169.00		

FEEDER HOLSTEIN STEERS Large 3

200 250 11-	140 00 147 00	100.0
300-350 lbs.	140.00-147.00	
400-500 lbs.	150.00-171.00	87.00
500-600 lbs.	150.00-178.00	90.00
600-700 lbs.	142.00-147.00	SLAI
700-800 lbs.	140.00-154.50	Grade
800-900 lbs.	130.00-154.25	-117.
900-950 lbs.	153.00-155.25	132.5
1000-1050 lbs.	130.00-148.25	100.0
		100.0

BRED COWS: Medium and Large 1 2-8 yrs 1007-1735 lbs 2nd to 3rd stage 1600.00-1875.00, 1st stage 1400.00-1525.00. Medium and 1925.00-2625.00; 2-8 yrs 1374-Large 1-2 2-8 yrs 920-1480 lbs 2nd 1910 lbs rebred 1st to 2nd stage to 3rd stage 1200.00-1575.00, 1st with >300 lb calves 2350.00-

yrs 1073-1208 lbs 2nd to 3rd stage >300 lb calves 1600.00-1950.00 1750.00-1800.00 per head

SLAUGHTER COWS: Breaking and Boning (70-85% lean) 85.00-00, high dressing 97.50-00; low dressing 81.00-0. Lean (85-90%) 75.00-

<u>UGHTER BULLS:</u> Yield le 1-2 1210-2395 lbs. 100.00 .00; high dressing 114.00low dressing 80.00-

to 3rd stage 1200.00-15/5.00, 1st with >300 lb calves 2350.00-to 2nd stage 900.00-1350.00 per 3200.00 per pair. Medium and head Large 1-2 2-8 yrs 918-1740 lbs BRED HEIFERS: Medium and with <150 to >300 lb calves Large 1 <2 yrs 981-1040 lbs 2nd 1200.00-1900.00; 2-8 yrs 1160-to 3rd stage 1550.00-1725.00; 2-4 1530 rebred 1st stage with 150per pair

SOUTH CENTRAL MISSOURI WEEKLY SUMMARY

(West Plains, Phillipsburg)

Receipts: 5,145 Week ago: 3,842 Year Ago: 3,652 Compared to last week, early week feeder calves 6.00 to 12.00 higher, yearlings 4.00 to 6.00 higher and late week steers uneven from 6.00 lower to 4.00 higher and heifers steady spots 4.00 to 8.00 higher under 425 lbs. Slaughter cows and bulls steady to 6.00 higher.

FEEDER S	IEEKS:	FEEDER HEIFERS:			
Medium and	d Large 1	Medium and Large 1			
300-400 lbs.	262.50-292.00		230.00-255.00		
400-500 lbs.	252.50-285.00	400-500 lbs.	220.00-249.00		
500-600 lbs.	235.00-266.00	500-600 lbs.	210.00-231.00		
600-700 lbs.	200.00-248.00	600-700 lbs.	189.00-218.00		
700-800 lbs.	179.00-208.00	700-800 lbs.	182.50-199.00		
0.50.000.11	107 00 100 00				

187.00-188.00

FEEDER HOLSTEIN STEERS Large 3

850-900 lbs.

EEEDED CTEEDC.

Scarce Scarce

BRED COWS: Medium and Large COW & CALF PAIRS: Medium 1 few 2-8 yrs 1305-1550 lbs and Large 1-2 2-8 yrs 1315-1367 lbs with 150-300 lb calves Large 1-2 2-8 yrs 1060-1395 lbs 1725-00-1825-00; 2-8 yrs 1215-1367 1 few 2-8 yrs 1305-1550 lbs and 1435.00-1650.00. Medium and lbs Large 1-2 2-8 yrs 1060-1395 lbs 1725 1st to 3rd stage 1100.00-1450.00 ner head

BRED HEIFERS: Medium and Large 1 7 hd <2 yrs 925 lbs 3rd stage 1450.00. Medium and Large 1-2 <2 yrs 875-920 lbs 1st to 3rd stage 900.00-1000.00 per head

SLAUGHTER COWS: Breaking and Boning (70-85% lean) 85.00-100.00, high dressing 96.00-109.00; low dressing 68.00-88.00. Lean (85-90%) 72.00-88.00

EEEDED HEIEEDC.

SLAUGHTER BULLS: Yield Grade 1-2 1162-2375 lbs. 100.00-119.00; high dressing 113.50-134.00; low dressing 75.00-104.00

1275 lbs rebred 1st to 2nd stage with 150 lb to >300 lb calves 2150.00-2250.00 per pair

WEST CENTRAL MISSOURI WEEKLY SUMMARY

(Kingsville, Windsor, Butler)
Receipts: 5,629 Week ago: 4,832 Year ago: 4,431
Compared to last week, steers and heifers 5.00 to 12.00 higher, spots 15.00 to 20.00 higher on calves. Slaughter cows steady to 4.00 higher.

FEEDER STEERS:	FEEDER HEIFERS:
Medium and Large 1	Medium and Large 1

400-500 lbs.	248.50	296.00	400-500 lbs.	220.	.00-2	262.50
500-600 lbs.	233.00-	275.00	500-600 lbs.	204.	50-2	242.50
600-700 lbs.	222.50-	253.00	600-700 lbs.	202.	50-2	217.25
700-800 lbs.	201.50-	-223.50	700-800 lbs.	192.	00-2	00.802
800-900 lbs.	184.50-	204.50	800-900 lbs.	173.	50-1	74.50
ar				~~****	_	

 SLAUGHTER
 BULLS:
 Yield
 SLAUGHTER COWS:
 Breaking

 Grade 1-2
 1210-2410 lbs
 112.00 and Boning (70-85% lean) 88.00

 126.00;
 high dressing
 127.00 105.50, high dressing
 97.50

 132.50;
 low dressing
 102.50 114.00; low dressing 78.50-93.00.
 Lean (85-90%) 80.00-92.00

BRED COWS: Medium and Large 1-2 5-8 yrs 1025-1425 lbs 2nd to and Large 1-2 2-8 yrs 1000-1300 3rd stage 1275.00-1500.00 per lbs with 150-300 lb calves 1600.00 head

-1825.00 per pair

NORTHEAST MISSOURI WEEKLY SUMMARY

(Bowling Green, Kingdom City, Palmyra)

Receipts: 4,273 Week ago: 6,104 Year ago: 5,005

Compared to last week, steers under 600 lbs 5.00 to 10.00 higher, 600700 lbs firm to 5.00 higher, 700-800 lbs higher undertone. Heifers 400-500 lbs 5.00 to 10.00 higher, spots 15.00 higher, over 500 lbs steady to firm. Slaughter cows steady.

FÉEDER STEERS:		FEEDER HEIFERS:
Medium and Large 1	į	Medium and Large 1

300-400 lbs.	269.00-284.00	300-400 lbs.	240.00-262.50
400-500 lbs.	233.00-280.00	400-500 lbs.	205.00-257.00
500-600 lbs.	227.00-263.50	500-600 lbs.	207.00-229.00
600-700 lbs.	213.00-237.00	600-700 lbs.	200.50-214.00
700-750 lbs.	196.75-219.50	700-800 lbs.	185.00-189.50
800-900 lbs.	187.75-194.50	800-900 lbs.	176.75-179.75
Pkg 906 lbs.	190.50	58 hd 910 lbs.	177.00

SLAUGHTER BULLS: Yield SLAUGHTER COWS: Breaking Grade 1-2 1385-2390 lbs 111.00- and Boning, (70-85% lean) 90.50-137.50, dressing 83.50low 110.00.

SLAUGHTER STEERS: Choice 2 -3 179.00-182.00. Select and Choice 1-3 169.00-175.50.

128.00; high dressing 122.00- 99.00; high dressing 97.50-110.00; low dressing 81.00-91.00. Lean (85 -90%) 80.50-90.00

> <u>SLAUGHTER HEIFERS</u>: Choice 2-3 173.50-176.50. Select and Choice 1-3 170.00-175.00. Select 1 -2 168.00-169.00.

1-2 5-8 yrs 1263-1513 lbs 2nd to 3rd stage 1400.00-1825.00 per head

BRED COWS: Medium and Large COW/CALF PAIRS: Medium and Large 1-2 2-8 yrs 1050-1250 lbs rebred 1st to 2nn stage with <150 to 300 lb calves 2100.00-2325.00 per pair

NORTH CENTRAL MISSOURI WEEKLY SUMMARY

(Macon, Unionville, Green City, New Cambria) Receipts: 2,447 Week ago: 4,281 Year ago: 3,948 Compared to two weeks ago, steers and heifers 6.00 to 12.00 higher, spots 15.00 to 20.00 higher. Slaughter cows steady to 2.00 higher.

*Some sale barns on a bi-weekly schedule and may not have a sale each week.

<u>FEEDER</u>	STEERS:	<u>FEEDER HEIFERS</u> :		
Medium a	and Large 1	Medium and Large 1		
400-500 lbs.	254.50-280.00		221.00-244.00	
500-600 lbs.	240.50-261.00		205.00-236.00	
600-700 lbs.	220.00-242.25	600-700 lbs.	201.50-223.50	
700-800 lbs.	208.75-2265.0	700-750 lbs.	198.50-210.50	
16 hd 851 lbs.	200.00			
SLAUGHTER	BULLS: Yield	SLAUGHTER	COWS: Breaking	
Grade 1-2 1450	-2080 lbs 106.00-	and Boning, (7	0-85% lean) 85.00-	
118.50 counte	high dressing	102 50· high	dressing 100 00-	

89.00

BRED COWS: Scarce

118.00-118.50.

COW & CALF PAIRS: Scarce

107.50. Lean (85-90%) 74.50-

SOUTHEAST MISSOURI WEEKLY SUMMARY

(Jackson and Farmington)

Receipts: 1,399 Week ago: 1,751 Year ago: 1,190 Compared to last week, steers and heifers 1.00 to 8.00 higher, with 300-400 lb steers and heifers 12.00 to 20.00 higher. Slaughter cows and bulls 2.00 to 3.00 higher.

FEEDER STEERS: FEEDER HEIFERS: Medium and Large 1 Medium and Large 1

300-400 lbs.	227.00-267.00	300-400 lbs.	210.00-251.00
400-500 lbs.	226.00-265.00	400-500 lbs.	214.00-237.00
500-600 lbs.	217.00-257.00	500-600 lbs.	195.00-227.00
600-700 lbs.	189.00-211.00	600-650 lbs.	180.00-199.00
700-800 lbs.	175.00-205.00	700-800 lbs.	170.00-181.00
800-900 lbs.	174.00-176.00		

Grade 1-2 107.00; high dressing 109.00-

R BULLS: Yield SLAUGHTER COWS: DICARNING 990-2160 lbs. 88.00- and Boning (75-85% lean) 79.50 -90.00; high dressing 88.00-102.00. Lean (85-90% lean) 65.00-75.00

<u>BRED COWS</u>: Medium and Large <u>COW & CALF PAIRS</u>: 2-8 yrs 2 2-8 yrs 1005-1620 lbs 1st to 3rd 1000-1450 lbs with 150-300 lb stage 935.00-1600.00; >8 yrs 1110- calves 1750.00-1950.00; >8 yrs 1330 lbs 2nd to 3rd stage 1000.00-1100.00 per head

1150-1350 lbs with <150 to 300 lb calves 1250.00-1750.00 per pair

EAST CENTRAL MISSOURI WEEKLY SUMMARY

(Cuba, Vienna)

Week ago: 1,999 Year ago: 2,192 Receipts: 2,482 Compared to last week, steers 4.00 to 10.00 higher and heifers 6.00 to 18.00 higher. Slaughter cows steady to 2.00 higher.

FEEDER STEERS: <u>FEEDER HEIFERS:</u> Medium and Large 1 Medium and Large 1

300-400 lbs.	260.00-289.00	300-400 lbs.	234.00-257.00
400-500 lbs.	251.00-286.00	400-500 lbs.	234.00-259.00
500-600 lbs.	236.00-268.00	500-600 lbs.	210.00-246.00
600-700 lbs.	205.00-240.00	600-650 lbs.	202.00-221.00
700-750 lbs.	208.50-224.50	700-750 lbs.	179.50-185.00
		!	

dressing 96.00-103.50

SLAUGHTER BULLS: Yield SLAUGHTER COWS: Breaking and Grade 1-2 1415-2050 lbs Boning, (70-85% lean) 92.00-102.00; 113.00-118.00; high dressing high dressing 98.00-107.50; low 122.00-132.00; couple low dressing 85.50-92.00. Lean (85-90%) 82.00-92.00

1st to 3rd stage 1200.00-1525.00 per head

BRED COWS: Medium and Large 1-2 2-8 yrs 950-1425 lbs Large 1-2 750-1120 lbs with <150 to 300 lb calves 1450.00-1725.00 per

NORTHWEST MISSOURI WEEKLY SUMMARY

(Tina) w/e 04/07/23

Receipts: 1,501 Two Weeks ago: 1,791

Compared to two weeks ago, steers and heifers 5.00 to 10.00 higher, spots as much as 20.00 higher, with that full advance on 550-650 lb heifers. Slaughter cows 1.00 to 3.00 higher.

FEEDER STEERS: FEEDER HEIFERS: Medium and Large 1 Medium and Large 1

14 hd 388 lbs.	266.00	350-400 lbs.	228.00-237.00
400-500 lbs.	240.00-263.00	400-500 lbs.	217.00-230.00
500-600 lbs.	229.00-247.00	500-600 lbs.	208.50-228.50
600-700 lbs.	211.00-224.50	600-700 lbs.	195.00-207.25
700-750 lbs	191 00-207 00	•	

BULLS: SLAUGHTER Grade 1-2 1400-2050 lbs 110.00- and Boning, (70-85% lean) 83.50-

Yield SLAUGHTER COWS: Breaking 105.50; high dressing 101.00-107.00. Lean (85-90%) 75.00-87.00.

BRED COWS: Scarce COW & CALF PAIRS: Scarce

AFTERNOON NATIONAL SLAUGHTER CATTLE REVIEW

Thus far for Friday in Nebraska negotiated cash trading has been limited on light demand. In the Southern Plains and Western Cornbelt negotiated cash trading has been mostly inactive with light demand. Not enough purchases in any region for a full market trend. The most recent reported market was on Thursday in all regions. In the Southern Plains live purchases traded at 175.00. In Nebraska live and dressed purchases traded from 182.00-186.00 and at 290.00, respectively. In the Western Cornbelt live and dressed purchases traded from 180.00-184.00 and at 290.00, respectively.

Negotiated Cash Sales:						
Confirmed:	2,820	Week Ago:	1,221		Year Ago:	554
Week to date:	84,555	Week Ago:	102,05	52	Year Ago:	96,553
Live Basis		Steers			Heifers	
Over 80% Choice	ce 182	.00-184.00, avg	184.84		183.00	
65-80% Choice	9	-			-	
35-65% Choice	9	-		-		
0-35% Choice		-		-		
Total All Grade	es 182	182.00-184.00, avg 184.82		183.00		
<u>Dressed Basis</u>	Dressed Basis					
Over 80% Choice		290.00		290.00		
65-80% Choice	e	-		-		
35-65% Choice	e	=		-		
0-35% Choice		-		-		_
Total All Grade	es	290.00	290.00		290.00	

All Beef Type Steers/Heifers	Head	Avg Wt	Price Range	Wtd Avg
Live FOB	1229	1496.3	170.00-184.00	180.96
Live Del	-	-	-	-
Dressed Del	1508	899.7	280.00-290.00	289.76
Dressed FOB	40	794	284.00	284.00

WEEKLY COMMODITY FUTURES TRENDS

Compared to last week, Live Cattle Apr 3.68 higher and others 0.37 to 0.62 higher, Lean Hogs 1.30 to 2.40 lower, Feeder Cattle 0.78 to 2.75 higher.

Daily Futures Closes					
	Mon.	Tues.	Wed.	Thu.	Fri.
Cattle Apr Jun Aug Oct Dec	171.37 163.70 162.90 166.52 171.20	172.30 163.95 163.25 167.07 171.80	174.27 164.85 163.97 167.80 172.22	175.50 164.50 163.25 166.97 171.55	174.75 163.72 162.70 166.60 171.27
Lean Hogs Apr May Jun Jul Aug	73.37 82.85 89.15 92.15 92.95	73.05 82.37 87.85 90.75 91.75	72.30 81.52 87.55 90.27 91.27	71.60 79.95 85.65 88.52 89.75	71.75 80.45 86.87 89.65 90.52
Fdr Cat Apr May Aug Sep Oct	200.92 205.62 223.00 226.02 227.95	202.10 207.82 224.35 227.62 229.75	202.22 208.57 225.75 229.30 231.55	202.67 207.80 224.97 228.72 231.05	203.40 207.90 223.95 227.60 229.95
Milk Apr May Jun	18.66 17.77 17.98	18.62 17.91 18.15	18.66 18.24 18.83	18.68 17.95 18.19	18.62 17.69 17.99

WEEKLY COMMODITY GRAIN FUTURES TRENDS

Compared to last week, Soybeans uneven from 0.09 lower to 0.07 higher, Wheat uneven from 0.04 lower to 0.06 higher, Corn May and Jul 0.15 to 0.22 higher, others 0.03 higher, KC Wheat 0.13 to 0.17 higher, Soybean Meal 2.10 to 7.10 higher, except Oct 0.40 lower.

Daily Grain Futures Closes

	Mon.	Tues.	Wed.	Thu.	Fri.
Soybeans May Jul Aug Sep Nov	1487 1/4 1461 3/4 1412 1/2 1337 1309 3/4	1497 1/4 1471 1/4 1421 1/4 1343 3/4 1314 1/4	1504 1/4 1472 1/4 1420 1/2 1339 1/2 1307 3/4	1501 1473 1/4 1423 3/4 1344 1/2 1312 1/2	1500 1/2 1467 1/4 1415 1/2 1334 1/2 1301 1/2
Wheat May Jul Sep Dec Mar	678 1/2 690 3/4 703 721 1/2 733 1/4	674 684 695 1/2 712 1/4 723 1/4	679 1/2 687 698 713 3/4 724	667 676 686 1/4 702 3/4 712 3/4	682 1/2 692 1/2 702 717 3/4 727 1/2
Corn May Jul Sep Dec Mar	654 630 1/2 570 1/4 562 3/4 570 1/4	651 627 3/4 567 1/4 559 1/4 567	656 627 3/4 562 1/2 555 1/2 564	652 1/4 625 1/2 561 553 3/4 562	666 1/4 635 3/4 567 3/4 560 568 1/4
KC Wheat May Jul Sep Dec Mar	876 858 1/4 854 1/4 855 3/4 854 1/4	868 1/4 850 846 1/4 847 1/2 846	863 1/2 846 1/4 843 1/4 845 843 1/4	845 1/4 831 1/4 827 1/2 828 1/4 826 1/4	878 3/4 863 1/4 857 3/4 857 1/4 855 1/4
SB Meal May Jul Aug Sep Oct	450.70 448.10 439.50 426.90 415.70	457.80 455.00 445.50 431.70 419.40	460.20 457.40 447.10 432.70 420.20	463.60 460.90 450.10 434.20 419.70	459.70 456.80 446.50 430.40 416.70

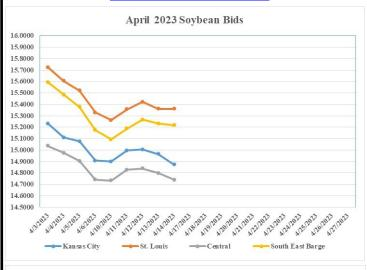
MISSOURI GRAIN WEEKLY TRENDS

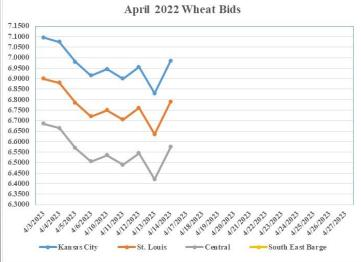
Compared to last Thursday, Soybeans 0.10 lower to 0.05 higher, Wheat 0.07 to 0.08 higher, Corn 0.13 to 0.22 higher, Sorghum 0.08 to 0.28 higher.

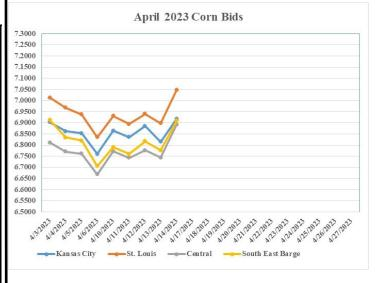
higher.				
Area	#1 Soybeans	#2 Soft Wheat	#2 Corn	#2 Grain Sorghum
Kansas City Friday** Monday Tuesday Wednesday Thursday Friday	Holiday 14.77-14.97 14.86-15.06 14.87-15.07 14.88-15.08 14.72-15.02	6.95 6.90 6.96 6.83 6.99	6.79-6.94 6.76-6.91 6.81-6.96 6.76-6.88 6.86-6.98	6.89 6.86 6.91 6.76 6.86
St. Louis Friday** Monday Tuesday Wednesday Thursday Friday	Holiday 15.25-15.27 15.35-15.36 15.42 15.35-15.37 15.35-15.38	6.69-6.82 6.64-6.77 6.70-6.83 6.57-6.70 6.73-6.86	6.92-6.94 6.89-6.90 6.94 6.89-6.90 7.04-7.05	7.29 7.26 7.31 6.27 7.41
Central Friday** Monday Tuesday Wednesday Thursday Friday	Holiday 14.67-14.77 14.76-14.86 14.77-14.87 14.73-14.88 14.67-14.82	6.54 6.49 6.55 6.42 6.58	6.74-6.79 6.71-6.76 6.71-6.81 6.69-6.77 6.86-6.91	
S.E. MO Friday** Monday Tuesday Wednesday Thursday Friday	Holiday 15.02-15.22 15.12-15.32 15.19-15.39 15.16-15.36 15.16-15.33		6.74-6.89 6.71-6.86 6.76-6.91 6.72-6.87 6.86-6.98	

(PRICES PER BUSHEL) *NEW CROP **PREVIOUS WEEK'S PRICES *Bids calculated using Kansas City, St. Louis, and St. Joseph bids

MONTHLY GRAIN CROP







*Axis value ranges may be updated to reflect data points.

WHOLESALE FEEDSTUFFS PRICES (DOLLARS PER TON-BULK BASIS)					
Area Soybean Meal 46.5-48% Corn Gluten Pellets Middlings					
Kansas City St. Louis	183.33 n/a	455.70 n/a	291.00 256.67	160.00 152.50	

WORLD AGRICULTURAL SUPPLY AND DEMAND EST WHEAT: The outlook for 2022/23 U.S. wheat this month is for slightly higher supplies, reduced domestic use, unchanged exports, and increased ending stocks. Supplies are raised 5 million bushels on higher imports, based on the pace of Census imports reported to date. Domestic use is lowered 25 million bushels on reduced feed and residual use, which is decreased to 55 million. The downward revision is based on the implied disappearance for the second and third quarters indicated in the NASS Grain Stocks report. Wheat exports remain at 775 million bushels but there are offsetting by-class changes for White and Hard Red Spring exports. Projected 2022/23 ending stocks are raised 30 million bushels to 598 million but are still 14 percent below last year. The 2022/23 season-average farm price is forecast \$0.10 per bushel lower at \$8.90, based on NASS prices reported to date and expectations for cash prices for the remainder of 2022/23.

COARSE GRAINS: This month's 2022/23 U.S. corn outlook is for reductions to imports and food, seed, and industrial (FSI) use, with unchanged ending stocks. Corn imports are lowered 10 million bushels based on observed trade to date. Feed and residual use is unchanged at 5.275 billion based on indicated disappearance during the December-February quarter. FSI is lowered 10 million bushels reflecting cuts to corn used for glucose and dextrose and starch. With supply and use falling by the same amount, ending stocks are unchanged at 1.342 billion bushels. The season-average farm price is unchanged at \$6.60 per bush-

OILSEEDS: U.S. soybean supply and use forecasts for 2022/23 are unchanged relative to last month. Soybean and soybean meal prices are also unchanged. The soybean oil price is projected at 64.0 cents per pound, down 2 cents.

MISSOURI CROP PROGRESS 04/09/23

There were 5.0 days suitable for fieldwork during the week ending April 9, 2023. Temperatures last week averaged 54.4 degrees, 3.7 degrees above normal. Precipitation averaged 0.36 inches, 0.31 inches below normal. Topsoil moisture supply rated 1 percent very short, 6 percent short, 87 percent adequate, and 6 percent surplus. Subsoil moisture supply rated 2 percent very short, 11 percent short, 79 percent adequate, and 8 percent surplus. Corn planted was 7 percent complete, compared to the 5-year average of 3 percent. Rice planted was 1 percent complete, compared to the 5-year average of 4 percent. Winter wheat condition rated 1 percent very poor, 2 percent poor, 24 percent fair, 67 percent good, and 6 percent excellent.

	Week Ending				
	4/9/23	4/2/23	2018-2022 Average		
Corn Planted	7	-	1	3	
Rice Planted	1	-	1	4	

Winter Wheat Condition (percent)						
Date	Very Poor	Poor	Fair	Good	Excellent	
4/9/23	1	2	24	67	6	
4/2/23	1	2	22	73	2	
4/9/22	1	3	39	50	7	

MISSOURI WEEKLY HAY SUMMARY 04/13/23

Long days and short nights seemed to be the theme for this week. Farmers all across the state were very busy. Fertilizer buggies and anhydrous tanks were hard to get as everyone is rolling now. Corn planning is underway with many farmers working into the late hours as the weather is about as perfect as one can ask for. The supply of hay is light, demand is light to moderate and prices are steady. The Missouri Department of Agriculture has a hay directory visit http://mda.mo.gov/abd/haydirectory/ for listings of hay http://agebb.missouri.edu/haylst/

Alfalfa - Supreme 250.00-300.00, small square 10.00-15.00 per bale

Alfalfa - Premium 180.00-250.00

Alfalfa - Good 150.00-180.00, small square 5.00-9.00 per bale

Alfalfa - Fair 125.00-150.00

Alfalfa/grass mix - Good/Premium small square 5.00-9.00 per bale

Mixed grass - Good/Premium 125.00-175.00

Mixed grass - Fair/Good 100.00-150.00, small square 5.00-8.00 per bale

Mixed grass - Fair 50.00-100.00 per large round bale Corn stalk - 35.00-55.00 per round bale Wheat straw - 4.00-7.00 per small square bale

Please Note: The above volumes (tonnage, acres, and bales) listed on this USDA LPGMN report are for confirmed trades only, it does not include estimated volume (tonnage) for bids or offers to the trade. The current hay directory can be found at: Hay Directory

List your hay for sale at: <u>Hay Listing Online Form</u>
Explanation of Hay Quality Guidelines: <u>Hay Quality Designation Guidelines</u> Glossary of Terms: Livestock, Poultry, and Grain Hay Terms

MISSOURI WEEKLY SHEEP/GOAT AUCTION SUMMARY

Receipts: 565 Week Ago: 3,141 Last Year: 789

SHEEP: Feeder lambs Small and Medium 1-2 30-40 lbs hair 255.00-280.00.

Slaughter lambs Choice and Prime wooled pkg 57 lbs 257.50. Choice 1-2 wooled pkg 58 lbs 225.00; pkg 95 lbs 175.00. Choice and Prime 1-3 hair 40-90 lbs 235.00-265.00. Choice 1-2 hair 40-60 lbs 230.00-235.00; 60-90 lbs 200.00-225.00. Slaughter ewes Utility and Good 1-2 125-155 lbs 76.00-95.00. Utility 1-2 115-175 lbs 57.50-70.00. Cull 1 pkg 72 lbs 41.00.

Replacement ewes Medium 1-2 hair 9 hd 1-2 yrs 76 lbs exp 250.00/hd; 4-6 yrs 128 lbs exp 150.00 /hd.

GOATS: Feeder kids Selection 1 pkg 31 lbs 345.00.

Slaughter kids Selection 1 40-60 lbs 320.00-325.00. Selection 1-2 65-75 lbs 280.00-285.00. Selection 2 pkg 40 lbs 245.00; pkg 63 lbs 245.00.

Replacement nannies/does Selection 1-2 7 hd 1-2 yrs 82 lbs exp 205.00/

Explanatory Notes: Stage - Represents estimated lambing/kidding period (Open, Exp=exposed, Bred, Fall = Sep-Nov, Win = Dec-Feb, Spr = Mar-May, Sum=Jun-Aug; w/s = wooled and shorn; /hd= per head; /fam=per family All price CWT unless otherwise noted.

MISSOURI DROUGHT MONITOR							
<u>Date</u>	None	<u>D0</u>	<u>D1</u>	<u>D2</u>	<u>D3</u>	<u>D4</u>	
04/11/23	91.14	7.07	1.58	0.21	0	0	
04/04/23	91.14	7.08	1.58	0.21	0	0	
04/12/22	99.99	0.01	0	0	0	0	

Reflects percentage of Missouri impacted by drought. D0 Abnormally Dry; D1 Moderate Drought; D2 Severe Drought; D3 Extreme Drought; D4 Exceptional Drought

NATIONAL DIRECT DELIVERED FEEDER PIG REPORT 04/14/23 Receipts: 119,688 Week ago: 75,273 Year Ago: 73,872

Early weaned pigs 5.00/hd lower. Feeder pigs 1.00/hd lower. Early weaned pigs 10-12 lbs. basis: Cash 76,169 head 10.00-38.00, weighted average 23.11.

Formula 29,914 head 32.03-47.31, weighted average 37.26 Feeder pigs 40 pounds basis: Cash 13,605 head 53.00-77.00, weighted average 71.32.

NATIONAL DAILY DIRECT PRIOR DAY HOG REPORTS FOR 04/17/23

BARROWS AND GILTS (Carcass Basis): 4,237 head Base Carcass Price 62.00-72.00, weighted average 68.75

SOWS (Live Basis): 6,539 head 300-500 lbs. 20.00-62.00 Over 500 lbs. 26.00-65.50

MISSOURI WEEKLY DIRECT SLAUGHTER CATTLE REPORT 04/14/23

Weekly Receipts: 600 Week ago: 560 Year ago: 460 Trade as of Friday morning: trade is light to moderate with flat dressed sales 10.00 to 15.00 higher and grid dressed 16.00 higher.

LIVE STEERS & HEIFERS: No sales reported

DRESSED STEERS & HEIFERS: 9 loads Thu flat 285.00-290.00

GRADE AND WEIGHT (Grid): 6 loads Thu 298.00

Click here for the current National Crop Progress Click here for the current Missouri Crop Progress