Weekly Market Summary

Published by: Missouri Department of Agriculture Ag Business Development Division Market News Program



Chris Chinn, Director
Jill Wood, Division Director
Tony Hancock, Editor
agmarketnews.mo.gov
http://www.ams.usda.gov/marketnews.htm

Michael L. Parson, Governor

Volume XLIII, Number 20 ♦ P.O. Box 630, Jefferson City, MO 65102 ♦ (573) 751-4211 ♦ Monday, May 22, 2023

MISSOURI WEEKLY FEEDER CATTLE WEIGHTEDAVERAGE REPORT

Receipts: 35,266 Week ago: 35,718 Year ago: 28,976 Steers and Heifers Medium and Large 1—Weighted average weights and prices

STEERS: Medium and Large 1

279 lbs. 273.76 474 lbs. 270.60	669 lbs. 229.45	871 lbs. 203.90 325 lbs. 250.02	522 lbs. 229.61	725 lbs. 203.70	911 lbs. 169.60
328 lbs. 288.13 524 lbs. 263.12	728 lbs. 214.00	926 lbs. 194.58 379 lbs. 244.12	570 lbs. 224.55	780 lbs. 191.64	
376 lbs. 281.45 574 lbs. 254.18	769 lbs. 211.89	988 lbs. 182.50 426 lbs. 241.44	621 lbs. 213.91	815 lbs. 186.85	
424 lbs. 274.34 622 lbs. 239.00	821 lbs. 205.94	1056 lbs. 176.00 474 lbs. 238.89	663 lbs. 210.06	878 lbs. 178.91	

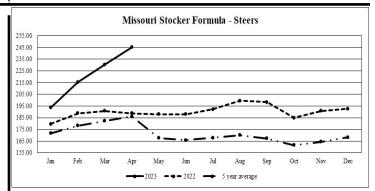
MISSOURI STEER (HEIFER) STOCKER FORMULA 05/22/2023 Monday's Missouri Stocker Formula consists of 9058 (8443) head with a weighted average weight of 532.32 (516.20) lbs. and a price value of 253.97 (226.20), 6.62 higher (10.82 higher) than last week.

This a rolling seven day calculated weighted value which combines all Feeder Steers reported by MDA/USDA Market News Service weighing from 400-649 lbs. in the Medium and Large 1 and Medium and Large 1 -2 frame and muscle classifications, including all comment cattle except Brahman X. Heifer values are in parentheses.

MISSOURI WEEKLY CATTLE AUCTION SUMMARY

Compared to last week, feeders sold steady to 5.00 higher with instances of 10.00 higher especially on the heifer sales. The supply of feeders was moderate to heavy. Auctions continue to see offerings much larger than seasonally typical. Prices jumped back following the slight down turn last week and many producers are marketing cattle early as pasture worries remain. Most areas have received rain but there is still a lot of dry areas and even some that didn't receive any which are extremely dry. Hay harvest has begun and that too looks to be short which is a huge concern given hay stocks are pretty much zero following last year. The largest draft in the state this week was 226 head of 826 lb. steers at Tina Livestock which sold for 204.00. There was several loads of eight weight steers around the state all with a 2 in front of them again and selling from 200.00-209.35. New Cambria Livestock Market sold 84 head of 702 lb. steers at 235.85 and another 52 head of 516 lb. steers at 285.00. Some smaller packages of four weights are back flirting close to that 300.00 market again but most of the bigger drafts of better quality were in the 275.00-285.00 range. Boxed beef cutouts continued to the downward trend this week. Choice closed at 301.10, down 3.51 and select closed at 283.94, down 0.70 compared to last Friday. Negotiated feedlot sales as of Friday afternoon totaled only 63K head, there was likely more sales after the report came in that won't show until the weekly recap. Live sales were reported from 170.00-178.00 and dressed sales 280.00-282.00. The Missouri Stocker Formula consist of 9058 head with a weighted average weight of 532.32 lbs. and a price value of 253.97, 6.62 higher than last week. The steer/heifer spread is 27.77.

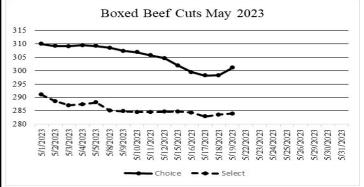




HEIFERS: Medium and Large 1

*Graph is updated the first Monday of each month. Axis value ranges may be updated to reflect data points.

refrect data points.						
NATIONAL BOXED BEEF CUTOUT/BOXED BEEF CUTS						
<u>DATE</u>	CHOICE	SELECT	TOTAL LOADS			
05/15	301.98	284.71	91			
05/16	299.47	284.35	136			
05/17	298.15	282.89	120			
05/18	298.31	283.61	82			
05/19	301.10	283.94	92			
5 Day Simple Average	299.80	283.90				



*Axis value ranges may be updated to reflect data points.

WEEKLY LIVESTOCK SLAUGHTER 05/20/23						
	<u>CATTLE</u>	<u>HOGS</u>	SHEEP			
Week to Date:	642,000	2,408,000	35,000			
Last Week:	646,000	2,368,000	35,000			
Last Year:	677,000	2,403,000	30,000			

SOUTHWEST MISSOURI WEEKLY SUMMARY
(Joplin and Springfield)
Receipts: 9,642 Week ago: 13,474 Year ago: 9,463
Compared to last week, steers and heifers unevenly steady to 5.00 higher, spots 10.00 to 15.00 higher on heifers early week. Slaughter cows 1.00 to 5.00 higher, spots up to 8.00 higher. Slaughter bulls steady to 4.00 higher.

FEEDER STEERS: FEEDER HEIFERS: Medium and Large 1 Medium and Large 1

300-400 lbs.	280.00-300.00 300-400 lbs.	240.00-292.00
400-500 lbs.	254.00-287.00 <u>.</u> 400-500 lbs.	212.00-254.00
500-600 lbs.	230.00-278.00 500-600 lbs.	197.50-235.00
600-700 lbs.	214.00-245.00 i 600-700 lbs.	191.00-229.00
700-800 lbs.	203.00-220.00 700-800 lbs.	176.00-207.00
800-900 lbs.	195.00-206.50 800-900 lbs.	182.00-193.00
900-1000 lbs.	182.50-194.50	
60 hd 1056 lbs.	176.00	

FEEDER HOLSTEIN STEERS Large 3

Scarce Scarce

SLAUGHTER COWS: Breaking and Boning (70-85% lean) 82.00-104.50, high dressing 97.50-117.00; low dressing 80.00-87.50. Lean (85-90%) 74.00-91.00

SLAUGHTER BULLS: Yield Grade 1-2 1075-2455 lbs. 101.00 -124.50; high dressing 119.00-136.50; low dressing 81.00-

BRED COWS: Medium and Large 1-2 2-8 yrs 1000-1400 lbs 2nd to 3rd stage 1210.00-1650.00 few reg 1500.00 few reg 1500.00 up to 1950.00 per head.

BRED HEIFERS: Medium and Large 1-2 2-4 yrs 900-1205 2nd and 3rd stage 1200.00-1425.00 few reg up to 2150.00 reg up to 2150.00

1500.00-2300.00 few rebred

SOUTH CENTRAL MISSOURI WEEKLY SUMMARY

(West Plains, Phillipsburg)

Receipts: 5,878 Week ago: 5,637 Year Ago: 5,778 Compared to last week, steers and heifers uneven from 3.00 lower to 4.00 higher. Slaughter cows steady to 6.00 higher, with most of the gain early week. Slaughter bulls steady to 3.00 higher.

FEEDER STEERS: **FEEDER HEIFERS:** Medium and Large 1 Medium and Large 1

292.00	300-400 lbs.	235.00-253.00
248.00-280.00	400-500 lbs.	214.00-242.50
237.00-280.00	500-600 lbs.	199.00-232.50
219.00-240.00	600-700 lbs.	188.00-209.50
		185.50
		176.00-182.00
182.50	12 hd 912 lbs.	169.50
	248.00-280.00 237.00-280.00 219.00-240.00 217.00-221.00 195.50	292.00 300-400 lbs. 248.00-280.00 400-500 lbs. 237.00-280.00 500-600 lbs. 219.00-240.00 600-700 lbs. 217.00-221.00 20 hd 797 lbs. 195.50 800-850 lbs. 182.50 12 hd 912 lbs.

FEEDER HOLSTEIN STEERS Large 3

13 hd 533 lbs. 106.00

SLAUGHTER COWS: Breaking and Boning (70-85% lean) 85.00-100.00, high dressing 97.00-111.00; low dressing 75.00-89.00. Lean (85-90%) 73.00-88.00

SLAUGHTER BULLS: Yield Grade 1-2 1030-2290 lbs. 107.00-120.00; high dressing 121.00-136.00; low dressing 88.00-106.00

BRED COWS: Medium and Large 1 2-8 yrs 1185-1410 lbs 2nd stage 1300.00-1335.00. Medium and Large 1-2 2-8 ysr 954-1370 lbs 1st to 3rd stage 1100.00-1375.00 per head

COW & CALF PAIRS: Medium and Large 1-2 5-8 yrs 1150-1350 lbs with 150-300 lb calves 1485.00-1650.00; 4 pairs >5 yrs 989 lbs with 150-300 lb calves 1100.00 per pair

WEST CENTRAL MISSOURI WEEKLY SUMMARY

(Kingsville, Windsor, Butler)
Receipts: 8,291 Week ago: 8,219 Year ago: 5,795
Compared to last week, steer and heifer calves steady to 10.00 higher, yearlings steady. Slaughter cows 2.00 to 8.00 higher.

FEEDER STEERS: Medium and Large 1 FEEDER HEIFERS: Medium and Large 1

250.00-287.00 300-400 lbs. 232.00-270.00 400-500 lbs. 210.00-249.00 500-600 lbs. 213.00-224.50 600-700 lbs. 224.00-270.00 221.00-256.00 209.00-251.00 195.00-230.00 400-500 lbs. 500-600 lbs. 600-700 lbs. 700-800 lbs. 800-900 lbs. 207.75-209.35 700-800 lbs. 190.00-213.00

SLAUGHTER SEACONTER BOLLS. THE CONTERN BOLLS. THE CONTENT BOLLS. THE CONTERN BOL

Yield 8LAUGHTER COWS: Breaking 08.00- and Boning (70-85% lean) 86.50-26.00- 105.00, high dressing 99.00-05.00 112.00; low dressing 78.00-93.00. Lean (85-90%) 70.00-91.00

BRED COWS: Medium and Large 1-2 5-8 yrs 958-1205 lbs 2nd to 3rd stage 1160.00-1500.00 per head

COW & CALF PAIRS: Medium and Large 1-2 4 pairs 5-8 yrs 1225 lbs with 150-300 lb calves 1700.00 per pair

NORTHEAST MISSOURI WEEKLY SUMMARY

(Bowling Green, Kingdom City, Palmyra) Receipts: 6,176 Week ago: 6,096 Year ago: 4,892 Compared to last week, steers under 700 lbs and heifers under 600 lbs steady to 5.00 higher, heavier weights steady to firm on a light test. Slaughter cows 3.00 to 8.00 higher.

FEEDER STEERS: FEEDER HEIFERS: Medium and Large 1 Medium and Large 1

300-400 lbs.	281.00-213.00	300-400 lbs.	235.00-247.00
400-500 lbs.	271.00-299.50	400-500 lbs.	232.00-252.00
500-600 lbs.	245.00-286.00	500-600 lbs.	222.00-250.00
600-700 lbs.	220.00-248.00	600-700 lbs.	200.00-232.50
700-800 lbs.	211.50-215.50		
35 hd 801 lbs.	208.75		

197.00

SLAUGHTER BULLS: Grade 1-2 1350-2470 lbs 112.50-124.00; high dressing 124.00-141.00

56 hd 926 lbs.

Yield SLAUGHTER COWS: Breaking and Boning, (70-85% lean) 89.00-98.50; high dressing 98.00-115.00; low dressing 81.00-90.00. Lean (85 -90%) 81.00-91.50

<u>SLAUGHTER STEERS</u>: Choice and Prime 2-4 180.00-183.50. <u>SLAUGHTER HEIFERS</u>: Choice 2-3 176.50-179.50. Select and Choice 2-3 173.00-178.50. Select Choice 2-3 163.00-170.00. and Choice 1-3 173.50. Select and Choice 2-3 169.00-173.00

BRED COWS: Medium and Large 1-2 2-4 yrs 1048 lbs 2nd stage 1860.00; 2-8 yrs 1152-1450 lbs 2nd stage 1380.00-1650.00, 3rd stage 1800.00 per head

COW/CALF PAIRS: Medium and Large 1 2-8 yrs 1000-1200 lbs with 150-300 lb calves 2250.00-2625.00. Medium and Large 1-2 8 yrs 1000-1100 lbs with 150-300 lb calves 1910.00-1975.00 per pair

NORTH CENTRAL MISSOURI WEEKLY SUMMARY

(Macon, Unionville, Green City, New Cambria) Receipts: 4,582 Week ago: 2,057 Year ago: 3,362 Compared to last week, steers and heifers uneven from 5.00 lower to 5.00 higher, spots up to 10.00 higher Slaughter cows steady to 6.00 higher.

*Some sale barns on a bi-weekly schedule and may not have a sale each week.

	STEERS: nd Large 1	FEEDER HEIFERS: Medium and Large 1			
400-500 lbs. 500-600 lbs. 600-700 lbs. 800-900 lbs.	260.00-295.50 254.50-285.00 223.00-256.50 206.00-216.00	400-500 lbs. 500-600 lbs.	230.00-280.00 211.00-274.00 208.00-250.00 203.00-228.00		
SLAUGHTER Grade 1-2 1380	BULLS: Yield -2430 lbs 103.00-	SLAUGHTER and Boning, (7	COWS: Breaking 0-85% lean) 83.00-		

101.00; high dressing 97.50-112.00. Lean (85-90%) 67.50-101.00; 129.50 90.00

BRED COWS: Medium and Large COW & CALF PAIRS: Medium 1-2 2-8 yrs 1173-1525 lbs 2nd and Large 1 2-8 yrs 1200-1400 lbs stage 1350.00-1625.00, 3rd stage with 150-300 lb calves 1975.00-1550.00-1760.00; 5-8 yrs 1350- 2250.00 per pair 1450 lbs 3rd stage 1275.00-1400.00 per head

SOUTHEAST MISSOURI WEEKLY SUMMARY

(Jackson and Farmington)

Receipts: 2,133 Week ago: 1,248 Year ago: 2,795 Compared to last week, 400-500 lb steers 10.00 to 14.00 higher, rest of the steers steady to 6.00 higher. Heifers steady to 6.00 higher. Slaughter cows steady to 2.00 higher and bulls 2.00 higher.

FEEDER STEERS:		FEEDER HEIFERS:
Medium and Large 1	:	Medium and Large 1

300-400 lbs.	247.50-270.00	300-400 lbs.	217.50-240.00
400-500 lbs.	240.00-280.00	400-500 lbs.	190.00-238.50
500-600 lbs.	234.00-262.00		185.00-215.00
600-700 lbs.	196.00-227.00	600-700 lbs.	170.00-200.00
700-800 lbs.	180.00-206.00	700-800 lbs.	174.00-188.00
800-900 lbs.	180.00-195.00	Pkg 837 lbs.	175.00

SLAUGHTER BULLS: Yield SLAUGHTER COWS: Breaking Grade 1-2 1060-2170 lbs. 95.00- and Boning (75-85% lean) 80.00 108.00; high 127.00

dressing 107.00- -91.00; high dressing 91.00-100.00. Lean (85-90% lean) 62.50-76.00

850.00-1000.00; 2-8 yrs 995-1080 lbs 3rd stage 1300.00-1375.00 per head

BRED COWS: Medium and Large COW & CALF PAIRS: Medi-2 2-8 yrs 1060-1205 lbs 2nd stage um and Large 2 2-8 yrs 1100-1200 lbs with 150-300 lb calves 1200.00-1800.00; >8 yrs 1150-1400 lbs with 150-300 lb calves 1400.00-1500.00 per pair

EAST CENTRAL MISSOURI WEEKLY SUMMARY

(Cuba, Vienna)

Receipts: 4,227 Week ago: 3,960 Year ago: 3,991 Compared to last week, steers steady to 8.00 higher. Heifers under 500 lbs from 3.00 lower to 3.00 higher, over 500 lbs steady to 5.00 higher. Slaughter cows 3.00 lower to 2.00 higher.

FEEDER STEERS: Medium and Large 1

FEEDER HEIFERS: Medium and Large 1

300-400 lbs. 400-500 lbs. 500-600 lbs. 600-700 lbs. 700-800 lbs.	272.00-302.00 255.50-288.50 240.00-277.50 216.00-255.50 212.50-233.50	400-500 lbs. 500-600 lbs.	230.00-256.50 224.00-251.00 218.00-239.00 214.00-227.00 192.00
--	---	------------------------------	--

<u>SLAUGHTER BULLS:</u> Yield Grade 1-2 1270-2110 lbs Boning, (70-85% lean) 87.00-97.50; 105.50-124.00; few high dressing 125.00-138.00; low dressing 98.50-102.50; low dressing 92.00-104.00. SLAUGHTER COWS: Breaking and Boning, (70-85% lean) 87.00-97.50; low dressing 73.00-85.00. Lean (85-90%) 80.00-89.50

BRED COWS: Medium 1-2 2- COW & CALF PAIRS: Scarce 4 yrs 835-865 lbs 2nd to 3rd stage 1010.00-1180.00 per head

NORTHWEST MISSOURI WEEKLY SUMMARY

(Tina)
Receipts: 2,375 Week ago: 1,510
Compared to last week, steers 3.00 to 6.00 lower. Heifers under 550 lbs 7.00 to 11.00 lower, over 550 lbs steady to 3.00 higher. Slaughter cows steady to 2.00 higher.

FEEDER STEERS: FEEDER HEIFERS: Medium and Large 1 Medium and Large 1

300-400 lbs.	280.00-301.00		235.00-250.00
400-500 lbs.	281.00-295.00		233.50-245.00
500-600 lbs.	256.50-282.00	500-600 lbs.	221.50-236.50
600-650 lbs.	247.00-257.00		197.00-221.00
750-800 lbs.	197.00-210.00		184.00-186.50
226 hd 826 lbs.	204.00		10.000 100.00

SLAUGHTER BULLS: Yield SLAUGHTER COWS: Breaking Grade 1-2 1305-2220 lbs 115.00- and Boning, (70-85% lean) 85.00-118.00; few high dressing 122.00-125.00

and Boning, (70-85% lean) 85.00-99.00; high dressing 98.00-105.00; low dressing 87.00-91.50. Lean (85 -90%) 80.00-86.00

BRED COWS: Scarce COW & CALF PAIRS: Scarce

AFTERNOON NATIONAL SLAUGHTER CATTLE REVIEW

So far for Friday in the Texas Panhandle, Nebraska and Western Cornbelt negotiated cash trading has been slow on light to moderate demand. In the Texas Panhandle, compared to last reported market on Thursday, live purchases traded steady at 170.00. In Nebraska, thus far for the week, live purchases have traded 2.00 higher at 178.00 and dressed purchases have traded steady to 2.00 higher from 280.00-282.00. In the Western Cornbelt not enough live and dressed purchases for a full market trend. Thursday was the last reported live purchase market at 178.00. Last week dressed purchases traded at 280.00, on a light test. In Kansas negotiated cash trading has been limited on light demand. The last reported market was on Thursday with live purchases at 170.00.

Negotiated Cash Sales:							
Confirmed:	1	19,014	Week Ago:	2,398	3	Year Ago:	923
Week to date:	Ć	53,049	Week Ago:	76,698		Year Ago:	86,310
Live Basis		<u>Steers</u>		<u>Heifers</u>			
Over 80% Choice	ce	170.00-180.00, avg 178.15 170.00-180.0		0.00-180.00, av	/g 176.50		
65-80% Choice	9	170.00-176.00, avg 170.53		170.53	169.50-170.00, avg 169.98		g 169.98
35-65% Choice	9	169.5	169.50-170.00, avg 169.88			170.00	

65-80% Choice	170.00-176.00, avg 170.53	169.50-170.00, avg 169.98
35-65% Choice	169.50-170.00, avg 169.88	170.00
0-35% Choice	-	-
Total All Grades	169.50-180.00, avg 175.34	169.50-180.00, avg 173.20
<u>Dressed Basis</u>		
Over 80% Choice	280.00-282.00, avg 281.92	282.00
65-80% Choice	280.00-282.00, avg 281.54	282.00
35-65% Choice	-	282.00
0-35% Choice	-	-
Total All Grades	280.00-282.00, avg 281.83	282.00

All Beef Type Steers/Heifers	Head	Avg Wt	Price Range	Wtd Avg
Live FOB	13,747	1372.2	168.00-180.00	175.39
Live Del	76	1275	179.00	179.00
Dressed Del	5,027	877.6	280.00-284.00	281.93
Dressed FOB	-	-	-	-

WEEKLY COMMODITY FUTURES TRENDS
Compared to last week, Live Cattle 1.32 to 2.30 higher, Lean Hogs 1.08 to 4.57 lower, Feeder Cattle May 0.80 higher, and others 4.52 to 6.13 higher.

Daily Futures Closes

Daily Futures Closes					
	Mon.	Tues.	Wed.	Thu.	Fri.
Cattle Jun Aug Oct Dec Feb	164.32 162.75 167.12 171.25 175.40	163.87 162.47 166.92 171.12 175.22	164.82 163.12 167.07 170.87 174.95	165.52 163.62 167.75 171.62 175.72	165.72 164.30 168.45 172.27 176.32
Lean Hogs Jun Jul Aug Oct Dec	86.15 87.50 87.72 79.10 75.87	87.20 88.12 87.87 79.05 75.25	84.87 85.55 84.85 76.70 73.60	85.30 85.60 83.90 75.90 73.40	83.02 83.12 81.50 73.95 71.65
Fdr Cat May Aug Sep Oct Nov	206.50 231.05 233.85 235.77 236.15	205.70 231.47 234.32 236.22 236.50	204.55 231.15 233.95 235.67 235.50	206.10 234.50 237.22 238.77 238.67	206.27 235.10 237.95 239.45 239.37
Milk May Jun Jul	16.22 16.41 17.31	16.22 16.33 17.25	16.19 16.32 17.08	16.18 15.92 16.65	16.19 16.06 16.63

WEEKLY COMMODITY GRAIN FUTURES TRENDS

Compared to last week, Soybeans 0.48 to 0.83 lower, Wheat 0.23 to 0.30 lower, Corn 0.09 to 0.32 lower, KC Wheat 0.38 to 0.53 lower, Soybean Meal 14.60 to 23.80 lower.

Daily Grain Futures Closes

	Mon.	Tues.	Wed.	Thu.	Fri.
Soybeans Jul Aug Sep Nov Jan	1400 3/4 1328 1/4 1252 3/4 1231 1/4 1241 1/4	1364 1298 1/4 1225 1/2 1207 1217 1/4	1337 1274 3/4 1206 1187 1/2 1198	1333 1/4 1269 1/2 1203 3/4 1187 1197 1/4	1307 1/4 1248 1186 1/4 1175 1/2 1185 3/4
Wheat Jul Sep Dec Mar Jul	660 3/4 672 688 699 1/2 704 3/4	647 1/2 660 1/4 677 689 1/4 695	625 1/2 637 3/4 655 3/4 669 3/4 676 3/4	611 3/4 624 1/2 642 1/2 657 1/2 655 1/4	605 617 635 1/2 650 3/4 659 1/4
Corn Jul Sep Dec Mar May	592 1/2 518 515 525 1/4 531 1/4	581 1/4 506 1/2 505 1/4 515 3/4 522	561 1/2 497 499 509 1/2 515 3/4	555 1/4 495 1/2 500 3/4 511 1/4 517 1/4	554 1/2 494 1/2 499 3/4 510 515 3/4
KC Wheat Jul Sep Dec Mar May	898 1/4 885 1/2 873 3/4 861 1/2 851 1/2	895 1/4 884 1/2 876 1/4 863 3/4 852 1/2	885 1/2 873 1/4 864 1/4 851 3/4 838 1/2	857 845 1/2 836 1/2 823 809	824 1/4 815 1/2 807 796 784
SB Meal Jul Aug Sep Oct Dec	430.90 423.30 411.00 398.90 395.20	426.90 419.60 407.70 395.00 391.00	425.30 416.80 403.60 390.20 386.80	414.10 409.00 397.40 386.00 383.00	409.10 402.10 391.50 380.50 377.40

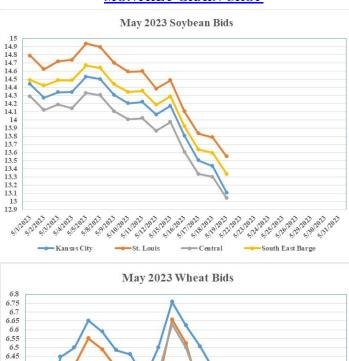
MISSOURI GRAIN WEEKLY TRENDS

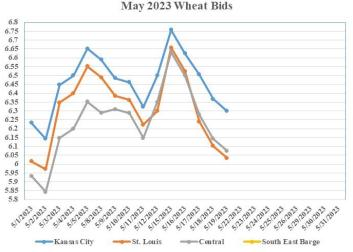
Compared to last week, Soybeans 0.83 to 0.98 lower, Wheat 0.10 to 0.43 lower, Corn 0.30 to 0.55 lower, Sorghum 0.22 to 0.32 lower.

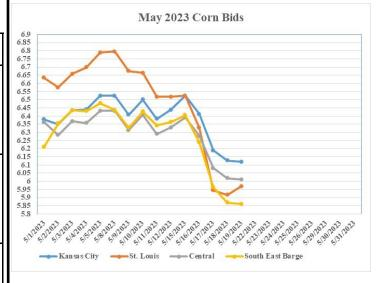
	1			
Area	#1 Soybeans	#2 Soft Wheat	#2 Corn	#2 Grain Sorghum
Kansas City Friday** Monday Tuesday Wednesday Thursday Friday	13.90-14.15 14.01-14.26 13.64-13.89 13.37-13.62 13.33-13.48 12.97-13.17	6.50 6.76 6.63 6.51 6.37	6.31-6.56 6.43-6.63 6.31-6.51 6.07-6.32 6.00-6.25 6.00-6.25	6.36 6.43 6.31 6.12 6.05 6.05
St. Louis Friday** Monday Tuesday Wednesday Thursday Friday	14.38-14.39 14.49 14.10-14.11 13.82-13.85 13.78-13.79 13.55	6.15-6.45 6.61-6.71 6.48-6.58 6.23-6.26 6.09-6.12	6.48-6.24 6.53 6.29-6.36 5.94-5.96 5.90-5.93 5.95-6.00	6.82-6.84 6.89-6.91 6.77-6.79 6.67 6.60 6.60
Central Friday** Monday Tuesday Wednesday Thursday Friday	13.85-13.90 13.96-14.01 13.59-13.64 13.32-13.37 13.28-13.33 13.02-13.07	6.35 6.61-6.66 6.48-6.53 6.26-6.31 6.12-6.17	6.31-6.36 6.38-6.43 6.26-6.31 6.07-6.12 6.00-6.05	
S.E. MO Friday** Monday Tuesday Wednesday Thursday Friday	14.15-14.25 14.26-14.36 13.89-13.99 13.57-13.72 13.53-13.68 13.27-13.42		6.36 6.38-6.43 6.19-6.26 5.97 5.85-5.90 5.85-5.90	

(PRICES PER BUSHEL) *NEW CROP **PREVIOUS WEEK'S PRICES *Bids calculated using Kansas City, St. Louis, and St. Joseph bids

MONTHLY GRAIN CROP







*Axis value ranges may be updated to reflect data points.

WHOLESALE FEEDSTUFFS PRICES (DOLLARS PER TON-BULK BASIS)					
Area Soybean Meal 46.5-48% Corn Gluten Pellets Middlings					
Kansas City St. Louis	190.00 n/a	405.10 n/a	268.00 242.50	158.33 153.33	

CATTLE ON FEED

United States Cattle on Feed Down 3 Percent

Cattle and calves on feed for the slaughter market in the United States for feedlots with capacity of 1,000 or more head totaled 11.6 million head on May 1, 2023. The inventory was 3 percent below May 1, 2022.

Placements in feedlots during April totaled 1.75 million head. During April, placements of cattle and calves weighing less than 458,000 head, 900-999 pounds were 205,000 head, and 1,000 115.00. Bucks 1-2 hair 115-145 lbs 95.00-117.50. pounds and greater were 70,000 head.

Marketings of fed cattle during April totaled 1.70 million head, 10 percent below 2022.

Other disappearance totaled 51,000 head during April, 6 percent below 2022.

MISSOURI CROP PROGRESS AND CONDITION 5/15/23					
		Week Ending			
	05/14/23	05/07/23	05/14/22	Average	
Corn Planted	96	92	60	73	
Corn Emerged	78	56	27	46	
Soybeans Planted	62	50	17	24	
Soybeans Emerged	36	21	5	8	
Cotton Planted	69	40	43	41	
Rice Planted	92	85	52	66	
Rice Emerged	77	61	14	41	
Winter Wheat Headed	77	40	57	64	
Alfalfa hay 1st cutting	5	-	10	8	
Other hay cut	2	-	-	-	

MISSOURI WEEKLY HAY SUMMARY 05/18/23
The official drought monitor showed some improvement this week. Still over 60 percent of the state is currently showing. Rains for many have sure provided hope though. Not everyone has been on the receiving end but many have been able to measure moisture from the last couple of weeks in inches. Hay is still looking short and that won't change overnight but if there was ever a million dollar saving rain this might have been it. Corn planting is more or less complete and beans are over 60 percent in the ground now. A lot of wheat, rye and the like has been wrapped and filling fence rows now. Dry hay is starting to be baled around although memorial weekend is typically when a lot of folks start hay season. The supply of hay is light and demand is light to moderate.

Alfalfa - Supreme 250.00-300.00, small square 10.00-15.00 per bale Alfalfa - Premium 180.00-250.00

Alfalfa - Good 150.00-180.00, small square 5.00-9.00 per bale

Alfalfa - Fair 125.00-150.00
Alfalfa/grass mix - Good/Premium small square 5.00-9.00 per bale

Mixed grass - Good/Premium 125.00-175.00

Mixed grass - Fair/Good 100.00-150.00, small square 5.00-8.00 per bale

Mixed grass - Fair 50.00-100.00 per large round bale

Wheat straw - 4.00-7.00 per small square bale

Please Note: The above volumes (tonnage, acres, and bales) listed on this USDA LPGMN report are for confirmed trades only, it does not include estimated volume (tonnage) for bids or offers to the trade. The current hay directory can be found at: Hay Directory. List your hay for sale at: Hay Duality Designation Guidelines. Explanation of Hay Quality Guidelines. Hay Quality Designation Guidelines. Glossary of Terms: Livestock, Poultry, and Grain Hay Terms

MISSOURI WEEKLY SHEEP/GOAT AUCTION SUMMARY

Receipts: 1,587 Week Ago: 3,227 Last Year: 785

SHEEP: Feeder lambs Small and Medium 1-2 hair 20-30 lbs 205.00-270.00, replacement 280.00-310.00; 30-50 lbs 150.00-215.00, thin 130.00-145.00.

Slaughter lambs Choice and Prime 1-3 w/s 60-70 lbs 150.00. Choice and Prime 1-2 wooled 45-95 lbs 140.00-175.00. Choice and Prime 1-2 hair 40-90 lbs 145.00-175.00; 100-125 lbs 170.00-190.00. Choice and Prime 1-2 hair 50-80 lbs 170.00-205.00. Choice 1-3 hair 50-75 lbs Placements in feedlots during April totaled 1.75 million head, 4 percent below 2022. Net placements were 1.70 million head. 150.00-170.00; pkg 88 lbs 142.50. Good 1-2 hair 50-70 lbs 122.50-140.00. Slaughter ewes Good 2-3 pkg 170 lbs 80.00. Utility and Good During April placements of cettle and colves weighing less than During April, placements of cattle and calves weighing less than 600 pounds were 360,000 head, 600-699 pounds were 245,000 Utility and Good 1-3 hair 70-175 lbs 75.00-100.00. Cull and Utility 1-head, 700-799 pounds were 410,000 head, 800-899 pounds were 245,000 bead, 800-899 pounds were 245,000 lbs 65.00-75.00. Bucks 1-2 few 150-170 lbs 90.00-100.00.

Replacement sheep: Ewes Small and Medium 1-2 hair 10 hd 1-2 yrs 86 lbs exp 132.50. Families: Small and Medium 1-2 2-4 yrs 115 lbs exp with <20 lb lambs 190.00 per fam; 4-6 yrs 90 lbs exp with <20 lb lambs 170.00 per fam.

GOATS: Feeder kids Selection 1 30-40 lbs 300.00-350.00; 40-50 lbs 295.00-305.00. Selection 2 20-30 lbs 190.00-250.00; 30-50 lbs 202.50 -295.00. Selection 3 30-50 lbs 120.00-195.00. Wether kids Selection 3

Slaughter kids Selection 1 50-65 lbs 285.00-287.50. Selection 2 50-80 lbs 230.00-275.00. Selection 3 pkg 53 lbs 145.00. Slaughter nannies/ does Selection 1-2 55-80 lbs 90.00-180.00, thin 60.00-65.00; 80-115 lbs 70.00-125.00, thin 60.00-70.00. Slaughter bucks/billies Selection 1 -2 80-135 lbs 100.00-192.50; pkg 150 lbs 97.50-150.00. Wethers Selection 1-2 pkg 80 lbs 242.50; 100-115 lbs 250.00-265.00.

Replacement goats: Nannies/does Selection 1-2 1-2 yrs 80-90 lbs exp 155.00-210.00; 2-4 yrs 110-120 lbs exp 140.00-195.00. Families Selection 1-2 2-4 yrs 82 lbs exp with <20 lb kids 225.00/fam; 4-6 yrs 72 lbs exp with <20 lb kids 150.00/fam.

Explanatory Notes: Stage - Represents estimated lambing/kidding period (Open, Exp=exposed, Bred, Fall = Sep-Nov, Win = Dec-Feb, Spr = Mar-May, Sum=Jun-Aug; w/s = wooled and shorn; /hd= per head; /fam=per family All price CWT unless otherwise noted.

MISSOURI DROUGHT MONITOR						
<u>Date</u>	None	<u>D0</u>	<u>D1</u>	<u>D2</u>	<u>D3</u>	<u>D4</u>
05/16/23	39.64	28.04	20.43	11.17	0.72	0
05/09/23	15.30	48.09	16.99	17.49	2.13	0
05/17/22	100.00	0	0	0	0	0

Reflects percentage of Missouri impacted by drought. D0 Abnormally Dry; D1 Moderate Drought; D2 Severe Drought; D3 Extreme Drought; D4 Exceptional Drought

NATIONAL DIRECT DELIVERED FEEDER PIG REPORT 05/19/23 Receipts: 122,200 Week ago: 86,131 Year Ago: 79,4 Early weaned pigs and feeder pigs steady. Year Ago: 79,490

Early weaned pigs 10-12 lbs. basis: Cash 68,380 head 2.50-18.00, weighted average 10.92

Formula 44,245 head 15.15-50.17, weighted average 36.48 Feeder pigs 40 pounds basis: Cash 9,575 head 34.00-49.00, weighted average 42.22

NATIONAL DAILY DIRECT PRIOR DAY HOG REPORTS FOR 05/19/23

BARROWS AND GILTS (Carcass Basis): 7,242 head Base Carcass Price 74.00-90.00, weighted average 79.10

SOWS (Live Basis): 6,433 head 300-500 lbs. 8.00-31.00 Over 500 lbs. 10.00-33.00

MISSOURI WEEKLY DIRECT SLAUGHTER CATTLE REPORT 05/17/23

Weekly Receipts: 200 Week ago: 440 Year ago: 320 Trade as of Friday morning: trade is light with flat dressed sales 1.00 to 2.00 higher and grid dressed sales steady.

LIVE STEERS & HEIFERS: No sales reported

DRESSED STEERS & HEIFERS:

Load Fri morn flat 281.00; Fri afternoon 2 loads 282.00 flat

GRADE AND WEIGHT (Grid): 2 loads Thu 286.00

Click here for the current National Crop Progress Click here for the current Missouri Crop Progress