# Weekly Market Summary

Published by: Missouri Department of Agriculture Ag Business Development Division Market News Program



Chris Chinn, Director Jill Wood, Division Director Tony Hancock, Editor <u>agmarketnews.mo.gov</u> http://www.ams.usda.gov/marketnews.htm

Michael L. Parson, Governor

Volume XLIII, Number 22 P.O. Box 630, Jefferson City, MO 65102 (573) 751-4211 Monday, June 5, 2023

#### **MISSOURI WEEKLY FEEDER CATTLE WEIGHTEDAVERAGE REPORT**

Receipts: 13,264 Week ago: 34,568 Year ago: 14,285 Steers and Heifers Medium and Large 1—Weighted average weights and prices

STEERS: Medium and Large 1

HEIFERS: Medium and Large 1

	e			e
322 lbs. 293.40 521 lbs. 281.99	714 lbs. 229.39 917	7 lbs. 212.73 333 lbs. 275.09	526 lbs. 244.78	708 lbs. 213.50
383 lbs. 301.31 568 lbs. 267.40	770 lbs. 219.17	383 lbs. 261.60	572 lbs. 237.84	776 lbs. 213.34
425 lbs. 290.52 625 lbs. 265.01	824 lbs. 211.82	431 lbs. 263.79	628 lbs. 230.80	816 lbs. 194.43
476 lbs. 294.79 673 lbs. 244.17	892 lbs. 212.57	475 lbs. 252.66	693 lbs. 221.63	866 lbs. 180.64
		:		

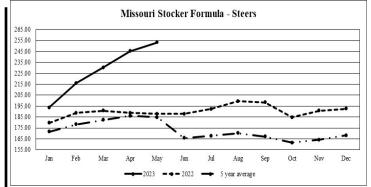
MISSOURI STEER (HEIFER) STOCKER FORMULA 06/05/2023 Monday's Missouri Stocker Formula consists of **3421** (**3232**) head with a weighted average weight of **536.33** (**519.60**) lbs. and a price value of **269.13** (**238.96**), 12.44 higher (11.67 higher) than last week.

This a rolling seven day calculated weighted value which combines all Feeder Steers reported by MDA/USDA Market News Service weighing from 400-649 lbs. in the Medium and Large 1 and Medium and Large 1 -2 frame and muscle classifications, including all comment cattle except Brahman X. Heifer values are in parentheses.

MISSOURI WEEKLY CATTLE AUCTION SUMMARY

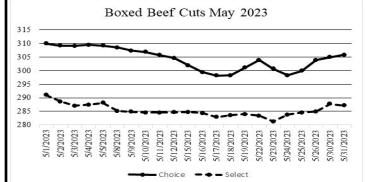
Compared to last week, a light supply of feeders, due to a holiday shortened week, sold sharply higher with many classes and weights 10.00-15.00 higher and some spots of even stronger. Only about half of the barns held sales this week while many of the early week auctions remained dark. Mid-week markets, both cash and futures, unexpectedly just exploded and caught everyone off guard and just kept climbing as the week progressed. Cash prices in the auction barns still aren't at the record levels set back in 2014-15 but have climbed close enough that the possibility of surpassing those levels doesn't seem out of the question any more. Some notable drafts from this week included 28 head of 457 lb. steers at Windsor Livestock Auction which sold for 310.00. Unionville Livestock Market sold 34 head of 612 lb. steers for 288.00. Mo-Kan Livestock Market sold 43 head of 705 lb. steers for 237.60. A load of 826 lb. steers at New Cambria Livestock Auction sold at 223.00 and a half load of 918 lb. steers brought 219.50. Although the supply of feeders was light this week due to the holiday, receipts each week continue to be well above seasonal averages. Over 80 percent of the state is now showing on the drought monitor and many producers continue to market calves early as prices levels and lack of feed provide no incentive to try to hold on. Many producers are also culling a few extra cows from the herds in hopes of keeping a little more grass. Hay harvest thus far has been disappointing with many saying yields are about half of last year's disappointing hay harvest. Prices for cull cows and bulls is also quite high with many weight up cows bringing over a buck a pound and those with some fact cover and higher dressing percentages pushing into the high 120's to low 130's. Boxed beef cutouts closed higher for the week. Choice closed at 309.93, up 6.00 and select closed at 290.93, up 6.01 compared to last Friday. Negotiated feedlot sales as of Friday afternoon totaled 83 head. Fed cattle prices were sharply higher as true fundamental factors of supply, or lack of, and good demand shot prices to all time new record highs. Live sales were reported from 175.00-180.00 in the south and 178.00-188.00 with some late week at 190.00 in the north. Dressed sales in the north ranged from 285.00-292.50. The Missouri Stocker Formula consist of 3421 head with a weighted average weight of 536.33 lbs. and a price value of 269.13, 12.44 higher than last week. The steer/heifer spread is 30.17.

The Weekly Market Summary, as well as historical summaries, are available on our website <u>https://agmarketnews.mo.gov/summaries</u> Market News Hotline: 1-573-522-9244



\*Graph is updated the first Monday of each month. Axis value ranges may be updated to

NATIONAL BOXED BEEF CUTOUT/BOXED BEEF CUTS					
<u>DATE</u>	<u>CHOICE</u>	SELECT	TOTAL LOADS		
05/26	303.93	284.92	89		
05/30	304.96	287.77	115		
05/31	305.84	287.15	137		
06/01	306.44	286.32	147		
06/02	309.93	290.93	120		
5 Day Simple Average	306.22	287.42			



WEEKLY LIVESTOCK SLAUGHTER 06/03/23					
<u>CATTLE</u> <u>HOGS</u> <u>SHEEP</u>					
Week to Date:	573,000	2,033,000	29,000		
Last Week:	625,000	2,366,000	33,000		
Last Year:	608,000	2,044,000	31,000		

SOUTHWEST MISSOURI WEEKLY SUMMARY (Joplin and Springfield) Receipts: 1,966 Week ago: 13,610 Year ago: 3,437 Compared to last week, steers under 600 lbs mostly steady and steers over 600 lbs 3.00 to 8.00 higher on a light offering. Heifers steady to 4.00 higher. Slaughter cows and bulls 2.00 to 4.00 lower.	WEST CENTRAL MISSOURI WEEKLY SUMMARY (Kingsville, Windsor, Butler) Receipts: 6,409 Week ago: 6,589 Year ago: 3,953   Compared to last week, steer and heifer calves 5.00 to 20.00 higher, spots up to 30.00 higher. Yearlings steady to 5.00 higher. Slaughter cows steady to 5.00 higher, spots 8.00 to 10.00 higher.   FEEDER STEERS: FEEDER HEIFERS:
FEEDER STEERS: Medium and Large 1 FEEDER HEIFERS: Medium and Large 1   450-500 lbs. 260.00-277.00 240.00-269.00. 350-400 lbs. 240.00-248.00 229.00-238.00 400-500 lbs.   600-700 lbs. 223.00-244.00 500-600 lbs. 216.00-239.50 200-200.00   700-800 lbs. 206.00-220.00 600-700 lbs. 203.00-220.00   Pkg 944 lbs. 193.00 600-700 lbs. 203.00-220.00   FEEDER HOLSTEIN STEERS Large 3 SLAUGHTER COWS: Breaking and Boning (70-85% lean) 88.50- 105.50, high dressing 103.00- 119.00; low dressing 81.00- 93.00. Lean (85-90%) 76.00- 98.00   Pkg 593 lbs. 135.00 SLAUGHTER BULLS: Yield Grade 1-2 1220-2260 lbs. 111.00 -127.00; high dressing 127.50- 136.00; low dressing 101.00- 109.00   BRED COWS: Medium and Large 1 2-8 yrs 1140-1210 lbs 2nd to 3rd stage 1475.00-1675.00 per head. COW & CALF PAIRS: Medium and Large 1-2 >8 yrs 985-1090 lbs with 150-300 lb calves	Medium and Large 1 Medium and Large 1   300-400 lbs. 278.00-312.50 300-400 lbs. 230.00-299.50   400-500 lbs. 260.00-310.00 400-500 lbs. 227.00-282.50   500-600 lbs. 251.00-301.00 500-600 lbs. 227.00-282.50   600-700 lbs. 228.00-272.75 600-700 lbs. 212.00-241.50   700-800 lbs. 205.00-237.60 700-800 lbs. 188.00-220.75   Pkg 811 lbs. 212.00 800-900 lbs. 175.00-190.00   SLAUGHTER BULLS: Yield SLAUGHTER COWS: Breaking Grade 1-2 1150-2390 lbs 112.00-   132.00; high dressing 130.00- 114.00, high dressing 103.00- 114.00, high dressing 103.00- 125.00; low dressing 80.00-96.00.   Lean (85-90%) 77.00-94.50 Een (85-90%) 77.00-94.50 COW & CALF PAIRS: Scarce   NORTHEAST MISSOURI WEEKLY SUMMARY   (Bowling Green, Kingdom City, Palmyra) Receipts: 1,897 Week ago: 4,983 Year ago: 1,454   Compared to last week, a very light offering of feeder cattle, not well tested but sold with a firm to higher undertone. Slaughter cows firm to 3.00 higher.   FEEDER STEERS:
Medium and Large 1-2 2-8 yrs 1625.00-1650.00 per pair 1005-1190 lbs 2nd to 3rd stage 1100.00-1375.00, 13 hd 1st stage 1385.00 per head SOUTH CENTRAL MISSOURI WEEKLY SUMMARY (West Plains, Phillipsburg) Receipts: 4,232 Week ago: 6,622 Year Ago: 3,596	Medium and Large 1-2   Medium and Large 1-2     350-400 lbs.   285.00-299.00   400-500 lbs.   230.00-253.00     400-500 lbs.   256.00-274.00   500-600 lbs.   224.00-252.00     500-600 lbs.   259.00-269.00   600-700 lbs.   210.00-238.00     600-700 lbs.   212.00-231.00   700-800 lbs.   198.50-216.00     SLAUGHTER   BULLS:   Yield   SLAUGHTER COWS:   Breaking     Grade 1-2   1475-2120 lbs couple   and Boning, (70-85% lean) 98.50-   122.00-125.00; high dressing   108.50; high dressing 109.00-     129.00-143.00; couple low dress-ing 110.00-113.00   Lean (85-90%) 89.50-99.00   Lean (85-90%) 89.50-99.00
Compared to last week, early week feeders steady on a light test, late week steers under 650 lbs 10.00 to 20.00 higher, heifers under 650 lbs 8.00 to 15.00 higher, and heavier weights not well tested. Slaughter cows steady to 5.00 higher. Slaughter bulls mostly steady.   FEEDER STEERS: Medium and Large 1   Steady to 5.00 higher. Slaughter bulls mostly steady.   FEEDER STEERS: Medium and Large 1   300-400 lbs.   240.00-257.50   400-500 lbs.   240.00-257.50	
500-600 lbs. 257.00-288.50 500-600 lbs. 222.50-238.50   600-700 lbs. 224.00-254.00 600-700 lbs. 209.00-234.50   39 hd 762 lbs. 207.50 700-800 lbs. 185.00-200.00   43 hd 827 lbs. 195.50 Pkg 839 lbs. 187.00   EEEDER HOLSTEIN STEERS Large 3   Scarce   Scarce Scarce Scarce   Scarce Scarce Scarce   Scarce Scarce Scarce	-8 yrs 1026-1400 lbs 2nd to 3rd 2610.00 per pair stage 1225.00-1675.00 per head 2610.00 per pair NORTH CENTRAL MISSOURI WEEKLY SUMMARY (Macon, Unionville, Green City, New Cambria) Receipts: 3,911 Week ago: 1,780 Year ago: 4,883 Compared to two weeks ago, steers sharply higher, mostly 10.00 to 18.00 higher, heifers steady to 6.00 higher. Slaughter cows 5.00 to 12.00 higher. *Some sale barns on a bi-weekly schedule and may not have a sale each week. FEEDER STEERS: FEEDER HEIFERS:
$\frac{SLAUGHTER BULLS:}{Grade 1-2} Yield \\ Grade 1-2 1220-2040 lbs. 110.00-125.00; high dressing 120.00-132.00; low dressing 102.00-109.00 \\ \hline \\ \hline \\ BRED COWS: Medium and Large 1-2 2-8 yrs 945-1375 lbs 2nd to and Large 1-2 2-8 yrs 1028-1150 \\ 3rd stage 1100.00-1600.00; >8 yrs lbs with <150 lb calves 1550.00-1045-1150 lbs 2nd to 3rd stage 100.00-1125.00 per head \\ \hline \\ BRED HEIFERS: Medium and Large 1-2 2-4 yrs 875-1125 lbs 2nd to 3rd stage 900.00-1200.00 \\ \hline \\ BRED dropper head \\ \hline \\ $	Medium and Large 1   Medium and Large 1     400-500 lbs.   290.00-319.00   300-400 lbs.   262.00-292.50     500-600 lbs.   269.50-301.00   400-500 lbs.   250.00-279.50     600-700 lbs.   248.00-288.00   500-600 lbs.   239.00-264.00     700-750 lbs.   220.00-232.50   600-700 lbs.   215.00-238.00     800-900 lbs.   212.50-223.00   700-800 lbs.   194.00-202.75     900-950 lbs.   209.75-219.50   Pkg 816 lbs.   205.50     SLAUGHTER BULLS:   Yield   SLAUGHTER COWS: Breaking and Boning, (70-85% lean) 91.00-108.00; high dressing 103.50-118.00. Lean (85-90%) 89.00-105.00     BRED COWS: Scarce   COW & CALF PAIRS: Medium and Large 1-2   2-8 yrs 1250 lbs with 150-300 lb calves 1800.00 per pair

#### SOUTHEAST MISSOURI WEEKLY SUMMARY

(Jackson and Farmington) (w/e 05/26/23) Receipts: 1,050 Week ago: 2,133 Year ago: 1,105

Compared to last week, steers and heifers uneven from 10.00 lower to 7.00 higher. Slaughter cows 2.00 higher. Slaughter bulls 1.00 to 4.00 higher.

	R STEERS: and Large 1	<u>FEEDER HEIFERS</u> : Medium and Large 1		
300-400 lbs. 400-500 lbs. 500-600 lbs. 600-700 lbs. 700-800 lbs. 14 hd 808 lbs.	250.00-277.50 235.00-270.00 225.00-262.00 210.00-233.00 180.00-195.00 181.00	400-500 lbs. 500-600 lbs. 600-700 lbs. 700-750 lbs.	201.00-247.00 200.00-239.00 186.00-217.00 170.00-197.00 175.00-190.00 160.00	
	BULLS: Yield 5-2370 lbs. 87.00- dressing 110.00-	and Boning (75 -94.00; high	-85% lean) 82.00	
DDED COWS. 1	And I have and I area	COW & CALE	DAIDS: Madi	

stage 900.00-1360.00 per head

<u>BRED COWS</u>: Medium and Large <u>COW & CALF PAIRS</u>: Medi-2 2-8 yrs 1035-1375 lbs 2nd to 3rd <u>um and Large 2 2-8 yrs</u> 1000 lbs with 150-300 lb calves 1375.00; >8 yrs 1000 lbs with 150-300 lb calves 1000.00 per pair

## EAST CENTRAL MISSOURI WEEKLY SUMMARY

(Cuba, Vienna) Receipts: 653 Week ago: 4,425 Year ago: 1,786 Too few feeders for a market trend. Slaughter cows uneven with breaking and boning cows steady to 1.00 lower and lean cows 2.00 to 3.00 higher.

	<u>STEERS:</u> and Large 1	<u>FEEDER HE</u> Medium and	
400-450 lbs. 500-600 lbs. 600-700 lbs.	266.00-271.00 256.00-268.50 224.00-239.50	500-550 lbs.	224.00-247.00 224.00-239.00
SLAUGHTER Grade 1-2 108.00-120.50	BULLS: Yield 1215-2170 lbs	SLAUGHTER COWS Boning, (70-85% lear low dressing 86.00-9 90%) 85.25-93.75	) 94.00 - 105.50

BRED COWS: Medium and Large 1-2 2-8 yrs 1075-1165 Medium and <u>COW & CALF PAIRS</u>: Scarce 2nd stage 1125.00-1200.00 per head

# NORTHWEST MISSOURI WEEKLY SUMMARY (Tina) (w/e 05/26/23) Receipts: 1,512 Week ago: 2,375

Compared to last week, steers traded with a lower undertone on a light test. Heifers steady to 3.00 lower, spots 3.00 higher on 500-600 lbs. Slaughter cows uneven with lean and breaker cows 6.00 to 7.00 higher, and boning cows 1.00 to 2.00 higher. Slaughter bulls 9.00 to 10.00 higher

FEEDER STEERS:	FEEDER HEIFERS:		
Medium and Large 1	Medium and Large 1		
350-400 lbs. 286.00			
400-500 lbs. 270.00-286.00			
500-600 lbs. 258.00-278.00			
600-600 lbs. 227.50-249.00			
700-800 lbs. 214.00-225.00	700-750 lbs. 185.00-195.50		
	SLAUGHTER COWS: Breaking and Boning, (70-85% lean) 90.00- 105.50; high dressing 98.50- 109.00. Lean (85-90%) 87.00- 94.00		
BRED COWS: Medium and Large 1-2 2-4 yrs 1075-1250 lbs 2nd and 3rd stage 1700.00- 1950.00 per head.	COW & CALF PAIRS: Medium and Large 1-2 2-4 yrs 1100-1200 lbs with baby to 300 lb calves 2000.00-2800.00 per pair		

#### AFTERNOON NATIONAL SLAUGHTER CATTLE REVIEW

So far for Friday in the Southern Plains negotiated cash trading has been mostly inactive on light demand. In Nebraska and Western Cornbelt negotiated cash trading has been slow with light to moderate demand. Not enough purchases for a full market trend in any region. Thursday was the last reported market in these regions. In the Texas Panhandle live purchases traded from 175.00- 180.00. In Kansas live purchases traded from 178.00-180.00. In Nebraska live and dressed purchases traded mostly from 183.00-188.00 and dressed purchases traded mostly from 285.00-292.00, respectively. In the Western Cornbelt live and dressed purchases traded mostly from 185.00 -187.00 and dressed purchases traded mostly from 288.00-292.00, respectively.

Negotiated Cash Sales:							
Confirmed:	6,315	Week Ago:	3,029	3,029 Year A		Ago:	6,314
Week to date:	83,183	Week Ago:	94,73	3	Year A	Ago:	82,507
Live Basis		<b>Steers</b>			H	eifers	
Over 80% Choic	e 180.00	-190.00, avg	186.75	187	.00-188	.00, av	/g 187.29
65-80% Choice	:	180.00			1	80.00	
35-65% Choice	:	-				-	
0-35% Choice		-				-	
Total All Grade	s 180.00	0-190.00, avg	186.43	180	0.00-188	.00, av	/g 186.93
Dressed Basis							
Over 80% Choic	e 289.00	289.00-297.00, avg 294.34		292.00-			
65-80% Choice		292.50		-			
35-65% Choice		-		-			
0-35% Choice		-				-	
Total All Grade	s 289.00	0-297.00, avg 2	294.09		2	292.00	
All Beef Type Steers/Heifers	<u>Head</u>	<u>Avg Wt</u>	Price Range		W	td Avg	
Live FOB	4179	1401.6	179.00-190.00		00.00	1	85.50
Live Del	172	1464.2	187.00-187.50		1	87.11	
Dressed Del	1556	887.3	289.00-297.00		2	93.58	
Dressed FOB	245	1016	2	96.00	0	2	96.00

WEEKLY COMMODITY FUTURES TRENDS Compared to last week, Soybeans 5.52 to 9.07 higher, Lean Hogs 5.73 to 10.65 higher, Feeder Cattle 7.90 to 9.20 higher.

	Daily Futures Closes					
	Mon.	Tues.	Wed.	Thu.	Fri.	
Cattle Jun Aug Oct Dec Feb	Holiday	168.87 167.17 171.32 174.85 178.75	169.12 167.67 171.77 175.45 179.42	174.90 172.37 175.87 179.05 182.67	176.42 172.90 176.00 179.17 182.77	
Lean Hogs Jun Jul Aug Oct Dec	Holiday	80.82 79.52 78.80 73.35 71.47	82.57 83.32 81.85 75.20 72.52	83.55 82.05 80.02 73.92 72.07	86.72 84.65 82.30 75.75 73.40	
Fdr Cat Aug Sep Oct Nov Jan	Holiday	237.77 240.67 242.47 242.52 241.00	239.17 242.22 244.12 244.17 242.52	241.65 244.95 246.97 247.47 246.67	241.90 245.00 247.00 247.80 246.95	
Milk May Jun Jul	Holiday	16.16 15.56 16.32	16.17 15.41 16.15	15.63 16.56	15.29 16.14	

#### WEEKLY COMMODITY GRAIN FUTURES TRENDS

Compared to last week, Jul and Aug 0.01 to 0.15 higher, others 0.06 lower, Wheat 0.03 to 0.08 higher, Corn 0.05 to 0.07 higher, KC Wheat 0.03 to 0.07 lower, except May 0.02 higher, Soybean Meal 4.40 to 8.20 lower.

	Mon.	Tues.	Wed.	Thu.	Fri.
Soybeans Jul Aug Sep Nov Jan	Holiday	1296 1/2 1219 1/2 1159 3/4 1153 1/4 1163 1/2	1299 3/4 1217 3/4 1152 1/2 1146 1/2 1157	1329 1/2 1244 1177 1/4 1169 1178 3/4	1352 1/2 1262 1/2 1192 1/2 1183 3/4 1193 1/4
Wheat Jul Sep Dec Mar May	Holiday	591 605 1/2 625 3/4 640 1/2 648 1/4	594 1/4 608 626 3/4 642 649 3/4	610 3/4 624 1/4 643 3/4 659 1/4 667 1/4	619 632 1/4 652 667 1/2 676 1/4
Corn Jul Sep Dec Mar May	Holiday	594 520 525 1/4 534 1/2 540	594 516 1/4 521 3/4 531 1/4 536 3/4	592 1/2 524 1/4 530 539 1/2 545	609 535 1/2 541 1/4 550 555 1/2
KC Wheat Jul Sep Dec Mar May	Holiday	783 3/4 780 1/2 778 3/4 775 768 3/4	790 1/2 785 1/4 781 775 768 1/2	802 1/2 797 1/2 794 789 1/2 783 3/4	812 1/4 807 1/4 803 1/2 799 1/4 793 1/2
SB Meal Jul Aug Sep Oct Dec	Holiday	392.60 388.20 379.10 369.20 366.70	393.40 387.80 378.10 367.30 365.00	401.40 394.50 382.90 371.40 369.10	397.80 392.00 381.20 370.40 367.70

Daily Grain Futures Closes

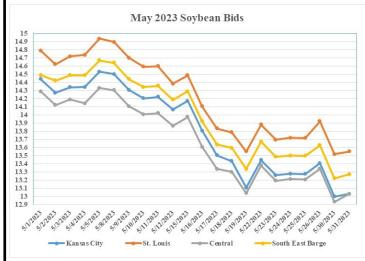
### **MISSOURI GRAIN WEEKLY TRENDS**

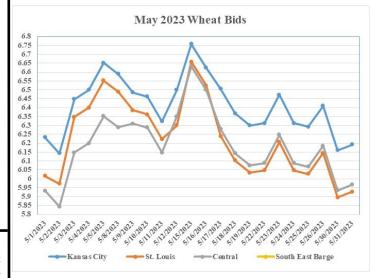
Compared to last week, Soybeans 0.19 lower to 0.21 higher, Wheat 0.03 to 0.08 higher, Corn 0.09 lower to 0.05 higher, Sorghum no trend due to lack of bids.

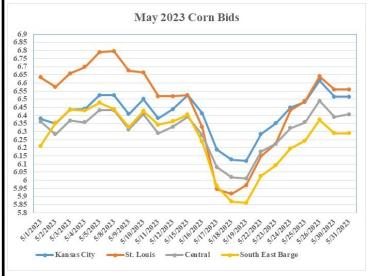
Area	#1 Soybeans	#2 Soft Wheat	#2 Corn	#2 Grain Sorghum
<u>Kansas City</u> Friday** Monday Tuesday Wednesday Thursday Friday	13.27-13.47 Holiday 12.87-13.07 12.90-13.10 12.94-13.19 13.13-13.38	6.41 6.16 6.19 6.36 6.44	6.49-6.74 6.39-6.64 6.39-6.64 6.38-6.63 6.54-6.74	6.54 6.44 6.44 6.43 6.59
<u>St. Louis</u> Friday** Monday Tuesday Wednesday Thursday Friday	13.92 Holiday 13.52-13.53 13.55-13.56 13.86-13.89 14.12-14.13	6.13-6.16 5.88-5.91 5.91-5.94 6.11-6.13 6.19-6.21	6.64 6.56 6.43-6.48 6.55-6.64	7.09 6.99 6.99 7.14
<u>Central</u> Friday** Monday Tuesday Wednesday Thursday Friday	13.27-13.37 Holiday 12.87-12.97 13.00-13.10 13.20-13.30 13.43-13.53	6.16-6.21 5.91-5.96 5.94-5.99 6.11-6.16 6.19-6.24	6.44-6.54 6.34-6.44 6.39-6.44 6.38-6.43 6.54	
<u>S.E. MO</u> Friday** Monday Tuesday Wednesday Thursday Friday	13.57-13.72 Holiday 13.17-13.32 13.20-13.35 13.65 13.88		6.34-6.39 6.29 6.29 6.28 6.44	

(PRICES PER BUSHEL) \*NEW CROP \*\*PREVIOUS WEEK'S PRICES \*Bids calculated using Kansas City, St. Louis, and St. Joseph bids

#### **MONTHLY GRAIN CROP**







\*Axis value ranges may be updated to reflect data points.

WHOLESALE FEEDSTUFFS PRICES (DOLLARS PER TON-BULK BASIS)					
AreaSoybean Hulls PelletsSoybean Meal 46.5-48%Corn 					
Kansas City St. Louis	186.67 n/a	389.80 n/a	220.00 215.00	163.33 158.33	

#### AGRICULTURAL PRICES

April Prices Received Index Up 1.9 Percent

The April Prices Received Index 2011 Base (Agricultural Production), at 130.8, increased 1.9 percent from March but decreased 2.2 percent from April 2022. At 125.6, the Crop Production Index was up 5.8 percent from last month and 2.4 percent from the previous year. The Livestock Production Index, at 135.8, decreased 1.8 percent from March, and 6.2 percent from April last year. Producers received higher prices during April for lettuce, broilers, cattle, and broccoli but lower prices for market eggs, hogs, milk, and apples. In addition to prices, the volume change of commodities marketed also influences the indexes. In April, there was increased marketing of corn, soybeans, hay, and cattle. April Prices Paid Index Down 0.2 Percent

The April Prices Paid Index for Commodities and Services, Interest, Taxes, and Farm Wage Rates (PPITW), at 139.7, is down 0.2 percent from March 2023 but up 1.5 percent from April 2022. Lower prices in April for feeder pigs, wage rates, nitrogen, and complete feeds more than offset higher prices for feeder cattle, hay & forages, gasoline, and LP gas.

Prices Received, Prices Paid, and Ratio of Prices Received to Prices Paid Indexes 2011 Base – United States: April 2023 with Comparisons

Index Group	<u>April 2022</u>	<u>March 2023</u>	<u>April 2023</u>
Prices Received by Farmers	133.7%	128.3%	130.8%
Prices Paid by Farmers	137.6%	140.0%	139.7%
Ratio of Prices Received to Prices Paid	97	91	94

#### MISSOURI CROP PROGRESS AND CONDITION 05/30/23

		2018-2022			
	05/28/23	05/21/23	05/28/22	Average	
Corn Emerged	93	88	73	76	
Soybeans Planted	86	74	50	47	
Soybeans Emerged	69	54	29	30	
Cotton Planted	95	81	92	76	
Cotton Squaring	3	-	-	1	
Rice Emerged	97	85	61	73	
Winter Wheat Headed	97	91	94	93	
Alfalfa hay 1st cutting	59	22	37	33	
Other hay cut	28	11	19	17	

#### MISSOURI WEEKLY HAY SUMMARY 06/01/23

Hay harvest is well underway now. Although slightly behind the five year average this early in the season that number changes quickly depending on when the sun shines. Most producers so far are not reporting very good yields which was an expected result of late cold snaps and lack of spring moisture. As of the latest drought monitor over eighty percent of the state is in some stage of drought now. Hay interest has been very good as many livestock producers are interested in acquiring inventory now as long term forecast are not very favorable currently and fear of low supplies and even higher prices farther down the road are a likely possibility. The supply of hay is light and demand is moderate to good. Hay prices are fully steady

Alfalfa - Supreme 250.00-300.00, small square 10.00-15.00 per bale Alfalfa - Premium 180.00-250.00

Alfalfa - Good 150.00-180.00, small square 5.00-9.00 per bale

Alfalfa - Fair 125.00-150.00

Alfalfa/grass mix - Good/Premium small square 5.00-9.00 per bale

Mixed grass - Good/Premium 125.00-175.00

Mixed grass - Fair/Good 100.00-150.00, small square 5.00-8.00 per bale

Mixed grass - Fair 50.00-100.00 per large round bale

Wheat straw - 4.00-7.00 per small square bale

Please Note: The above volumes (tonnage, acres, and bales) listed on this USDA LPGMN report are for confirmed trades only, it does not include estimated volume (tonnage) for bids or offers to the trade. The current hay directory can be found at: <u>Hay Directory</u>. List your hay for sale at: <u>Hay Listing Online Form</u>. Explanation of Hay Quality Guidelines: <u>Hay Quality Designation Guidelines</u>. Glossary of Terms: <u>Livestock, Poultry, and Grain Hay Terms</u>

#### **MISSOURI WEEKLY SHEEP/GOAT AUCTION SUMMARY**

Receipts: 1,126 Week Ago: 2,620 Last Year: 1,650

**SHEEP:** Feeder lambs Small and Medium 1-2 25-40 lbs 170.00-205.00, thin 140.00-145.00; 40-50 lbs 150.00-200.00.

Slaughter lambs Choice and Prime 1-3 w/s 50-75 lbs 140.00-175.00. Choice 1-2 w/s pkg 85 lbs 105.00. Choice and Prime 1-3 hair 50-75 lbs 170.00-202.50; 80-90 lbs 160.00-162.50. Choice 1-3 hair pkg 50 lbs 140.00; 65-75 lbs 150.00-165.00; pkg 81 lbs 145.00; pkg 120 lbs 115.00. Good 1-2 hair pkg 75 lbs 125.00. Slaughter ewes Utility and Good 1-3 130-165 lbs 75.00-77.50. Cull and Utility 1-2 pkg 137 lbs 60.00. Good 2-3 hair 70-115 lbs 105.00-110.00. Utility and Good 1-3 hair 75-160 lbs 80.00-100.00. Cull and Utility 1-2 hair pkg 130 lbs 67.50. Slaughter bucks 1-2 pkg 130 lbs 90.00; hair pkg 132 lbs 105.00.

Replacement ewes Small and Medium 1-2 hair 1-2 yrs 85 lbs exp 140.00; 2-4 yrs 65 lbs exp 127.50. Families Small and Medium 1-2 4-6 yrs 84 lbs exp with <20 lb lambs 100.00 per unit.

**GOATS**: Feeder kids Selection 1 30-50 lbs 280.00-305.00. Selection 2 20-50 lbs 200.00-270.00. Selection 3 20-30 lbs 130.00-210.00, pygmies 180.00; 30-40 lbs 160.00-205.00; 40-50 lbs 140.00-155.00.

Slaughter kids Selection 1 50-95 lbs 290.00-345.00. Selection 2 50-60 lbs 235.00-285.00, pygmies 260.00; pkg 60 lbs 220.00. Slaughter nannies/does Selection 1-2 55-65 lbs 155.00-230.00; 75-135 lbs 110.00-175.00. Slaughter bucks/billies Selection 1-2 100-115 lbs 165.00-240.00.

Replacement nannies/does Selection 1-2 2-4 yrs 105 lbs exp 195.00. Families Selection 1-2 1-2 yrs 72 lbs exp with <20 lb kids 100.00 per unit; 2-4 yrs 70-80 lbs exp with <20 lb kids 140.00-230.00 per unit; 2-4 yrs 105 lbs exp with <20 lb kids 270.00 per unit.

#### **MISSOURI DROUGHT MONITOR**

Date	<u>None</u>	<u>D0</u>	<u>D1</u>	<u>D2</u>	<u>D3</u>	<u>D4</u>	
05/30/23	19.92	30.44	26.64	16.26	6.74	0	
05/23/23	39.02	23.35	24.74	12.17	0.72	0	
05/31/22	100.00	0	0	0	0	0	

Reflects percentage of Missouri impacted by drought. D0 Abnormally Dry; D1 Moderate Drought; D2 Severe Drought; D3 Extreme Drought; D4 Exceptional Drought

#### NATIONAL DIRECT DELIVERED FEEDER PIG REPORT

**06/02/23** Receipts: 70,307 Week ago: 81,143 Year Ago: 73,817 Early weaned pigs steady and feeder pigs 3.00 per head lower. Early weaned pigs 10-12 lbs. basis: Cash 46,181 head 3.50-16.00, weighted average 10.03

Formula 16,976 head 11.05-50.27, weighted average 35.86 Feeder pigs 40 pounds basis: Cash 7,150 head 35.00-47.00, weighted average 41.20

#### NATIONAL DAILY DIRECT PRIOR DAY HOG REPORTS FOR 06/02/23

BARROWS AND GILTS (Carcass Basis): 13,405 head Base Carcass Price 79.00-91.00, weighted average 85.94

SOWS (Live Basis) : 7,069 head 300-500 lbs. 11.00-32.00 Over 500 lbs. 11.00-36.00

#### MISSOURI WEEKLY DIRECT SLAUGHTER CATTLE REPORT 06/02/23

Weekly Receipts: 240 Week ago: 280 Year ago: 360 Trade as of Friday morning: trade is light with flat dressed sales 3.00 to 7.00 higher, with grid dressed sales inactive this week.

LIVE STEERS & HEIFERS: No sales reported DRESSED STEERS & HEIFERS: 3 loads Wed 288.00 flat, 3 loads Thu 292.00 flat

GRADE AND WEIGHT (Grid):

Click here for the current <u>National Crop Progress</u> Click here for the current <u>Missouri Crop Progress</u>