# Weekly Market Summary

Published by: **Missouri Department of Agriculture Ag Business Development Division Market News Program** 



Chris Chinn, Director Jill Wood, Division Director Tony Hancock, Editor agmarketnews.mo.gov http://www.ams.usda.gov/marketnews.htm

Michael L. Parson, Governor

Volume XLIII, Number 36 ♦ P.O. Box 630, Jefferson City, MO 65102 ♦ (573) 751-4211 ♦ Mon, Sep 18, 2023

#### **MISSOURI WEEKLY FEEDER CATTLE WEIGHTEDAVERAGE REPORT**

Receipts: 27,190 Week ago: 11,329 Year ago: 27,729 Steers and Heifers Medium and Large 1-Weighted average weights and prices

STEERS: Medium and Large 1

HEIFERS: Medium and Large 1

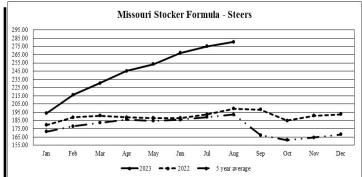
332 lbs. 337.90 527 lbs. 303.35	717 lbs. 267.07	919 lbs. 237.95 325 lbs. 289.54	521 lbs. 263.95	722 lbs. 244.80	908 lbs. 206.78
377 lbs. 332.28 576 lbs. 297.25		954 lbs. 235.23 376 lbs. 283.87			
426 lbs. 321.19 627 lbs. 282.03	818 lbs. 248.19	1039 lbs. 213.00 431 lbs. 272.04	625 lbs. 258.29	838 lbs. 222.25	1018 lbs. 205.45
472 lbs. 309.81 669 lbs. 274.85	879 lbs. 245.10	478 lbs. 272.26	676 lbs. 254.34	878 lbs. 219.89	

**MISSOURI STEER (HEIFER) STOCKER FORMULA 09/18/2023** Monday's Missouri Stocker formula consists of 5203 (5362) head with **286.96** (257.09), 1.55 lower (6.32 lower) than last week. This a rolling seven day calculated weighted value which combines all Feeder Steers reported by MDA/USDA Market News Service weighing from 400-649 lbs. in the Medium and Large 1 and Medium and Large 1-2 frame and muscle classifications, including all comment cattle except Brahman X. Heifer values are in parentheses.

**MISSOURI WEEKLY CATTLE AUCTION SUMMARY** 

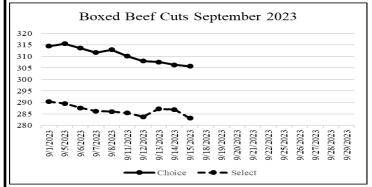
Compared to the lighter holiday week offering last week, feeders sold most steady with spots of 5.00 higher. The feeder supply was moderate with several reporters noting an increase in calves and what looked like an early start to the fall run. Demand was moderate. Temperatures have begun to make pretty big swings between nights and days and that makes it hard to keep calves healthy. Those coming to auction without legitimate health and weaning programs seeing pretty severe discounts. Many farmers are right in the heart of fall calving season and a fair number of combines are shelling corn now. Typically September is one of if not the lightest month for total sales volume in the state due to it being such a busy time around the farms. A few stick out sales this week included a part load of 480 lb. steers at F & T Livestock Market which sold for 332.50. Another part load of 581 lb. steers at Kingsville Livestock Market sold for 315.00. Callaway Livestock Center had a load of 728 lb. steers bring 280.50. Tina Livestock Market sold 39 head of 897 lb. steers at 249.75. Boxed beef cutouts closed lower this week. Choice closed at 305.71, down 7.19 and select closed at 283.12, down 2.93 compared to last Friday. Negotiated feedlot sales as of the Friday afternoon was near 47K head reported. Live sales were reported from 182.00-186.50 and dressed sales were reported at 292.00. Missouri Stocker formula consists of 5203 head with a weighted average weight of 546.93 lbs. and a price value of 286.96, 1.55 lower than a week ago. The steer/heifer spread is 29.87.

The Weekly Market Summary, as well as historical summaries, are available on our website https://agmarketnews.mo.gov/summaries Market News Hotline: 1-573-522-9244



\*Graph is updated the first Monday of each month. Axis value ranges may be updated to reflect data points.

NATIONAL BOXED BEEF CUTOUT/BOXED BEEF CUTS					
<u>DATE</u>	<u>CHOICE</u>	<u>SELECT</u>	TOTAL LOADS		
09/11	310.11	285.44	126		
09/12	308.03	283.78	130		
09/13	307.55	287.19	142		
09/14	306.37	286.86	131		
09/15	305.71	283.12	156		
5 Day Simple Average	307.55	285.28			



WEEKLY LIVESTOCK SLAUGHTER 09/16/23					
<u>CATTLE</u> <u>HOGS</u> <u>SHEEP</u>					
Week to Date:	632,000	2,531,000	35,000		
Last Week:	559,000	2,234,000	28,000		
Last Year:	673,000	2,486,000	35,000		

SOUTHWEST MISSOURI WEEKLY SUMMARY (Joplin and Springfield) Receipts: 13,609 Week ago: 1,241 Year ago: 11,725 Compared to two weeks ago, steers and heifers steady to 3.00 higher. Compared to last week, slaughter cows 3.00 to 6.00 lower. Slaughter bulls 2.00 to 4.00 higher.	WEST CENTRAL MISSOURI WEEKLY SUMMARY (Kingsville, Windsor, Butler)    Receipts: 5,080  Week ago: 2,410  Year ago: 5,227    Compared to last week, feeders sold steady to 5.00 higher with some mid-weights 10.00 higher. Slaughter cows sold steady to 10.00 lower.  FEEDER STEERS:    FEEDER STEERS:  FEEDER HEIFERS: Medium and Large 1
FEEDER STEERS: Medium and Large 1FEEDER HEIFERS: Medium and Large 1 $350-400$ lbs. $320.00-342.00$ $300-400$ lbs. $271.00-300.00$ $400-500$ lbs. $288.00-335.00$ $400-500$ lbs. $255.00-285.00$ $500-600$ lbs. $278.00-310.00$ $500-600$ lbs. $248.00-276.00$ $600-700$ lbs. $265.00-288.00$ $600-700$ lbs. $239.50-258.00$ $700-800$ lbs. $250.00-272.00$ $700-800$ lbs. $230.00-246.50$ $800-900$ lbs. $239.50-251.00$ $800-900$ lbs. $217.00-255.50$ $900-1000$ lbs. $228.00-239.50$ $900-950$ lbs. $202.00-217.00$ $38$ hd 1039 lbs. $213.00$ $1000-1050$ lbs. $202.00-206.00$ FEEDER HOLSTEIN STEERS Large 3 $300-400$ lbs. $140.00-180.00$ $100.50-119.50$ , high dressing $400-500$ lbs. $150.00-173.00$ $500-600$ lbs. $160.00-188.00$ $600-700$ lbs. $160.00-188.00$ $94.00-107.50$ . Lean ( $85-90\%$ ) $91.00-106.50$ $SLAUGHTER BULLS$ : Yield $70-800$ lbs. $160.00-171.00$ $800-900$ lbs. $150.00-171.00$ $800-900$ lbs. $160.00-187.00$ $91.00-106.50$ $91.00-106.50$ $91.00-106.50$ $90.000$ lbs. $160.00-187.00$ $91.00-106.50$ $90.000$ lbs. $160.00-170.00$ $800-900$ lbs. $160.00-171.00$ $800-900$ lbs. $160.00-171.00$ $91.00-106.50$ $90.000$ lbs. $160.00-171.00$ $91.00-106.50$ $90.000$ lbs. $100.00-105.00-2250.00$	300-400 lbs.  300.00-358.00  300-400 lbs.  292.50-303.00    400-500 lbs.  300.00-347.50  400-500 lbs.  260.00-317.50    500-600 lbs.  274.00-329.00  500-600 lbs.  258.00-284.00    600-700 lbs.  230.00-277.800  700-800 lbs.  231.00-280.00    700-800 lbs.  230.00-278.00  700-800 lbs.  232.00-254.00    Load 809 lbs.  252.50  800-900 lbs.  209.50-233.00    SLAUGHTER  BULLS:  Yield  SLAUGHTER COWS: Breaking    Grade 1-2  1280-2295 lbs 124.00-  and Boning (70-85% lean) 94.00-    138.00; high dressing 137.00-  124.00, high dressing 103.50-    143.50; low dressing 108.00-  124.00 low dressing \$7.00-103.00    Lean (85-90%) 86.00-105.00  BRED COWS: Medium and Large  COW & CALF PAIRS: Medium    1-2 2-8 yrs 1150-1490 lbs 2nd and  and Large 1-2  5-8 yrs 985-1225    3rd stage 1200.00-1800.00 per  lbs 150-300 lb calves 1635.00-    head.  1650.00 per pair.    NORTHEAST MISSOURI WEEKLY SUMMARY    (Bowling Green, Kingdom City, Palmyra)    Receipts: 4,276  Week ago: 3,038 Year ago: 5,070    Compared to last week, steer calves under
SOUTH CENTRAL MISSOURI WEEKLY SUMMARY (West Plains, Phillipsburg) Receipts: 5,166 Week ago: 4,078 Year Ago: 3,747 Compared to last week, steers sold steady to 6.00 higher, heifers sold from 4.00 lower to 5.00 higher. Slaughter cows and bulls sold steady to 2.00 lower.	SLAUGHTER    BULLS:    Yield    SLAUGHTER    COWS:    Breaking      Grade 1-2    1325-2250 lbs    124.00-    and Boning, (70-85% lean)    105.00-      147.50;    high dressing    137.00-    124.50;    high dressing    114.00-      160.00    134.00;    low dressing    95.00-109.50.    Lean (85-90%)    92.50-107.50      SLAUGHTER STEERS:    Choice 2    SLAUGHTER HEIFERS:    Choice 2-3    181.50-185.50.    Select and    Choice 2-3    181.25-184.50    Select and    Choice 2-3    169.50-176.00
FEEDER STEERS: Medium and Large 1    FEEDER HEIFERS: Medium and Large 1      300-400 lbs.    320.00-339.00    300-400 lbs.    259.00-282.00      400-500 lbs.    285.00-320.00    400-500 lbs.    252.50-278.00      500-600 lbs.    284.00-312.50    500-600 lbs.    243.00-274.50      600-700 lbs.    263.00-300.00    600-700 lbs.    240.00-268.50      700-800 lbs.    251.50-267.00    700-800 lbs.    222.00-236.50      Pkg 881 lbs.    240.75        Scarce    SLAUGHTER COWS:    Breaking and Boning (70-85% lean) 100.00-115.00, high dressing 110.50-122.00; low dressing 82.50-104.00.      Large 3    Medium and Large 1	BRED COWS: Scarce  COW/CALF PAIRS: Scarce    NORTH CENTRAL MISSOURI WEEKLY SUMMARY (Macon, Unionville, Green City, New Cambria) Receipts: 920 Week ago: 4,628 Year ago: 5,890    Too few feeders for a price comparison, but undertone lower. Slaughter cows steady to 3.00 lower.    *Some sale barns on a bi-weekly schedule and may not have a sale each week. <u>FEEDER STEERS:</u> Medium and Large 1
SLAUGHTER BULLS: Yield Grade 1-2 1215-2150 lbs. 110.00- 132.00; high dressing 122.50- 147.00; low dressing 93.00-118.00    BRED COWS:  Medium and Large 1 2-8 yrs 1167-1365 lbs 2nd and 3rd stage 1625.00-195.00. lbs baby to 300 lb calves 1700.00- Medium and Large 1-2 2-8 yrs 1045-1335 lbs 1st to 3rd stage 1225.00-1750.00 per head.    BRED HEIFERS:  Scarce	Pkg 488 lbs.  286.00    600-650 lbs.  280.00-280.25    SLAUGHTER BULLS:  Yield    Grade 1-2  few 1350-1630 lbs    113.00-120.00.  SLAUGHTER COWS:    BRED COWS:  Medium and Large    1-2  2-4 yrs 1125-1325 lbs.    stage 1900.00-2575.00;  Bred    Heifers:  Medium and Large 1-2    less than 2 yrs 1035-1200 lb 2nd  COW & CALF PAIRS:    and 3rd stage 2250.00-2800.00 per head .  COW

#### SOUTHEAST MISSOURI WEEKLY SUMMARY

(Jackson and Farmington)

Receipts: 1.899 Two Weeks ago: 1,123 Year ago: 2,187 Compared to last week, steers and heifers 300-400 lbs. sold uneven from 4.00 lower to 8.00 higher, the rest of the offering sold steady to 8.00 higher. Slaughter cows and bulls sold 2.00 higher.

<u>FEEDER S</u> Medium an		FEEDER HEIFERS: Medium and Large 1		
300-400 lbs. 400-500 lbs. 500-600 lbs. 600-700 lbs. 700-800 lbs.	280.00-327.00 279.00-327.50 268.00-297.00 248.00-279.00 219.00-239.00	400-500 lbs. 500-600 lbs. 600-700 lbs.	235.00-300.00 230.00-285.00 221.00-265.00 232.00-257.00 230.00-249.00	

B<u>ULLS:</u> SLAUGHTER Grade 1-2 1470-2265 lbs. 100.00- and Boning (75-85% lean) 90.00-116.00; 115.00high dressing 133.00.

Yield SLAUGHTER COWS: Breaking 106.00; high dressing 102.50-116.00. Lean (85-90% lean) 70.00-90.00

BRED COWS: Medium and Large 2 COW & CALF PAIRS: Scarce 2-8 yrs 1000-1560 lbs 1st stage 1500.00-1575.00, 2nd stage 925.00-1725.00, 3rd stage 1675.00-1950.00 per head

#### EAST CENTRAL MISSOURI WEEKLY SUMMARY (Cuba, Vienna)

Receipts: 2,779 Two Weeks ago: 1,805 Year ago: 4,284 Compared to two weeks ago, steers and heifers steady to 5.00 higher. Slaughter cows steady to 5.00 lower.

	<u>FEEDER STEERS:</u> Medium and Large 1			<u>FEEDER HEIFERS</u> : Medium and Large 1		
400-500 lbs. 500-600 lbs. 600-700 lbs. 700-800 lbs. 800-900 lbs.	276.00 269.75 249.00	-330.00 -315.00 -293.25 -268.00 -252.50	400-500 500-600 600-700 700-750 800-900	lbs. lbs. lbs.	255.00-268.50 232.00-240.00	
Grade 1-2 136 130.00; high	0-2285 lbs dressing	114.00- 120.00-	and Boni 115.00;	ng, (70 high	<u>COWS:</u> Breaking D-85% lean) 101.00- dressing 108.50- (85-90%) 92.00-	
BRED HEIFE Large 1-2 2-8 1st to 2nd stag per head	yrs 800-1	340 lbs	and Larg	e 1-2 <150	<u>F PAIRS:</u> Medium 2-8 yrs 1010-1075 lb calves 1700.00-	

#### NORTHWEST MISSOURI WEEKLY SUMMARY

(Tina) Two Weeks Ago: 951 Year Ago: 1,660 Receipts: 1,350 Compared to two weeks ago, steers and heifers 300-600 lbs firm to 10.00 higher and 600-800 lbs steady to firm. Slaughter cows steady to 2.00 lower.

<u>FEEDER</u> Medium ar		<u>FEEDER HEIFERS</u> : Medium and Large 1		
13 hd 385 lbs. 400-500 lbs. 500-600 lbs. 600-650 lbs. 700-800 lbs. 800-900 lbs. Pkg 955 lbs.	346.00 312.50-327.50 298.00-309.00 280.00-285.00 257.50-270.00 249.75-258.50 246.25	400-450 lbs. 500-600 lbs. 600-700 lbs.	282.00-295.00 277.50-285.00 270.00-274.00 254.00-270.00	
<u>SLAUGHTER</u> Grade 1-2 1395- 136.50	<u>BULLS:</u> Yield 2055 lbs 122.00-	and Boning, (7	<u>COWS:</u> Breaking 0-85% lean) 98.00- dressing 117.50- (85-90%) 95.00-	
BRED COWS: So	carce	COW & CALF	PAIRS: Scarce	

#### AFTERNOON NATIONAL SLAUGHTER CATTLE REVIEW

Thus far for Friday in the Texas Panhandle negotiated cash trade has been slow on light demand. Compared to last week live FOB purchases traded 2.00-3.00 higher from 182.00-183.00 on a light test. In Kansas negotiated cash trade has been slow on light to moderate demand. Compared to last week live FOB purchases traded 2.00-3.00 higher from 182.00-183.00. In Nebraska negotiated cash trade has been slow on light demand. Compared to last week live FOB purchases traded steady to 1.00 higher from 184.00-185.00. With a few dressed delivered purchases at 292.00 last week dressed delivered purchases traded at 290.00. In the Western Cornbelt negotiated cash trade was slow on light to moderate demand. Compared to Thursday live FOB purchases traded steady at 185.00. With a few dressed delivered purchases at 292.00 last week dressed delivered purchases traded from 288.00-290.00.

Negotiated Cash Sales:							
Confirmed:	25,150	Week Ago:	14,96	0	Year A	Ago:	12,305
Week to date:	46,818	Week Ago:	43,35	9	Year A	Ago:	71,054
Live Basis		<b>Steers</b>			H	eifers	
Over 80% Choic	ce 182.00	)-186.00 avg 1	84.58	18	2.00-185	5.00 av	g 184.33
65-80% Choice	182.00	)-185.00 avg 1	82.65	18	2.00-185	5.00 av	g 182.71
35-65% Choice	182.00	)-183.00 avg 1	82.71	18	2.00-183	3.00av	g 182.48
0-35% Choice		-				-	
Total All Grade	s 182.00	0-186.00 avg 1	83.62	18	2.00-185	5.00av	g 183.67
Dressed Basis							
Over 80% Choic	ce 292.00	292.00-292.00 avg 292.00		292.00-292.00 avg 292.00			
65-80% Choice	292.00	292.00-292.00 avg 292.00		292.00-292.00 avg 292.00			
35-65% Choice	•	-				-	
0-35% Choice		-				-	
Total All Grade	s 292.00	0-292.00 avg 2	292.00	29	2.00-292	2.00 av	g 292.00
All Beef Type Steers/Heifers		<u>Avg Wt</u>	Price Range Wtd A		td Avg		
Live FOB	18,258	1375.70	182.00-187.50 183.65		83.65		
Live Del	584	1514.10	185.50-190.00 187.06		87.06		
Dressed Del	5,452	916.6	288.00-297.00 292.00			92.00	
Dressed FOB	171	945.0	292.0	0-29	92.00	2	92.00
WEE		MMODITV	FUTU	DES	TDEN	IDC	

 
 WEEKLY COMMODITY FUTURES TRENDS

 Compared to last week, Live Cattle 3.70 to 4.62 higher, Lean Hogs 0.15
to 1.60 higher, Feeder Cattle 0.02 to 9.20 higher.

Daily Futures Closes					
	Mon. Tues. Wed. Thu.			Fri.	
Cattle Oct Dec Feb Apr Jun	184.25 188.27 192.72 196.42 190.20	184.15 188.45 192.62 196.60 190.30	183.15 187.85 192.37 196.15 189.95	185.47 190.35 194.97 198.75 192.52	186.92 191.82 196.32 199.75 193.82
Lean Hogs Oct Dec Feb Apr May	82.55 74.65 78.85 84.45 89.10	85.27 76.90 80.25 85.22 89.47	83.97 76.35 80.17 85.17 89.57	83.35 75.10 79.02 84.47 88.95	83.12 75.10 78.77 84.22 88.85
Fdr Cat Sep Oct Nov Jan Mar	256.22 261.45 262.75 262.02 263.12	255.32 261.25 262.90 262.37 263.72	253.50 259.05 261.57 261.20 262.92	255.17 261.87 264.85 264.97 266.90	255.37 264.47 268.12 268.32 269.87
Milk Sep Oct Nov	18.39 18.50 18.50	18.29 18.04 18.24	18.35 18.21 18.35	18.40 18.25 18.33	18.40 18.13 18.32

## WEEKLY COMMODITY GRAIN FUTURES TRENDS

Compared to last week, Soybeans 0.14 to 0.23 lower, Wheat 0.04 to 0.09 higher, Corn 0.02 to 0.07 lower, KC Wheat 0.13 to 0.17 higher, Soybean Meal 9.10 to 11.40 lower.

	Daily Grain 1 didies closes					
	Mon.	Tues.	Wed.	Thu.	Fri.	
Soybeans Sep Nov Jan Mar May	1352 1/2 1269 1284 1391 1/4 1395 1/4	1331 3/4 1346 1/2 1362 1/4 1370 3/4 1376 3/4	1336 1349 3/4 1366 1/4 1375 3/4 1381 3/4	1343 3/4 1360 1/2 1375 3/4 1385 1390 3/4	1340 1/4 1355 3/4 1365 1/2 1371	
Wheat Sep Dec Mar May Jul	556 584 1/2 610 3/4 627 1/2 637 1/2	560 1/4 587 1/2 614 630 1/2 640	569 597 1/4 623 1/2 640 647 1/2	567 1/2 593 3/4 620 1/4 636 3/4 644 1/4	604 1/4 629 1/2 645 1/4 652	
Corn Sep Dec Mar May Jul	471 1/4 485 3/4 500 1/4 508 3/4 512 3/4	463 1/4 476 1/2 491 499 1/4 503 1/2	464 482 1/4 496 1/4 504 1/2 508 1/2	462 1/2 480 1/2 494 1/2 502 3/4 507 1/2	476 1/4 490 1/2 499 503 3/4	
KC Wheat Sep Dec Mar May Jul	718 723 3/4 726 3/4 728 1/4 713 3/4	723 1/4 730 3/4 734 1/2 435 720 3/4	737 1/4 744 3/4 748 749 1/2 733 3/4	711 736 1/2 741 1/4 743 728 1/4	763 1/2 751 1/2 753 1/4 736 1/4	
SB Meal Sep Oct Dec Jan Mar	412.00 406.00 404.90 402.60 397.20	405.20 398.40 398.10 396.30 391.40	401.90 395.90 394.80 392.20 387.00	401.90 400.40 399.40 396.30 390.30	393.60 392.10 389.10 383.60	

#### Daily Grain Futures Closes

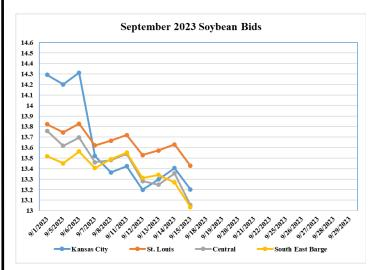
## MISSOURI GRAIN WEEKLY TRENDS

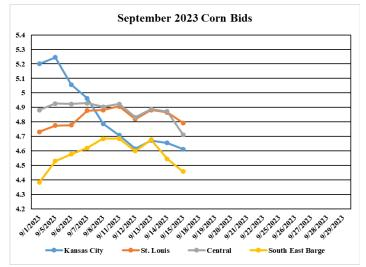
Compared to last week, Soybeans 0.08 to 0.25 lower, Wheat 0.04 to 0.11 higher, Corn 0.06 to 0.27 lower, Sorghum 0.07 lower.

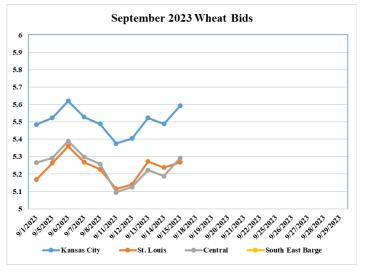
Area	#1 Soybeans	#2 Soft Wheat	#2 Corn	#2 Grain Sorghum
<u>Kansas City</u> Friday** Monday Tuesday Wednesday Thursday Friday	12.98-14.08 13.04-14.14 12.82-13.92 12.85-14.10 12.96-14.21 12.75-14.00	5.49 5.37 5.41 5.52 5.49 5.59	4.54-5.04 4.55-4.85 4.47-4.77 4.52-4.82 4.51-4.81 4.46-4.76	5.09 5.10 5.02 5.07 5.06 5.01
<u>St. Louis</u> Friday** Monday Tuesday Wednesday Thursday Friday	13.65-13.68 13.73-13.74 13.48-13.59 13.53-13.62 13.63-13.64 13.42-13.43	5.21-5.24 5.09-5.12 5.13-5.16 5.22-5.32 5.19-5.29 5.24-5.29	4.88-4.89 4.90 4.82-4.83 4.88 4.87 4.76-4.82	
<u>Central</u> Friday** Monday Tuesday Wednesday Thursday Friday	13.38-13.53 13.44-13.59 13.22-13.37 13.15-13.30 13.26-13.41 12.95-13.10	5.26 4.99-5.14 5.03-5.18 5.12-5.27 5.09-5.24 5.19-5.34	4.84-4.94 4.85-4.95 4.77-4.87 4.82-4.92 4.81-4.91 4.66-4.71	
<u>S.E. MO</u> Friday** Monday Tuesday Wednesday Thursday Friday	13.31-13.63 13.38-13.69 13.16-13.47 13.18-13.50 13.05-13.46 12.84-13.15		4.58-4.84 4.58-4.85 4.49-4.72 4.54-4.77 4.36-4.66 4.30-4.51	

(PRICES PER BUSHEL) \*NEW CROP \*\*PREVIOUS WEEK'S PRICES \*Bids calculated using Kansas City, St. Louis, and St. Joseph bids

### **MONTHLY GRAIN CROP**







\*Axis value ranges may be updated to reflect data points.

WHOLESALE FEEDSTUFFS PRICES (DOLLARS PER TON-BULK BASIS)					
Area	AreaSoybean Hulls PelletsSoybean Meal 46.5-48%Corn 				
Kansas City St. Louis	295.00 n/a	399.60 n/a	316.00 223.00	272.50 252.50	

**Corn** production for grain is forecast at 15.1 billion bushels, up less than 1 percent from the previous forecast and up 10 percent from 2022. Based on conditions as of September 1, yields are expected to average 173.8 bushels per harvested acre, down 1.3 bushels from the previous forecast but up 0.5 bushel from last year. Acreage updates were made in several States based on a thorough review of all availa-ble data. Total planted area, at 94.9 million acres, is up 1 percent from the previous forecast but up 0.7 Forecast from the requirements of the previous forecast but up 0.5 bushels from the requirement of the previous forecast but up 0.5 bushels from the previous of all availa-ble data. Total planted area, at 94.9 million acres, is up 1 percent from the previous estimate and up 7 percent from the previous year. Area harvested for grain is forecast at 87.1 million acres, up 1 percent from the previous forecast and up 10 percent from the previous year.

Soybean production for beans is forecast at 4.15 billion bushels, down 1 percent from the previous forecast and down 3 percent from 2022. Based on conditions as of September 1, yields are expected to average 50.1 bushels per acre, down 0.8 bushel from the previous forecast but up 0.6 bushel from 2022. Total planted area, at 83.6 million acres, is up less than 1 percent from the previous estimate but down 4 percent from the previous year. Area harvested for beans in the United States is forecast at 82.8 million acres, up less than 1 percent from the previous forecast but down 4 percent from 2022. Acreage updates were made in several States based on a thorough review of all available data.

All cotton production is forecast at 13.1 million 480-pound bales, An extend production is forecast at 15.1 minute 400-pound bacs, down 6 percent from the previous forecast and down 9 percent from 2022. Based on conditions as of September 1, yields are expected to average 786 pounds per harvested acre, up 7 pounds from the previ-ous forecast but down 164 pounds from 2022. Upland cotton produc-tion is forecast but 28 million 480 pound bacs tion is forecast out down 104 pounds from 2022. Upland cotton produc-tion is forecast at 12.8 million 480-pound bales, down 7 percent from the previous forecast and down 9 percent from 2022. Pima cotton production is forecast at 356,000 bales, up 33 percent from the previ-ous forecast but down 24 percent from 2022. All cotton planted area totaled 10.2 million acres, down 8 percent from the previous forecast and down 26 percent from 2022. All cotton area harvested is forecast at \$ 0.2 million acres, down 7 percent from the previous forecast at 8.02 million acres, down 7 percent from the previous forecast but up 10 percent from 2022.

MISSOURI CROP PROGRESS AND CONDITION								
		2018-2022						
	09/10/23	09/03/23	09/10/22	Average				
Corn dented	94	87	91	89				
Corn mature	51	32	42	42				
Corn harvested	9	2	4	6				
Soybeans setting pods	97	94	90	92				
Soybeans dropping leaves	17	8	9	7				
Rice headed	97	94	99	98				
Rice harvested	14	5	2	7				
Winter wheat planted	1	-	-	-				

#### MISSOURI WEEKLY HAY SUMMARY 09/14/23

Cool mornings had several jackets pulled out from behind the seats this week. It is getting to be quite busy on farms across the state. Grain harvest is underway now with 10 percent of the corn crop shelled already. Many cattle producers are in the process of fall calving and still a few out baling some hay. No wide spread moisture this week but isolated areas here and there got a couple of tenths and heavy morning dews are keeping conditions mostly unchanged as reflected by the latest drought monitor. Hay prices are steady. The overall supply of hay is light to moderate and demand is moderate. The Missouri Department of Agriculture has a hay directory visit http://mda.mo.gov/abd/haydirectory/ for listings of hay http://agebb.missouri.edu/haylst/

Alfalfa - Supreme 250.00-300.00, small square 10.00-15.00 per bale

- Alfalfa Premium 200.00-250.00
- Alfalfa Good 150.00-200.00, small square 5.00-10.00 per bale
- Alfalfa Fair 125.00-150.00
- Alfalfa/grass mix Good/Premium small square 5.00-10.00 per bale
- Mixed grass Good/Premium 150.00-225.00
- Mixed grass Fair/Good 100.00-175.00, small square 5.00-8.00 per bale Mixed grass - Fair 50.00-100.00 per large round bale
- Wheat straw 4.00-7.00 per small square bale

Please Note: The above volumes (tonnage, acres, and bales) listed are for confirmed trades only, it does not include estimated volume (tonnage) for bids or offers to the trade. List your hay for sale at: <u>Hay Listing Online Form</u>. Explanation of Hay Quality Guidelines: <u>Hay Quality Designation Guidelines</u>. Glossary of Terms:<u>Livestock</u>, <u>Poultry</u>, & <u>Grain Hay Terms</u>

#### **MISSOURI WEEKLY SHEEP/GOAT AUCTION SUMMARY** Receipts: 730 Week Ago: 3044 Last Year: 1806

SHEEP: Feeder Lambs: hair Small and Medium 2 45 lbs 175.00. Small and Medium 2-3 38 lbs 175.00; 29-50 lbs thin 120.00-152.50. Slaughter Lambs: hair Choice and Prime 1-3 40-70 lbs 182.50-205.00, high dressing 225.00; 70-135 lbs 165.00-190.00' high dressing 192.50-210.00. Choice 1-2 65-90 lbs 150.00-177.50. Ewes Utility and Good 1-2 107-150 lbs 71.00-80.00; 150-160 lbs 69.00-77.00. Utility 1-2 108-150 lbs 55.00-60.00. Replacement Ewes: Medium 1-2 2-4 yrs 80-126 lbs Exp 160.00-200.00.

GOATS: Feeder Kids: Selection 2-3 39-43 lbs 155.00-175.00. Selection 3 38-52 lbs 125.00-135.00. Selection 3 38-52 lbs. 125.00-135.00. Slaughter Kids: Selection 1 pkg 86 lbs 240.00. Selection 2 50-65 lbs 185.00-205.00.

Explanatory Notes: Stage - Represents estimated lambing/kidding period (Open, Exp=exposed, Bred, Fall = Sep-Nov, Win = Dec-Feb, Spr = Mar-May, Sum=Jun-Aug; w/s = wooled and shorn; /hd= per head; /fam=per family All price CWT unless otherwise noted.

MISSOURI DROUGHT MONITOR									
Date	None	<u>D0</u>	<u>D1</u>	<u>D2</u>	<u>D3</u>	<u>D4</u>			
09/12/23	21.39	24.61	26.89	16.40	10.71	0			
09/05/23	28.19	18.94	34.97	12.77	5.13	0			
09/13/22	48.17	39.65	6.79	4.49	0.90	0			
Reflects percentage of Missouri impected by drought D0 Abnormally Dry D1 Moder									

Reflects percentage of Missouri impacted by drought. D0 Abnormally Dry; D1 M ate Drought; D2 Severe Drought; D3 Extreme Drought; D4 Exceptional Drought Moder-

**NATIONAL DIRECT DELIVERED FEEDER PIG REPORT** 09/15/23 Receipts: 108,260 Week ago: 128,299 Year Ago: 71,001 Early weaned pigs steady to 2.00 higher and feeder pigs steady to 3.00 higher. Early weaned pigs 10-12 lbs. basis: Cash 84,100 head 6.00-26.00, weighted average 16.28 weighted average 16.38

Formula 5,000 head 30.50 weighted average 30.50 Feeder pigs 40 pounds basis: Cash 19,160 head 29.00-47.00, weighted average 37.76

## NATIONAL DAILY DIRECT PRIOR DAY HOG REPORTS FOR 09/15/23

BARROWS AND GILTS (Carcass Basis): 3,213 head Base Carcass Price 74.00-80.00, weighted average 78.25

SOWS (Live Basis) : 7,134 head 300-500 lbs. 20.00-60.50 Over 500 lbs. 36.0-61.50

# MISSOURI WEEKLY DIRECT SLAUGHTER CATTLE REPORT 09/15/23

Weekly Receipts: 200 Week ago: 240 Year ago: 280 As of Friday morning trade is light to inactive, Flat dressed sales are 2.00 higher than last week.

LIVE STEERS & HEIFERS: No Sales Reported

DRESSED STEERS & HEIFERS: 5 loads Fri 292.00 flat

GRADE AND WEIGHT (Grid): No Sales Reported

Click here for the current National Crop Progress Click here for the current Missouri Crop Progress The current hay directory can be found at: <u>Hay Directory</u>.