# Weekly Market Summary

Published by: Missouri Department of Agriculture Ag Business Development Division Market News Program



Chris Chinn, Director Jill Wood, Division Director Tony Hancock, Editor <u>agmarketnews.mo.gov</u> http://www.ams.usda.gov/marketnews.htm

Michael L. Parson, Governor

Volume XLIII, Number 40 P.O. Box 630, Jefferson City, MO 65102 (573) 751-4211 Mon, Oct 9, 2023

### **MISSOURI WEEKLY FEEDER CATTLE WEIGHTEDAVERAGE REPORT**

Receipts: 19,529 Week ago: 22,931 Year ago: 23,951 Steers and Heifers Medium and Large 1—Weighted average weights and prices

STEERS: Medium and Large 1

HEIFERS: Medium and Large 1

STEERS: M	Alum und Durge I	THEIT ERGS. Wiedram and Edige 1	
329 lbs. 305.29 520 lbs. 292.99 379 lbs. 307.36 572 lbs. 292.24 427 lbs. 317.74 624 lbs. 270.34 475 lbs. 297.32 676 lbs. 264.77	726 lbs. 260.08 774 lbs. 254.94 818 lbs. 249.98	422 lbs. 271.71 625 lbs. 254.24 810 lbs. 230.93	

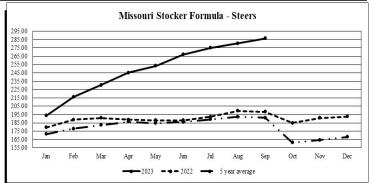
**MISSOURI STEER (HEIFER) STOCKER FORMULA 10/09/2023** Monday's Missouri Stocker formula consists of **2828 (3341)** head with a weighted average weight of **540.53 (540.53)** lbs. and a price value of **277.24 (250.45)**, 7.00 lower (5.69 lower) than last week.


This a rolling seven day calculated weighted value which combines all Feeder Steers reported by MDA/USDA Market News Service weighing from 400-649 lbs. in the Medium and Large 1 and Medium and Large 1-2 frame and muscle classifications, including all comment cattle except Brahman X. Heifer values are in parentheses.

### MISSOURI WEEKLY CATTLE AUCTION SUMMARY

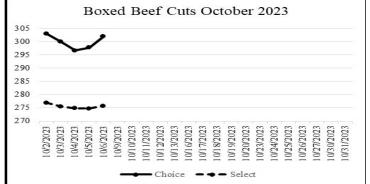
Compared to last week, feeders under 700 lbs. sold 5.00 to 10.00 lower, feeders over 700 lbs. sold mostly steady to 3.00 lower. The supply of feeders was light to moderate. Several reporters noted local offerings consisting of more average to plainer type calves with many coming right off the cow unweaned and unworked and seeing sharp discounts because of that. Demand was light to moderate and continues to be highly dependent upon heath risk. Producers investing the time and work into their cattle are still finding the market tops and being paid for the investment, although prices have backed off from some of the highs a few weeks ago, there are still impressive sales taking place when a premium product comes in the ring. There has been some talk of producers holding cattle back now waiting until weather becomes a bit more stable and some of the farmer feeders get done with harvest and come looking for winter projects. Drought conditions are still a concern in the state as of the latest report 85 percent of the state is still in drought status. Some of the southern parts of the state did receive an inch or so of rain this week but growing days are numbered now. A few of stick out sales this week included 117 head of 825 lb. steers at Windsor Livestock Auction that sold for 256.10. Tina Livestock Market sold 107 head of 723 lb. steers at 275.50. A couple of part loads of mid five weight steers sold at two different barns this week for 313.00. Boxed beef cutouts ended the week mixed. Choice closed at 302.01, up 1.23 and select closed at 275.78, down 0.26 compared to last Friday. Negotiated feedlot sales as of the Friday afternoon totaled just under 90K head for the week. Live sales were reported from 182.00-184.00 and dressed sales were reported at 288.00-290.00. Missouri Stocker formula consists of 2828 head with a weighted average weight of 540.53 lbs. and a price value of 277.24, 7.00 lower than a week ago. The steer/heifer spread is 26.79

The Weekly Market Summary, as well as historical summaries, are available on our website <u>https://agmarketnews.mo.gov/summaries</u> Market News Hotline: 1-573-522-9244





NATIONAL BOXED BEEF CUTOUT/BOXED BEEF CUTS					
<u>DATE</u>	<u>CHOICE</u>	<u>SELECT</u>	TOTAL LOADS		
10/02	303.08	276.98	105		
10/03	300.07	275.59	130		
10/04	296.76	274.87	176		
10/05	297.76	274.77	160		
10/06	302.01	275.78	97		
5 Day Simple Average	299.94	275.60			



*Axis value ranges may be updated to reflect data points.							
WEEKLY LIVESTOCK SLAUGHTER 10/07/23							
	<u>CATTLE</u> <u>HOGS</u> <u>SHEEP</u>						
Week to Date:	499,000	1,935,000	30,000				
Last Week:	505,000	1,923,000	28,000				
Last Year:	514,000	1,929,000	30,000				

SOUTHWEST MISSOURI WEEKLY SUMMARY (Joplin and Springfield) Receipts: 6,702 Week ago: 5,356 Year Ago: 8,000 Compared to last week, steers and heifers steady to 5.00 lower, spots 10.00 lower. Slaughter cows 3.00 to 6.00 lower. Slaughter bulls steady to 3.00 lower.	WEST CENTRAL MISSOURI WEEKLY SUMMARY (Kingsville, Windsor, Butler)   Receipts: 4,779 Week ago: 4,393 Year ago: 5,396   Compared to last week, calves steady to 10.00 lower. Yearlings firm in few spots. Slaughter cows uneven from 3.00 lower to 5.00 higher.   FEEDER STEERS: FEEDER HEIFERS: Medium and Large 1
FEEDER STEERS: Medium and Large 1FEEDER HEIFERS: Medium and Large 1 $300-400$ lbs.285.00-310.00 400-500 lbs. $300-400$ lbs.247.00-278.00 400-500 lbs. $500-600$ lbs.270.00-320.00 500-600 lbs. $300-400$ lbs.247.00-278.00 400-500 lbs. $500-600$ lbs.273.00-300.00 500-600 lbs. $300-400$ lbs.241.00-280.00 500-600 lbs. $700-800$ lbs.240.00-281.00 500-600 lbs. $700-800$ lbs.239.00-251.00 500-600 lbs. $700-800$ lbs.251.00-263.00 275.0-249.50 900-950 lbs. $700-800$ lbs.227.00-235.00 800-900 lbs.FEEDER HOLSTEIN STEERS Large 3SLAUGHTER COWS: and Boning (70-85% lean) 88.00- 110.00, high dressing 100.00- 123.00; low dressing 80.00-97.00. Lean (85-90%) 82.00-96.50 SLAUGHTER BULLS: Vield Grade 1-2 1200-2250 lbs. 109.00- 125.00; high dressing 120.00- 132.00; low dressing 90.00-109.00BRED COWS: br yrs 1258-1520 lbs 2nd to 3rd stage 1650.00-1800.00 per head 	Medium and Large 1 Medium and Large 1   350-400 lbs. 286.00-333.00 300-400 lbs. 276.50-295.00   400-500 lbs. 304.00-343.00 400-500 lbs. 256.00-289.00   500-600 lbs. 277.00-315.00 500-600 lbs. 256.00-289.00   600-700 lbs. 261.00-293.50 600-700 lbs. 255.00-269.50   700-800 lbs. 250.00-263.00 700-800 lbs. 240.00-261.00   800-900 lbs. 248.00-256.10 pkg 825 lbs. 230.00   Pkg 956 lbs. 180.00 180.00 114.00, high dressing 102.50-   131.00; high dressing 105.00- 114.00, high dressing 87.00-96.00. 115.00   BRED COWS: Medium and Large 1 COW & CALF PAIRS: Scarce   1-2 5-8 yrs 1040-1370 lbs 1st to 200-500 lbs mostly steady, 500-600 lbs   3rd stage 1200.00-1625.00 per per 400-500 lbs steady to firm undertone. Heifers under 550 lbs weak to lower undertone, 550-700 lbs mostly steady, 500-600 lbs   steady to 5.00 lower, 750-900 lbs steady to firm undertone. Heifers under 550 lbs weak to lower undertone. Slaughter cows mostly steady.   FEEDER STEERS: FEEDER HEIFERS: Medium and Large 1   400-500 lbs. 283.00-313.00 500-600 lbs. 263.00-300.00 <td< td=""></td<>
1160 lbs 2nd to 3rd stage 1200.00-1400.00 per head   SOUTH CENTRAL MISSOURI WEEKLY SUMMARY (West Plains, Phillipsburg)   Receipts: 3,576 Week ago: 5,356 Year Ago: 4,809   Compared to last week, feeders early week steady to 5.00 lower, late week steers uneven from 2.00 lower to 3.00 higher, heifers under 650   Image: Steady to 5.00 lower, late week steers uneven from 2.00 lower to 3.00 higher, heifers under 650   Image: Steady to 5.00 lower, late week steers uneven from 2.00 lower to 3.00 higher, heifers under 650   Steady to 5.00 to 6.00 higher. Slaughter cows and bulls steady to 2.00 lower. <u>FEEDER HEIFERS:</u> Medium and Large 1   300-350 lbs. 310.00-329.00   400-400 lbs. 259.00-272.00   400-400 lbs. 259.00-272.00   400-400 lbs. 259.00-272.00   400-500 lbs. 208.00   500-600 lbs. 259.00-272.00   400-400 lbs. 259.00-272.00   400-400 lbs. 259.00-272.00   400-400 lbs. 259.00-272.00   400-400 lbs. 259.00-272.00   600-600 lbs. 228.00-255.00   Colspan= 3   LAUGHTER COWS: Breaking and Boning (70-85% lean) 93.00-110.00; low dressing 105.00-110.00; low dressing 105.00-110.00; low dressing 105.00-129.00; high dressi	S0 hd 861 bs.221.1055 hd 803 bs.240.50115 hd 906 lbs.247.1062 hd 833 lbs.219.5055 LAUGHTERBULLS:YieldSLAUGHTER COWS: BreakingGrade 1-21350-2400 lbs 123.50-and Boning, (70-85% lean) 99.00-139.00; high dressing ind 136.00;116.00; high dressing 107.00-low dressing 106.00-122.00116.00; high dressing 83.00-105.00.Lean (85-90%) 89.00-102.00Lean (85-90%) 89.00-102.00SLAUGHTER STEERS: Choice 2SLAUGHTER HEIFERS: Select-3 183.00. Select and Choice 2-3and Choice 2-3 170.00-176.00.174.50-177.50.Select 1-2 175.50-177.50.BRED COWS: Medium and Large 1 2-8 yrs 1138-1385 lbs 2nd to 3rd stage 1900.00-2675.00; bot of stage 1900.00-2675.00; bot not of stage 1900.00-2675.00; bot of stage 1900.00-2675.00; bot of stage 1750.00> 5 yrs 1392 lbs 3rd stage 1750.00Ib calves 2500.00-3400.00 per pair 

### SOUTHEAST MISSOURI WEEKLY SUMMARY

(Jackson and Farmington)

Receipts: 1,315 Week ago: 1,082 Year ago: 2,182 Compared to last week, steers and heifers lower undertone. Slaughter cows and bulls 1.00 lower.

	ER STEERS: m and Large 1	FEEDER HEIFERS: Medium and Large 1		
300-400 lbs. 400-500 lbs. 500-600 lbs. 600-700 lbs. 700-800 lbs. 800-900 lbs.	271.00-294.00 255.00-286.00 240.00-285.00 210.00-265.00 221.00-244.00 215.00-234.00	400-500 lbs. 500-600 lbs. 600-700 lbs. 700-800 lbs.	$\begin{array}{c} 225.00\text{-}300.00\\ 240.00\text{-}275.00\\ 220.00\text{-}264.00\\ 210.00\text{-}235.00\\ 210.00\text{-}230.00\\ 198.00\text{-}215.00 \end{array}$	
SLAUGHTER Grade 1-2 1	BULLS: Yield 325-2170 lbs. 88.00-	SLAUGHTER and Boning (75-	<u>COWS:</u> Breaking -85% lean) 84.00-	

109.00; high dressing 112.00-126.00 96.00; high dressing 97.00-116.00. Lean (85-90% lean)

(85-90% lean) 65.00-86.00

BRED COWS: Medium and Large 2 COW & CALF PAIRS: Scarce couple 2-8 yrs 930-1260 lbs 1st to 2nd stage 1182.00-1300.00 per head

1300.00-1430.00 per head

300 lb calves 1585.00 per pair

#### EAST CENTRAL MISSOURI WEEKLY SUMMARY (Cuba, Vienna)

Receipts: 1,547 Week ago: 1,900 Year ago: 1,657 Compared to last week, steers 3.00 to 12.00 lower. Heifers under 475 lbs steady to 8.00 higher, over 475 lbs steady to 12.00 lower. Slaughter cows steady.

<u>FEEDER S</u> Medium an		<u>FEEDER HEIFERS</u> : Medium and Large 1		
400-500 lbs. 500-600 lbs. 600-700 lbs. 700-800 lbs.	297.50-317.50 260.00-300.50 245.00-270.00 241.00-246.00	400-500 lbs. 500-600 lbs. 600-700 lbs. Pkg 785 lbs.	272.50-305.00 240.00-264.00 228.50-246.25 234.00	
SLAUGHTER F Grade 1-2 1470-2 130.00; high d 131.00-136.00; fe 106.00-113.00	2070 lbs 106.00- ressing couple	and Boning, (70- 104.50; high	-85% lean) 90.00- dressing 104.00-	
BRED COWS: Large 1-2 2-8 yr 2nd stage 1400.0 yrs 990-1400 lbs 2 1300 00 1430 00 r	s 1010-1305 lbs 00-1910.00; 2-8 2nd to 3rd stage	and Large 2 2-8 with 150-300 lb	<u>PAIRS:</u> Medium yrs 1090-1140 lbs calves 1500.00- 200 lbs with 150-	

### NORTHWEST MISSOURI WEEKLY SUMMARY

(Tina) Receipts: 1,050 Week Ago: 510 Year Ago: 1,428 Compared to last week's light test, steers and heifers steady weak. Slaughter cows steady to 5.00 lower.

	<u>STEERS:</u> and Large 1	FEEDER HEIFERS: Medium and Large 1		
400-500 lbs. 500-600 lbs. Pkg 641 lbs. 107 hd 723 lbs. 900-950 lbs.	306.00-320.00 293.00-300.00 281.00 275.50 242.50-247.60	500-550 lbs. 650-700 lbs.	271.00-300.00 259.00-274.00 260.00-265.50	
		SLAUGHTER C and Boning, (70-8 111.00; low dress Lean (85-90%) 94.	35% lean) 94.00- sing 83.00-97.00.	
BRED COWS:	Scarce	COW & CALF PA	<u>IRS:</u> Scarce	

AFTERNOON NATIONAL SLAUGHTER CATTLE REVIEW Thus far for Friday in the Southern Plains negotiated cash trading has been at a standstill. In the Texas Panhandle the last reported market was on Wednesday with live FOB purchases at 182.00. In Kansas the last reported market was on Tuesday with live FOB purchases at 102.00. In Ruhads allo last Nebraska and Western Combelt negotiated cash trading has been limited on light demand. In Nebraska, a few live FOB purchases traded at 184.00. However, not enough live or dressed purchases for a full market trend in either region. In Nebraska the last reported live FOB purchase market was on Thursday at 183.00. The last reported dressed delivered purchase mar-ket was on Wednesday from 288.00-290.00. In the Western Cornbelt the last reported market was Thursday with live FOB purchases from 183.00-184.00 and dressed delivered purchases, on a light test, at 290.00.

Negotiated Cash Sales:						
Confirmed:	3,587	Week Ago:	5,612	5,612 Year		5,927
Week to date:	89,959	Week Ago:	65,54	3 Ye	ear Ago:	94,564
Live Basis		<b>Steers</b>			Heifers	
Over 80% Choic	e 182.00	0-184.00, avg	183.73		184.00	
65-80% Choice	:	184.00			-	
35-65% Choice	:	-			-	
0-35% Choice		-			184.00	
Total All Grade	s 182.00	0-184.00, avg	183.76		184.00	
Dressed Basis						
Over 80% Choic	e	288.00 290.00		290.00		
65-80% Choice	:			-		
35-65% Choice		-			-	
0-35% Choice		-			-	
Total All Grade	s	288.00			290.00	
<u>All Beef Type</u> Steers/Heifers	<u>Head</u>	<u>Avg Wt</u>	Price Range		<u>e</u> <u>W</u>	td Avg
Live FOB	2,914	1451.6	182.00-184.00		0 1	83.73
Live Del	-	-			-	
Dressed Del	597	895.2	288.00-294.00 289.40		89.40	
Dressed FOB	36	868.0	2	92.00	2	92.00
		MMODITY	TTTTT	оре тр	ENDO	

#### WEEKLY COMMODITY FUTURES TRENDS

Compared to last week, Live Cattle 1.13 to 1.73 lower, Lean Hogs 1.65 to 2.12 higher, Feeder Cattle 4.03 to 4.28 lower.

	Daily Futures Closes				
	Mon.	Tues.	Wed.	Fri.	
Cattle Oct Dec Feb Apr Jun	184.42 188.35 193.17 196.20 190.47	182.12 185.65 190.30 193.47 187.80	182.20 186.02 190.37 193.50 187.90	181.95 185.37 189.60 193.02 187.67	183.07 186.67 190.77 193.92 188.42
Lean Hogs Oct Dec Feb Apr May	79.85 69.50 73.92 80.57 86.17	79.97 69.07 72.72 79.22 84.97	79.92 69.17 73.10 79.37 84.75	80.90 72.27 75.95 81.40 86.22	82.32 73.57 77.57 83.00 87.60
Fdr Cat Oct Nov Jan Mar Apr	253.32 255.70 259.35 262.72 266.57	248.60 250.35 254.27 257.62 261.47	247.77 250.42 254.05 257.50 261.47	247.50 250.30 253.05 256.60 260.77	248.37 250.87 253.77 257.22 261.22
Milk Oct Nov Dec	17.01 17.28 17.48	16.93 17.33 17.56	16.76 17.07 17.40	16.85 17.28 17.49	16.86 17.36 17.57

#### WEEKLY COMMODITY GRAIN FUTURES TRENDS

Compared to last week, Soybeans 0.07 to 0.11 lower, Wheat 0.20 to 0.27 higher, Corn 0.13 to 0.16 higher, KC Wheat 0.10 to 0.12 higher, Soybean Meal 4.00 to 9.10 lower.

	Daily Grain Futures Closes					
	Mon.	Mon. Tues. Wed. Thu. Fri.				
Soybeans Nov Jan Mar May Jul	1277 1296 3/4 1313 1/4 1326 1/2 1333	1272 3/4 1292 1307 1/2 1320 3/4 1326 3/4	1273 1292 1/4 1307 1/4 1320 1/4 1326	1280 3/4 1298 1/2 1312 3/4 1325 1329 3/4	1266 1284 1/2 1299 1/4 1313 1/4 1320 1/2	
Wheat Dec Mar May Jul Sep	564 3/4 596 615 631 646	568 1/2 597 3/4 617 632 3/4 646 3/4	560 589 607 623 637 3/4	578 1/4 607 625 1/2 641 3/4 656 1/2	568 1/4 598 617 634 648 1/2	
Corn Dec Mar May Jul Sep	488 3/4 503 3/4 512 1/4 517 1/4 514	487 1/2 502 1/4 510 1/2 515 511 1/4	486 501 509 1/2 514 1/2 510 3/4	497 1/2 512 1/4 520 1/2 525 1/2 519 1/4	492 507 1/4 515 1/4 520 516 1/4	
KC Wheat Dec Mar May Jul Sep	676 3/4 684 1/2 691 692 1/4 700 1/2	683 1/4 690 1/2 696 1/4 697 1/2 705 1/2	666 1/4 675 1/4 682 684 1/2 693 1/2	690 1/2 697 3/4 703 705 3/4 713 3/4	673 3/4 682 3/4 688 3/4 692 1/4 700 3/4	
SB Meal Oct Dec Jan Mar May	367.60 374.30 372.80 370.10 369.90	363.20 371.70 371.10 369.10 369.60	368.70 372.00 370.90 369.30 370.30	373.60 377.20 375.80 373.20 373.60	367.60 372.10 370.90 368.50 369.10	

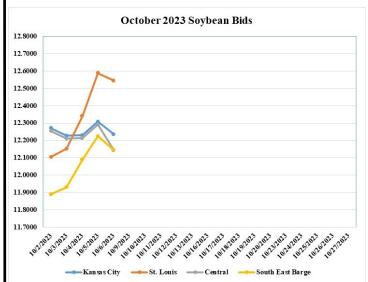
#### Daily Grain Futures Closes

### MISSOURI GRAIN WEEKLY TRENDS

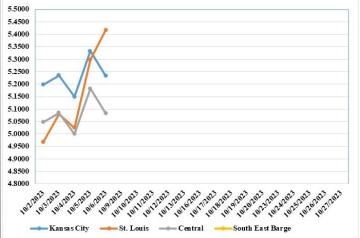
Compared to last week, Soybeans 0.34 lower to 0.51 higher, Wheat 0.27 to 0.90 higher, Corn 0.09 to 0.57 higher, Sorghum 0.15 higher.

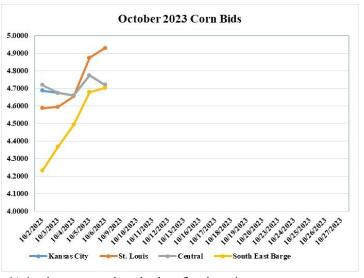
Area	#1 Soybeans	#2 Soft Wheat	#2 Corn	#2 Grain Sorghum
<u>Kansas City</u> Friday** Monday Tuesday Wednesday Thursday Friday	12.10-12.75 12.12-12.52 12.08-12.48 12.08-12.48 12.16-12.56 12.10-12.41	4.97 5.20 5.24 5.15 5.33 5.23	4.52-4.62 4.64-4.74 4.63-4.73 4.61-4.71 4.73-4.83 4.67-4.77	5.02 5.14 5.13 5.11 5.23 5.17
<u>St. Louis</u> Friday** Monday Tuesday Wednesday Thursday Friday	12.00-12.15 12.40-12.17 12.03-12.28 12.23-12.45 12.51-12.67 12.51-12.58	4.50-4.67 4.90-5.04 4.94-5.23 4.85-5.20 5.03-5.56 5.40-5.43	4.32-4.57 4.49-4.69 4.52-4.68 4.63-4.68 4.80-4.96 4.89-4.97	5.73
<u>Central</u> Friday** Monday Tuesday Wednesday Thursday Friday	12.20-12.25 12.22-12.27 12.18-12.23 12.18-12.23 12.26-12.31 12.11-12.16	4.57-4.72 4.95-5.14 4.99-5.19 4.90-5.10 5.08-5.28 4.98-5.18	4.62 4.69-4.74 4.68 4.66 4.78 4.72	
S.E. MO Friday** Monday Tuesday Wednesday Thursday Friday	11.75-11.81 11.77-12.03 11.83-11.99 12.10-12.13 12.08-12.31 11.95-12.31 BUSHEL) *NEW		3.97-4.22 4.09-4.42 4.28-4.43 4.41-4.56 4.64-4.73 4.67-4.77	

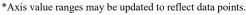
### **MONTHLY GRAIN CROP**



October 2023 Wheat Bids







WHOLESALE FEEDSTUFFS PRICES (DOLLARS PER TON-BULK BASIS)						
Area	Sovbean Hulls PelletsSovbean Meal 46.5-48%Corn 					
Kansas City St. Louis	165.00 n/a	373.60 n/a	262.50 240.00	175.00 164.00		

(PRICES PER BUSHEL) \*NEW CROP \*\*PREVIOUS WEEK'S PRICES \*Bids calculated using Kansas City, St. Louis, and St. Joseph bids

GRAIN CRUSHINGS AND CO=PRODUCTS & PRODUCTION Total corn consumed for alcohol and other uses was 490 million bushels in August 2023. Total corn consumption was down 3 percent from July 2023 but up 1 percent from August 2022. August 2023 usage included 92.3 percent for alcohol and 7.7 percent for other purposes. Corn consumed for beverage alcohol totaled 4.96 million bush-els, up 2 percent from July 2023 and up 24 percent from August 2022. Corn for fuel alcohol, at 443 million bushels, was down 3 percent from July 2023 but up 3 percent from August 2022. Corn consumed in August 2023 for dry milling fuel production and wet milling fuel pro-Adduction was 91.9 percent and 8.1 percent, respectively. **Dry mill co-product production** of distillers dried grains with solubles (DDGS) was 1.78 million tons during August 2023, down slightly from July 2023 and down 5 percent from August 2022. Distillers wet grains (DWG) 65 percent or more moisture was 1.30 million tons in August 2023, down 1 percent from July 2023 and down 2 percent from August 2022. Wet mill com gluten feed production was 257,948 tons during August 2022. Wet corn gluten feed 40 to 60 percent moisture was 207,397 tons in August 2023, down 8 percent from July 2023 down 8 percent from July 2023 but up 10 percent from August 2022. FATS AND OILS: OILSEED CRUSH, PROD, CONSUMPTION

Soybeans crushed for crude oil was 5.07 million tons (169 million bushels) in August 2023, compared with 5.55 million tons (185 million bushels) in July 2023 and 5.25 million tons (175 million bushels) in August 2022. Crude oil produced was 2.01 billion pounds, down 8 percent from July 2023 and down 4 percent from August 2022. Soy-bean once refined oil production at 1.71 billion pounds during August 2023 decreased 2 percent from July 2023 and decreased 2 percent from August 2022. Canola seeds crushed for crude oil was 190,420 tons in August 2023, compared with 209,247 tons in July 2023 and 171,334 tons in August 2022. Canola crude oil produced was 154 million pounds, down 6 percent from July 2023 but up 13 percent from August 2022. Canola once refined oil production, at 155 million pounds during August 2023, was down 7 percent from July 2023 but up 15 percent from August 2022. Cottonseed once refined oil production, at 29.4 million pounds during August 2023, was up 14 percent from July 2023 but down 38 percent from August 2022. Edible tallow production was 85.8 million pounds during August 2022. Labore tailow percent from July 2023 and down 16 percent from August 2023, down 4 ible tallow production was 313 million pounds during August 2023, up 11 percent from July 2023 but down 11 percent from August 2022. Technical tallow production was 109 million pounds during August 2023, up 22 percent from July 2023 but down 3 percent from August 2022. Choice white grease production, at 127 million pounds during August 2023, increased 36 percent from July 2023 and increased 10 percent from August 2022

MISSOURI CROP PROGRESS AND CONDITION								
		2018-2022						
	10/1/23	09/24/23	10/1/22	Average				
Corn mature	92	86	81	84				
Corn harvested	42	28	32	40				
Soybeans dropping leaves	82	64	65	52				
Soybeans harvested	12	4	8	7				
Cotton bolls opening	85	71	81	85				
Cotton harvested	10	2	5	10				
Winter wheat planted	7	2	3	5				
Winter wheat emerged	1	-	-	1				

MISSOURI WEEKLY HAY SUMMARY 10/05/23 Another week in which little has changed in the hay business. Corn harvest is approaching the halfway point in the state. Many farmers are making the switch to cutting beans if they haven't already finished corn. The latest drought monitor has just over 85 percent of the state showing up. Much of the southern 1/3 of the state did see a bit of rain this week An inch to inch and a half seemed to be fairly common totals. The rest of the state was more in the tenth to quarter inch totals. There is still a few guys out baling some hay and still a fair amount of hay being moved around on the roads. Hay prices are steady and demand is moderate. The Missouri Department of Agriculture has a hay directory visit http://mda.mo.gov/abd/haydirectory/ for listings of hay http:/ agebb.missouri.edu/haylst/

Alfalfa - Supreme 250.00-300.00, small square 10.00-15.00 per bale

Alfalfa - Premium 200.00-250.00

Alfalfa - Good 150.00-200.00, small square 5.00-10.00 per bale

Alfalfa - Fair 125.00-150.00

Alfalfa/grass mix - Good/Premium small square 5.00-10.00 per bale

Mixed grass - Good/Premium 150.00-225.00

Mixed grass - Fair/Good 100.00-175.00, small square 5.00-8.00 per bale

Mixed grass - Fair 50.00-100.00 per large round bale

Wheat straw - 4.00-7.00 per small square bale

Please Note: The above volumes (tonnage, acres, and bales) listed are for confirmed trades only, it does not include estimated volume (tonnage) for bids or offers to the trade. List your hay for sale at: <u>Hay Listing Online Form</u>. Explanation of Hay Quality Guidelines: <u>Hay Quality Designation Guidelines</u>. Glossary of Terms:<u>Livestock</u>, <u>Poultry</u>, & <u>Grain Hay Terms</u>

#### **MISSOURI WEEKLY SHEEP/GOAT AUCTION SUMMARY**

Receipts: 804 Week Ago: 1,162 Last Year: 880 SHEEP: Feeder Lambs: Small and Medium 1-2 pkg 35 175.00. Small and Medium 1-2 hair 20-40 lbs 225.00-255.00; 40-50 lbs 205.00-240.00.

Slaughter lambs Choice and Prime 1-3 hair 50-60 lbs 230.00-250.00; 60-80 lbs 180.00-235.00; 85 lbs 172.50-175.00; 90-100 lbs 150.00-155.00; pkg 115 lbs 125.00. Choice 1-3 hair 50-65 lbs 210.00-215.00; 70-80 lbs 165.00-200.00; 88 lbs 145.00-152.50; pkg 92 lbs 110.00. Good 1-2 hair pkg 67 lbs 150.00.

Slaughter ewes Utility and Good 1-3 pkg 131 lbs 65.00; pkg 158 lbs 75.00. Good 2-3 hair 80-125 lbs 90.00-125.00. Utility and Good 1-3 75-135 lbs 75.00-90.00. Cull and Utility 1-2 hair 75-100 lbs 60.00-65.00. Bucks 1-2 hair pkg 195 lbs 85.00.

Replacement ewes Medium and Large 1-2 1-2 yrs 140 lbs exp 130.00; 4-6 yrs 158 lbs exp 90.00.Small and Medium 1-2 hair 1-2 yrs 77-118 lbs exp 157.50-192.50; 2-4 yrs 75-145 lbs exp 112.50-160.00, fleshy 220.00-240.00; 4-6 yrs 112 lbs exp 155.00.

**GOATS:** Feeder Kids: Selection 1 30-50 lbs 275.00-310.00. Selection 2 25-50 lbs 200.00-250.00. Selection 3 25-40 lbs 125.00-165.00; 40-50 lbs 180.00-190.00. Wether kids Selection 3 40-50 lbs 155.00-175.00.

Slaughter kids Selection 1 50-65 lbs 247.50-265.00. Selection 2 50-75 lbs 195.00-220.00. Selection 3 pkg 56 lbs 140.00; pkg 72 lbs 170.00.

Slaughter nannies/does Selection 1-2 50-70 lbs 105.00-130.00, pygmies 175.00: 70-135 lbs 70.00-125.00.

Slaughter bucks/billies Selection 1-2 pkg 58 lbs 100.00; pkg 54 lbs pyg-mies 185.00; pkg 78 lbs pygmies 140.00; 80 lbs 170.00-175.00; 115-145 lbs 165.00-210.00, thin 125.00; pkg 150 lbs 180.00.

Wethers Selection 1-2 pkg 65 lbs 150.00. Wether kids Selection 1 50-65 lbs 240.00-265.00; pkg 102 lbs 320.00. Selection 2 pkg 54 lbs 205.00; pkg 65 lbs 225.00.

Replacement nannies/does Selection 1-2 1-2 yrs exp 63-75 lbs 175.00-210.00; 2-4 yrs 70-100 lbs exp 165.00-210.00.

Explanatory Notes: Stage - Represents estimated lambing/kidding period (Open, Exp=exposed, Bred, Fall = Sep-Nov, Win = Dec-Feb, Spr = Mar-May, Sum=Jun-Aug; w/s = wooled and shorn; /hd= per head; /fam=per family All price CWT unless otherwise noted.

#### MISSOURI DROUGHT MONITOR

MISSOURI DROUGHT MONITOR								
Date	None	<u>D0</u>	<u>D1</u>	<u>D2</u>	<u>D3</u>	<u>D4</u>		
10/03/23	14.59	26.27	31.66	18.44	9.04	0		
09/26/23	18.08	27.05	27.65	18.18	9.04	0		
10/04/22	6.14	30.98	32.74	17.62	10.60	1.92		
	0.2.5			1 80.11		<b>D</b> ( ) ( )		

Reflects percentage of Missouri impacted by drought. D0 Abnormally Dry; D1 Moder-ate Drought; D2 Severe Drought; D3 Extreme Drought; D4 Exceptional Drought

NATIONAL DIRECT DELIVERED FEEDER PIG REPORT 10/06/23 Receipts: 114,545 Week ago: 92,894 Year Ago: 89,5 Year Ago: 89,324 Early weaned pigs and all feeder pigs steady to weak.

Early weaned pigs 10-12 lbs. basis: Cash 51,031 head 13.00-30.00, weighted average 22.67.

Formula 50,831 head 25.10-56.60 weighted average 37.55. Feeder pigs 40 pounds basis: Cash 9,483 head 27.00-50.00, weighted average 41.45. Formula 3,200 head 43.11.

## NATIONAL DAILY DIRECT PRIOR DAY HOG REPORTS FOR 10/06/23

BARROWS AND GILTS (Carcass Basis): 1,268 head Base Carcass Price 69.50-74.50, weighted average 70.95

SOWS (Live Basis) : 6,222 head 300-500 lbs. 15.00-46.00 Over 500 lbs. 23.56-46.00

## MISSOURI WEEKLY DIRECT SLAUGHTER CATTLE REPORT 10/06/23 Weekly Receipts: 280 Week ago: 520 Year ago: 240

As of Friday morning trade is light to moderate with flat dressed sales 1.00 to 2.00 lower and grid dressed sales inactive.

LIVE STEERS & HEIFERS: No sales reported

DRESSED STEERS & HEIFERS: 5 loads Wed 290.00 flat; 2 loads Thu 288.00 flat

GRADE AND WEIGHT (Grid): No sales reported