# Weekly Market Summary

Published by: Missouri Department of Agriculture **Ag Business Development Division Market News Program** 



Chris Chinn, Director Jill Wood, Division Director Tony Hancock, Editor agmarketnews.mo.gov http://www.ams.usda.gov/marketnews.htm

Michael L. Parson, Governor

Volume XLIII, Number 41 ♦ P.O. Box 630, Jefferson City, MO 65102 ♦ (573) 751-4211 ♦ Mon, Oct 16, 2023

### MISSOURI WEEKLY FEEDER CATTLE WEIGHTEDAVERAGE REPORT

Receipts: 16,962 Week ago: 19,529 Year ago: 21,479 Steers and Heifers Medium and Large 1—Weighted average weights and prices

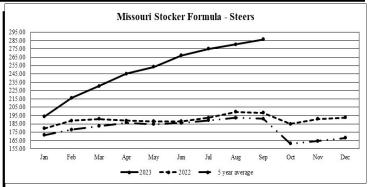
### STEERS: Medium and Large 1

MISSOURI STEER (HEIFER) STOCKER FORMULA 10/16/2023 Monday's Missouri Stocker formula consists of 3318 (3012) head with

a weighted average weight of **536.01** (**526.45**) lbs. and a price value of **277.76** (**243.25**), 0.52 higher (7.20 lower) than last week. This a rolling seven day calculated weighted value which combines all Feeder Steers reported by MDA/USDA Market News Service weighing from 400-649 lbs. in the Medium and Large 1-2 frame and muscle classifications, including all comment cattle except Brahman X. Heifer values are in parentheses.

### MISSOURI WEEKLY CATTLE AUCTION SUMMARY

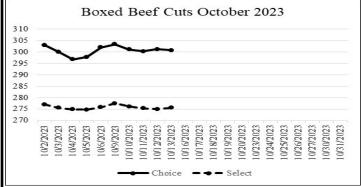
Compared to last week, steers and heifers very uneven with weaned, health program cattle steady to 5.00 higher and unweaned, unvaccinated calves steady to 5.00 lower. A typical October price spread was seen in most sale barns across the state, with the impeding cold weather. Demand for feeders continues to depend a lot on health programs. No hard freeze has been seen yet, but the cooler weather has it on buyers' minds. The supply of feeders was moderate, with the majority of feeders under 600 lbs. Another concern going into the cooler months is hay supply. About 84 percent of the state has been impacted by some level of drought with extreme drought areas mostly in the central to west central areas. Some rainfall was received in areas of the state at the end of last week, but not enough to make much of an impact. Last week's Missouri Crop progress report showed the supply of hay was categorized: 29 percent adequate, 31 percent short, 40 percent very short. Negotiated sales gained a little bit of ground this week, as of Friday's report volume was just under 92,000 head, with live sales mostly 1.00 to 2.00 higher from 183.00 to 185.00, few up to 187.00, and dressed 2.00 to 4.00 higher at 290.00 to 292.00. Boxed beef closed on Friday at 300.80 for Choice and 275.49 for Select, 1.12 lower and 0.29 lower for the week, respectively. The Missouri Stocker formula consists of 3318 head with a weighted average weight of 536.01 and a price value of 277.76, 0.52 higher than a week ago. The steer/heifer spread is 34.51.



HEIFERS: Medium and Large 1

\*Graph is updated the first Monday of each month. Axis value ranges may be updated to

Torrest data points.			
NATIONAL BOXED BEEF CUTOUT/BOXED BEEF CUTS			
<u>DATE</u>	<u>CHOICE</u>	SELECT	TOTAL LOADS
10/09	303.42	277.50	75
10/10	301.06	376.15	217
10/11	300.28	275.30	146
10/12	301.19	275.02	166
10/13	300.80	275.49	92
5 Day Simple Average	301.35	275.89	



\*Axis value ranges may be updated to reflect data points

WEEKLY LIVESTOCK SLAUGHTER 10/14/23			
	<u>CATTLE</u>	<u>HOGS</u>	<u>SHEEP</u>
Week to Date:	617,000	2,609,000	34,000
Last Week:	628,000	2,562,000	34,000
Last Year:	662,000	2,555,000	32,000

The Weekly Market Summary, as well as historical summaries, are available on our website https://agmarketnews.mo.gov/summaries Market News Hotline: 1-573-522-9244

### SOUTHWEST MISSOURI WEEKLY SUMMARY

(Joplin and Springfield)

Receipts: 5,565 Week ago: 6,702 Year Ago: 8,801

Compared to last week, feeders very uneven from 7.00 lower to 3.00 higher. Slaughter cows uneven from 3.00 lower to 4.00 higher. Slaughter bulls steady to 3.00 lower.

FEEDER STEERS:	FEEDER HEIFERS:
Medium and Large 1	Medium and Large 1

300-400 lbs. 400-500 lbs. 500-600 lbs. 600-700 lbs. 700-800 lbs. 800-900 lbs.	280.00-322.50 280.00-320.00 257.50-282.00 250.00-280.00 247.00-262.50 238.00-246.00	400-500 lbs. 500-600 lbs. 600-700 lbs. 700-800 lbs. 39 hd 819 lbs.	268.00-279.00 245.00-267.00 232.00-258.00 219.00-245.00 222.00-235.50 215.00
800-900 lbs.	238.00-246.00		215.00
900-1000 lbs.	218.00-227.00		205.00

### FEEDER HOLSTEIN STEERS Large 3

350-400 lbs. 400-500 lbs. 500-600 lbs. 600-700 lbs. 700-800 lbs. 800-900 lbs.	170.00-171.00 161.00-181.00 150.00-158.00 160.00-179.00 140.00-175.00 169.00-180.00	112.00 125.00 Lean (3 <u>SLAU</u> Grade 125.00 138.50
800-900 lbs. Pkg 955 lbs.	169.00-180.00 150.00	138.50

Medium and Large 1-2 2-8 yrs 1050-1392 lbs 1st stage 1200.00-1300.00, 2nd to 3rd stage 1150.00-1800.00; >8 yrs 1013-1238 lbs 2nd to 3rd stage 1100.00-1635.00

per head BRED HEIFERS: Medium and Large 1-2 couple 2-4 yrs 1158 lbs 2nd to 3rd stage 1325.00 per head

SLAUGHTER COWS: Breaking and Boning (70-85% lean) 89.00-

(85-90%) 82.00-95.00 GHTER BULLS: Yield 1-2 1140-2260 lbs. 108.00-0; high dressing 122.00-0; low dressing 92.00-106.00

BRED COWS: Medium and COW & CALF PAIRS: Medium Large 1 2-8 yrs 1118-1540 lbs and Large 1-2 2-8 yrs 1190-1340 2nd to 3rd stage 1575.00-1700.00. lbs with <150 to 300 lb calves 2000.00-2200.00 per pair.

### SOUTH CENTRAL MISSOURI WEEKLY SUMMARY

(West Plains, Phillipsburg)

Receipts: 3,544 Week ago: 3,576 Year Ago: 5,551 Compared to last week, feeder calves 4.00 to 8.00 higher, spots 10.00 higher, yearlings mostly steady. Slaughter cows and bulls uneven from 4.00 lower to 3.00 higher.

### FEEDER STEERS: FEEDER HEIFERS: Medium and Large 1 Medium and Large 1

300-400 lbs.	307.50-337.50	350-400 lbs.	264.00-287.50
400-500 lbs.	290.00-340.00	400-500 lbs.	249.00-263.00
500-600 lbs.	278.00-297.00		230.00-255.00
600-700 lbs.	253.00-277.00		226.00-244.00
700-750 lbs.	242.00-259.00	700-800 lbs.	228.00-235.00
800-850 lbs.	230.00-238.00		

### FEEDER HOLSTEIN STEERS Large 3

Pkg 888 lbs. 127.00

SLAUGHTER COWS: Breaking and Boning (70-85% lean) 90.00-106.00, high dressing 100.00-120.00; low dressing 82.50-95.00. Lean (85-90%) 75.00-95.00 SLAUGHTER BULLS: Yield Grade 1-2 1120-2665 lbs. 105.00-130.00; high dressing 120.00-

BRED COWS: Medium and COW & CALF PAIRS: Medium Large 1 2-8 yrs 1049-1395 lbs and Large 1-2 2-8 yrs 1175-1335 2nd to 3rd stage 2050.00-2375.00. lbs with 150-300 lb calves Medium and Large 1-2 2-8 yrs 1100-1495 lbs 2nd to 3rd stage 1300.00-1975.00, 1200.00-1525.00 per head BRED HEIFERS: Medium and Large 1-2 couple <2 yrs 1025-1075 lbs 1st to 3rd stage 1100.00-

1150.00 per head

2-8 yrs 1950.00-2275.00 per pair

146.00; low dressing 90.00-118.00

### WEST CENTRAL MISSOURI WEEKLY SUMMARY

(Kingsville, Windsor, Butler)
Receipts: 4,301 Week ago: 4,779 Year ago: 5,020
Compared to last week, feeders uneven with weaned steady to 3.00 higher, and unweaned, fleshy calves steady to 5.00 lower. Slaughter cows mostly steady to firm. FEEDER STEERS: FEEDER HEIFERS:

Medium and Large 1		Medium and Large 1	
300-400 lbs. 400-500 lbs. 500-600 lbs. 600-700 lbs. 700-800 lbs. Pkg 806 lbs.	310.00-335.00 291.00-347.00 284.00-326.00 263.50-290.00 254.75-264.50 248.00	400-500 lbs. 500-600 lbs. 600-700 lbs.	279.00-290.00 260.00-290.00 238.00-269.00 245.00-263.50 219.00-252.75 222.25
SLAUGHTER Grade 1-2 1380	BULLS: Yield	SLAUGHTER	COWS: Breaking

115.00- and Boning (70-85% lean) 89.00-134.00- 115.00, high dressing 105.00-113.00- 127.50 low dressing 91.00-92.00. Lean (85-90%) 84.00-106.00 132.00; high 135.00, low dressing dressing low 113.50 BRED COWS: Medium and Large COW & CALF PAIRS: Medium

2-8 yrs 1100-1250 lbs 1nd to stage 1200.00-1600.00 per and Large 1-2 2-8 yrs 1150-1575 lbs with <150 to 300 lb calves 1800.00-2350.00 per head 1-2 3rd head

### NORTHEAST MISSOURI WEEKLY SUMMARY

(Bowling Green, Kingdom City, Palmyra)

Receipts: 2,596 Week ago: 4,911 Year ago: 3,872 Compared to last week, steers under 550 lbs mostly 5.00 to 8.00 lower, spots 10.00 lower, 550-750 lbs lower undertone, pot of 910 lbs 7.00 lower. Heifers under 600 lbs mostly 5.00 to 10.00 lower, over 600 lbs lower undertone. Slaughter cows steady to 5.00 lower.

<u>FEEDER S</u> Medium and		<u>FEEDER I</u> Medium ar	
400-500 lbs. 500-600 lbs. 600-700 lbs. 700-800 lbs. 850-900 lbs. 900-950 lbs.	299.00-319.00 294.00-308.00 260.00-275.00 255.00-262.75 240.00-247.75 237.50-239.50	500-600 lbs. 650-700 lbs. 20 hd 750 lbs.	268.00-286.00 251.00-261.00 252.50-254.75 228.25 225.75

<u>SLAUGHTER</u> <u>BULLS:</u> Yield <u>SLAUGHTER</u> <u>COWS:</u> Breaking Grade 1-2 1455-2245 lbs 115.00- and Boning, (70-85% lean) 103.00-<u>SLAUGHTER BULLS:</u> Yield SLAUGHTER COWS. Breaking Grade 1-2 1455-2245 lbs 115.00-135.00; low dressing 108.00-115.50; high dressing 113.00-120.00 125.00; low dressing 91.00-103.00. Lean (85-90%) 91.00-99.50

SLAUGHTER STEERS: Choice 2 -3 182.50-185.50 SLAUGHTER HEIFERS: Choice 2-3 182.50-186.00

BRED COWS: Scarce COW/CALF PAIRS: Scarce

### NORTH CENTRAL MISSOURI WEEKLY SUMMARY

(Macon, Unionville, Green City, New Cambria)
Receipts: 2,060 Week ago: 969 Year ago: 739
Compared to two weeks ago, feeders uneven from 3.00 lower to 5.00 higher. Slaughter cows 3.00 to 10.00 lower.

Some sale barns on a bi-weekly schedule and may not have a sale each week.

<u>FEEDER STEERS:</u> Medium and Large 1			HEIFERS: and Large 1
Pkg 406 lbs. 500-600 lbs. 600-700 lbs. Pkg 795 lbs. 46 hd 814 lbs.	267.00-289.00 262.50-283.75	500-600 lbs. 650-700 lbs.	268.00-292.50 267.50-300.00 255.50-270.00 242.00-242.25

<u>SLAUGHTER BULLS:</u> Yield <u>SLAUGHTER COWS:</u> Breaking Grade 1-2 1525-2065 lbs 110.00- and Boning, (70-85% lean) 90.00-BULLS: Yield SLAUGHTER COWS: Breaking 132.50 112.00, high dressing 82.00dressing 115.00; low 85.00-100.00. Lean (85-90%)80.00 -98.00

**BRED COWS: Scarce** COW & CALF PAIRS: Scarce

### SOUTHEAST MISSOURI WEEKLY SUMMARY

(Jackson and Farmington)

Receipts: 983 Week ago: 1,315 Year ago: 1,583 Compared to last week, steers and heifers uneven from 10.00 lower to 4.00 higher, majority of offering lower. Slaughter cows and bulls 3.00 to 5.00 lower.

<u>FEEDER ST</u> Medium and		<u>FEEDER I</u> Medium an	
300-400 lbs. 400-500 lbs. 500-600 lbs. 600-700 lbs. Few 750-800 lbs. Pkg 835 lbs.	264.00-312.00 257.00-280.00 250.00-270.00 236.00-250.00 220.00-223.00 215.00	400-500 lbs. 500-600 lbs. 600-700 lbs.	235.00-272.00 230.00-260.00 220.00-252.00 210.00-247.00 212.00-219.00

SLAUGHTER Grade 1-2 1010-2205 lbs. 90.00- and Boning (75-85% lean) 75.00-105.00; high dressing 105.00- 106.00; high dressing 92.00-124.00; low dressing couple 67.00- 114.00. Lean (85-90% lean)

> Yield **SLAUGHTER COWS**: Breaking 64.00-82.00

BRED COWS: Medium and Large 2 COW & CALF PAIRS: Medium 2-8 yrs 1020-1500 lbs 1st to 2nd and Large 2 2-8 yrs 1000-1025 stage 950.00-1200.00, 2nd to 3rd lbs with 150-300 lb calves stage 1235.00-1925.00 per head

1450.00-1900.00 per pair

EAST CENTRAL MISSOURI WEEKLY SUMMARY (Cuba, Vienna)
Receipts: 1,377 Week ago: 1,547 Year ago: 1,612 Compared to last week, steers 5.00 to 8.00 higher, except some unweaned steady to 5.00 lower. Heifers 3.00 to 12.00 lower. Slaughter cows steady.

FEEDER STEERS: Medium and Large 1		FEEDER HEIFERS: Medium and Large 1	
300-350 lbs. 400-500 lbs. 500-600 lbs. 600-700 lbs. 700-750 lbs.	285.00-333.00	400-500 lbs. 500-600 lbs. Pkg 730 lbs. Pkg 905 lbs.	249.00-264.50 232.00-249.00 215.00 211.50
SLAUGHTER Grade 1-2 1310 127.00; low 116.00	0-2555 lbs 110.00-	and Boning, (70	COWS: Breaking 0-85% lean) 91.50- dressing 103.50- 5-90%) 81.00-94.00

BRED COWS: Medium and COW & CALF PAIRS: Scarce Large 1-2 5-8 ys 1180-1320 lbs 2nd to 3rd stage 1150.00-1600.00 per head

### NORTHWEST MISSOURI WEEKLY SUMMARY

(Tina)

Receipts: 869 Week Ago: 1,050 Year Ago: 1,002 Compared to last week, undertone was steady to firm on feeders on comparable sales. Slaughter cows and bulls steady.

	STEERS: nd Large 1		R HEIFERS: and Large 1
300-400 lbs. 400-500 lbs. 500-600 lbs. 600-700 lbs.	313.00-327.50 297.50-317.50 287.50-317.00 277.00-285.00	400-500 lbs.	285.00 268.00-283.50
<u>SLAUGHTER</u> Grade 1-2 1455- 127.50	BULLS: Yield 2070 lbs 109.00-	and Boning, (70 109.00; couple h	COWS: Breaking 0-85% lean) 93.00-igh dressing 112.00 essing 82.00-92.00. 66.50-108.00
BRED COWS: S	carce	COW & CALF I	PAIRS: Scarce

AFTERNOON NATIONAL SLAUGHTER CATTLE REVIEW
Thus far for Friday in the Southern Plains negotiated cash trade has been limited on moderate demand. The most recent market in the Southern Plains was Wednesday with live FOB purchases at 183.00 In Nebraska negotiated cash trade has been slow on moderate demand. Compared to Thursday live FOB purchases traded 1.00 higher at 186.00, on a light test. The most recent dressed delivered market was Thursday at 292.00. In the Western Cornbelt negotiated cash trade has been slow on moderate demand. There has been a few purchases at 187.00, however not enough purchases for a market trend. The most recent live FOB purchases was Thursday from 184.00-186.00 mostly at 185.00. The most recent dressed delivered purchase market was Thursday from 290.00-292.00.

Negotiated Cash Sales:							
Confirmed:	<b>Confirmed:</b> 9,714 <b>Week Ago:</b> 3,587 <b>Year Ago:</b> 9,879						
Week to date:	91,849	Week Ago:	89,959	Year Ago:	68,242		
7. 7. 1							

Live Basis	<u>Steers</u>	<u>Heifers</u>
Over 80% Choice	184.00-187.00, avg 186.06	182.00-186.00, avg 185.56
65-80% Choice	186.00	184.00-186.00, avg 185.21
35-65% Choice	184.00	-
0-35% Choice	-	-
Total All Grades	184.00-187.00, avg 185.89	182.00-186.00, avg 185.37
<u>Dressed Basis</u>		
Over 80% Choice	292.00-294.00, avg 293.60	-
65-80% Choice	292.00	-
35-65% Choice	-	-
0-35% Choice	-	-
<b>Total All Grades</b>	292.00-294.00, avg 293.25	-

All Beef Type Steers/Heifers	<u>Head</u>	Avg Wt	Price Range	Wtd Avg
Live FOB	8,416	1426.6	180.00-187.50	185.84
Live Del	106	1370.3	185.00-186.00	185.64
Dressed Del	1,091	907.2	292.00-294.00	293.68
Dressed FOB	70	953.0	290.00	290.00

### WEEKLY COMMODITY FUTURES TRENDS

Compared to last week, Live Cattle 0.08 to 2.05 higher, except Apr and Jun 0.07 to 0.72 lower, Lean Hogs 0.40 to 4.07 lower, Feeder Cattle Oct and Nov 0.70 to 1.50 higher, others 1.52 to 2.30 lower.

Daily Futures Closes					
	Mon.	Tues.	Tues. Wed. Thu.		Fri.
Cattle Oct Dec Feb Apr Jun	182.37 185.35 189.62 192.80 187.27	182.57 185.00 189.32 192.40 186.75	184.50 186.97 191.25 193.97 187.85	185.40 187.80 192.00 195.00 188.97	185.12 186.75 190.92 193.85 187.70
Lean Hogs Oct Dec Feb Apr May	81.97 72.47 76.67 82.50 87.22	81.95 71.42 75.70 81.85 86.87	82.15 69.97 74.67 81.00 86.12	82.10 70.10 75.02 81.52 86.62	81.92 69.50 74.35 81.30 86.62
Fdr Cat Oct Nov Jan Mar Apr	246.90 249.65 251.85 255.42 259.55	247.95 250.35 251.85 254.75 258.85	250.17 252.00 253.30 255.87 259.90	252.02 253.57 254.47 256.95 261.02	249.87 251.57 252.25 254.92 259.27
Milk Oct Nov Dec	16.88 17.50 17.69	16.85 17.33 17.59	16.84 17.23 17.49	16.93 17.30 17.60	16.84 17.41 17.59

### WEEKLY COMMODITY GRAIN FUTURES TRENDS

Compared to last week, Soybeans 0.12 to 0.16 higher, Wheat 0.01 to 0.11 higher, Corn 0.01 higher, KC Wheat 0.02 to 0.04 lower, Soybean Meal 10.60 to 20.00 higher.

### Daily Grain Futures Closes

	Mon.	Tues.	Wed.	Thu.	Fri.
Soybeans Nov Jan Mar May Jul	1264 1/4 1282 1/2 1295 3/4 1308 1/2 1315 1/4	1271 1/2 1289 1/4 1300 1/2 1312 1317 3/4	1252 1/2 1272 1/4 1285 1298 1304 3/4	1290 1308 3/4 1319 1/2 1332 1338 1/4	1280 1/4 1300 1312 3/4 1326 1332 1/2
Wheat Dec Mar May Jul Sep	572 3/4 603 1/2 623 1/4 640 3/4 655	558 1/2 590 610 1/2 628 3/4 643 1/2	556 587 1/4 607 1/4 625 1/4 640	571 1/2 601 1/2 619 3/4 636 1/4 650 1/4	579 3/4 606 1/4 622 1/2 636 3/4 649 1/2
Corn Dec Mar May Jul Sep	488 1/4 503 3/4 512 517 513	485 1/2 501 1/4 509 1/4 514 1/2 511 1/4	488 503 3/4 511 3/4 516 3/4 513 3/4	496 511 1/2 519 1/2 524 1/4 519 3/4	493 1/4 508 1/2 516 1/2 521 3/4 517 3/4
KC Wheat Dec Mar May Jul Sep	686 694 3/4 700 1/2 704 1/4 712 3/4	671 1/4 680 1/4 686 1/4 690 1/4 699	667 1/4 676 1/4 682 686 694 3/4	675 684 690 693 1/2 702 3/4	669 678 1/2 684 3/4 688 1/4 698
SB Meal Oct Dec Jan Mar May	370.90 374.60 373.50 371.00 371.20	372.003 77.50 376.20 373.60 373.40	374.30 377.1 0375.00 371.80 371.40	387.60 392.90 389.20 383.90 382.80	387.60 390.00 385.90 381.00 379.70

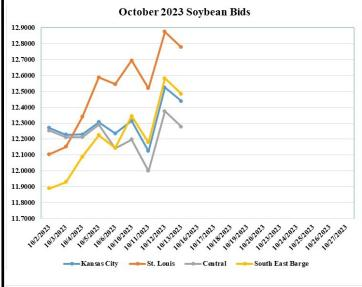
### **MISSOURI GRAIN WEEKLY TRENDS**

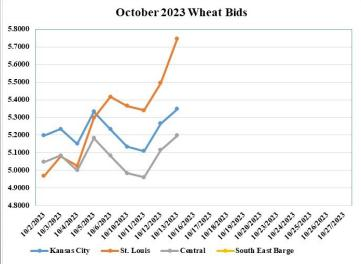
Compared to last week, Soybeans 0.14 to 0.34 higher, Wheat 0.11 to 0.55 higher, Corn 0.01 to 0.16 higher, Sorghum 0.01 higher.

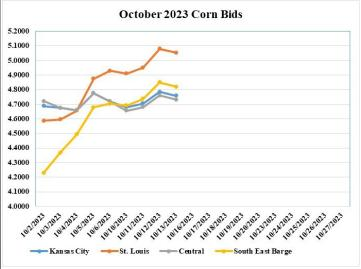
Area	#1 Soybeans	#2 Soft Wheat	#2 Corn	#2 Grain Sorghum
Kansas City Friday** Monday Tuesday Wednesday Thursday Friday	12.10-12.41 Holiday 12.17-12.47 11.98-12.28 12.35-12.65 12.30-12.55	5.23 5.14 5.11 5.27 5.35	4.67-4.77 4.61-4.76 4.63-4.78 4.71-4.86 4.68-4.83	5.17 5.11 5.13 5.21 5.18
St. Louis Friday** Monday Tuesday Wednesday Thursday Friday	12.51-12.58 Holiday 12.67-12.73 12.51-12.54 12.87-12.88 12.77-12.78	5.40-5.43 5.34-5.40 5.31-5.37 5.47-5.53 5.55-5.95	4.89-4.97 4.88-4.95 4.93-4.97 5.08 5.05	5.67 5.61 5.63 5.71 5.68
Central Friday** Monday Tuesday Wednesday Thursday Friday	12.11-12.16 Holiday 12.17-12.22 11.98-12.03 12.35-12.40 12.25-12.30	4.98-5.18 4.89-5.09 4.86-5.06 5.02-5.22 5.10-5.30	4.72 4.66 4.68 4.76 4.73	
S.E. MO Friday** Monday Tuesday Wednesday Thursday Friday	11.95-12.31 Holiday 12.28-12.38 12.09-12.28 12.48-12.65 12.38-12.55		4.67-4.77 4.67-4.71 4.70-4.78 4.83-4.86 4.79-4.83	

(PRICES PER BUSHEL) \*NEW CROP \*\*PREVIOUS WEEK'S PRICES \*Bids calculated using Kansas City, St. Louis, and St. Joseph bids

### **MONTHLY GRAIN CROP**







\*Axis value ranges may be updated to reflect data points.

WHOLESALE FEEDSTUFFS PRICES (DOLLARS PER TON-BULK BASIS)							
Area Soybean Hulls Pellets Soybean Meal 46.5-48% Corn Gluten Pellets Middlings							
Kansas City St. Louis	191.25 n/a	393.50 n/a	235.00 235.00	165.00 155.00			

### **CROP PRODUCTION**

Corn production for grain is forecast at 15.1 billion bushels, down less than 1 percent from the previous forecast but up 10 percent from 2022. Based on conditions as of October 1, yields are expected to average 173.0 bushels per harvested acre, down 0.8 bushel from the previous forecast and down 0.4 bushel from last year. Area harvested for grain, forecast at 87.1 million acres, is unchanged from the previous forecast but up 10 percent from the last year.

**Soybean** production for beans is forecast at 4.10 billion bushels, down 1 percent from the previous forecast and down 4 percent from 2022. Based on conditions as of October 1, yields are expected to average 49.6 bushels per acre, down 0.5 bushel from the previous forecast but equal to 2022. Area harvested for beans in the United States is forecast at 82.8 million acres, unchanged from the previous forecast but down 4 percent from 2022.

All cotton production is forecast at 12.8 million 480-pound bales, down 2 percent from the previous forecast and down 11 percent from 2022. Based on conditions as of October 1, yields are expected to average 767 pounds per harvested acre, down 19 pounds from the previous forecast and down 183 pounds from 2022. Upland cotton production is forecast at 12.5 million 480-pound bales, down 2 percent from the previous forecast and down 11 percent from 2022. Pima cotton production is forecast at 356,000 bales, unchanged from the previous forecast but down 24 percent from 2022. All cotton area harvested is forecast at 8.02 million acres, unchanged from the previous forecast but up 10 percent from 2022

MISSOURI CROP PROGRESS AND CONDITION						
	,	Week Ending		2018-2022 Average		
	10/08/23	10/08/23   10/01/23   10/08/22				
Corn mature	96	92	91	93		
Corn harvested	56	42	50	54		
Soybeans dropping leaves	91	82	85	70		
Soybeans harvested	27	12	20	17		
Cotton bolls opening	92	85	96	93		
Cotton harvested	23	10	13	20		
Winter wheat planted	14	7	11	14		
Winter wheat emerged	2	1	3	5		

### **MISSOURI WEEKLY HAY SUMMARY 10/12/23**

A few places across the state got some rain to settle dust, with a little improvement to drought conditions. About 84 percent of Missouri is included on the drought monitor, with extreme drought in the central to west central areas. Cooler temperatures in the morning showed a hint of fall before the warmer temperatures later this week. The cooler weather is expected back by the weekend. Some late season hay is still being baled and there are some reports of corn stalks being baled behind the combines. Hay prices are mostly steady and demand is moderate.

Alfalfa - Supreme 250.00-300.00, small square 10.00-15.00 per bale

Alfalfa - Premium 200.00-250.00

Alfalfa - Good 150.00-200.00, small square 5.00-10.00 per bale

Alfalfa - Fair 125.00-150.00

Alfalfa/grass mix - Good/Premium small square 5.00-10.00 per bale

Mixed grass - Good/Premium 150.00-225.00

Mixed grass - Fair/Good 100.00-175.00, small square 5.00-8.00 per bale

Mixed grass - Fair 50.00-100.00 per large round bale

Wheat straw - 4.00-7.00 per small square bale

# Please Note: The above volumes (tonnage, acres, and bales) listed are for confirmed trades only, it does not include estimated volume (tonnage) for bids or offers to the trade. List your hay for sale at: <a href="Hay Listing Online Form">Hay Called Parties of Part

### MISSOURI WEEKLY SHEEP/GOAT AUCTION SUMMARY

Receipts: 495 Week Ago: 804 Last Year: 490

SHEEP: Feeder Lambs: Small and Medium 1-2 pkg 35 lbs 200.00.

Slaughter lambs Choice and Prime 1-3 hair 40-85 lbs 190.00-220.00. Choice 1-2 hair 40-80 lbs 167.50-185.00.

Replacement ewes Medium and Large 1-2 2-4 yrs 77-92 lbs exp 140.00-42.50; 4-6 yrs 105 lbs exp 112.50.

GOATS: Feeder Kids: Selection 1-2 pkg 38 lbs 200.00.

Slaughter kids Selection 1-2 45-95 lbs 185.00-195.00. Selection 2 50-70 lbs 172.50-182.50.

Slaughter nannies/does Selection 1-2 100-155 lbs 180.00.

Explanatory Notes: Stage - Represents estimated lambing/kidding period (Open, Exp=exposed, Bred, Fall = Sep-Nov, Win = Dec-Feb, Spr = Mar-May, Sum=Jun-Aug; w/s = wooled and shorn; /hd= per head; /fam=per family All price CWT unless otherwise noted.

### MISSOURI DROUGHT MONITOR

<u>Date</u>	None	<u>D0</u>	<u>D1</u>	<u>D2</u>	<u>D3</u>	<u>D4</u>
10/10/23	16.12	24.18	31.67	17.73	10.30	0
10/03/23	14.59	26.27	31.66	18.44	9.04	0
10/11/22	0	27.14	35.64	23.84	10.83	2.55

Reflects percentage of Missouri impacted by drought. D0 Abnormally Dry; D1 Moderate Drought; D2 Severe Drought; D3 Extreme Drought; D4 Exceptional Drought

NATIONAL DIRECT DELIVERED FEEDER PIG REPORT 10/13/23 Receipts: 112,727 Week ago: 114,545 Year Ago: 85,196 Early weaned pigs steady to 1.00 higher. All feeder pigs steady to 3.00 higher. Early weaned pigs 10-12 lbs. basis: Cash 66,600 head 13.00-

30.00, weighted average 23.68. Formula 35,069 head 30.69-55.24 weighted average 44.98 Feeder pigs 40 pounds basis: Cash 11,058 head 24.00-49.50, weighted average 44.35

## NATIONAL DAILY DIRECT PRIOR DAY HOG REPORTS FOR 10/13/23

BARROWS AND GILTS (Carcass Basis): 4,372 head Base Carcass Price 68.00-76.00, weighted average 73.77

SOWS (Live Basis): 6,588 head 300-500 lbs. 17.00-49.00 Over 500 lbs. 24.00-51.00

## MISSOURI WEEKLY DIRECT SLAUGHTER CATTLE REPORT 10/13/23

Weekly Receipts: 440 Week ago: 280 Year ago: Trading as of Friday morning, trade is light to moderate with flat dressed sales 2.00 to 3.00 higher and grid dressed sales 3.00 higher.

LIVE STEERS & HEIFERS: No sales reported

**DRESSED STEERS & HEIFERS:** 5 loads Flat 291.00-292.00

GRADE AND WEIGHT (Grid): late last Fri 4 loads 294.00; 2 loads Thu 297.00

Click here for the current National Crop Progress Click here for the current Missouri Crop Progress
The current hay directory can be found at: Hay Directory.