Weekly Market Summary

Published by: Missouri Department of Agriculture Ag Business Development Division Market News Program



Chris Chinn, Director Jill Wood, Division Director Tony Hancock, Editor <u>agmarketnews.mo.gov</u> http://www.ams.usda.gov/marketnews.htm

Michael L. Parson, Governor

Volume XLIII, Number 45 + P.O. Box 630, Jefferson City, MO 65102 + (573) 751-4211 + Mon, Nov 13, 2023

MISSOURI WEEKLY FEEDER CATTLE WEIGHTEDAVERAGE REPORT

Receipts: 35,458 Week ago: 17,719 Year ago: 34,667 Steers and Heifers Medium and Large 1—Weighted average weights and prices

STEERS: Medium and Large 1

HEIFERS: Medium and Large 1

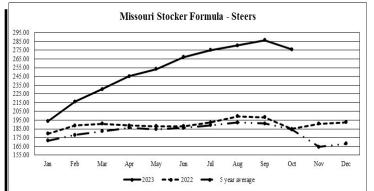
331 lbs. 296.32 522 lbs. 282.11	735 lbs. 242.38 927 lbs.	225.43 276 lbs. 257.43 472 lbs. 251.82	2 677 lbs. 236.28 868 lbs. 206.79
379 lbs. 304.63 573 lbs. 267.06	766 lbs. 239.27 986 lbs.	216.76 322 lbs. 262.15 520 lbs. 243.83	734 lbs. 233.53 940 lbs. 200.49
429 lbs. 295.29 623 lbs. 257.00	823 lbs. 230.84	378 lbs. 255.79 572 lbs. 243.30	6 760 lbs. 222.60 977 lbs. 208.75
475 lbs. 293.82 672 lbs. 246.97	870 lbs. 233.13	429 lbs. 256.66 625 lbs. 231.88	8 811 lbs. 212.44

MISSOURI STEER (HEIFER) STOCKER FORMULA 11/10/2023 Monday's Missouri Stocker formula consists of **7278 (6385)** head with a weighted average weight of **544.96 (532.32)** lbs. and a price value of **263.94 (232.32)**, 11.44 lower (7.30 lower) than last week. This a rolling seven day calculated weighted value which combines all Feeder Steers reported by MDA/USDA Market News Service weighing from 400-649 lbs. in the Medium and Large 1 and Medium and Large 1-2 frame and muscle classifications, including all comnent cattle except Brahman X. Heifer values are in parentheses.

MISSOURI WEEKLY CATTLE AUCTION SUMMARY

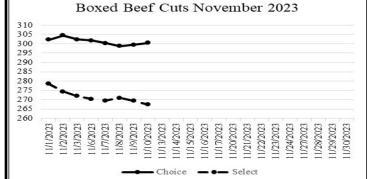
Compared to last week, feeders sold 10.00 to 15.00 lower. Markets started out the week slightly higher following last week's gains but that took a sharp turn Tuesday as futures markets closed much lower. Technical sell offs and computerized trading in this modern fast paced world resulted in futures markets seeing big losses for the week. Buyers struggled at the barns as it was a full time job reducing bids fast enough to get cattle bought in a way that they could still protect them. The supply of feeders was moderate and included a few special type sales. Calves continue to make up much of the offering but there was several load lots of yearlings. Demand was light to moderate as buyers were just not willing to get into many bidding wars with the markets falling at such a rate. Once again this week there was several load lots of 700-750 lb. heifers sold at various action. Most sold from 230.00-237.50 with one load at 243.50 that was nearly 10.00 lower than equal quality and type of heifers sold for last week. Light seven weight steers only saw a few instances over 250.00 this week and it wasn't but weeks ago some of those loads were into the 280's. Along the same lines only a very few light five weight steers were able to find any prices that began with a 3 this week. Boxed beef cutouts lost a bit more ground this week. Choice closed at 300.46, down 2.34 and select closed at 267.42, down 4.59 compared to last Friday. Negotiated feedlot sales as of the Friday afternoon came in at only 47K head chain speed continues to be slow as packers reduce slaughter thus reducing need to negotiate for any cattle. Live sales were reported mostly from 178.00-181.50 and dressed sales at 283.00-287.00. Missouri Stocker formula consists of 7278 head with a weighted average weight of 544.96 lbs. and a price value of 263.94, 11.44 lower than a week ago. The steer/heifer spread is 31.22.

The Weekly Market Summary, as well as historical summaries, are available on our website <u>https://agmarketnews.mo.gov/summaries</u> Market News Hotline: 1-573-522-9244



*Graph is updated the first Monday of each month. Axis value ranges may be updated to reflect data points.

NATIONAL BOXED BEEF CUTOUT/BOXED BEEF CUTS					
<u>DATE</u>	<u>CHOICE</u>	<u>SELECT</u>	TOTAL LOADS		
11/06	301.72	270.36	87		
11/07	300.38	269.48	207		
11/08	298.75	271.03	135		
11/09	299.42	269.42	133		
11/10	300.46	267.42	138		
5 Day Simple Average	300.15	269.54			



WEEKLY LIVESTOCK SLAUGHTER 11/11/23						
CATTLE HOGS SHEEP						
Week to Date:	618,000	2,576,000	38,000			
Last Week:	632,000	2,671,000	36,000			
Last Year:	670,000	2,501,000	37,000			

SOUTHWEST MISSOURI WEEKLY SUMMARY (Joplin and Springfield) Receipts: 10,495 Week ago: 4,330 Year Ago: 13,239 Compared to last week, feeders uneven with early week 3.00 to 9.00 higher and late week 5.00 to 9.00 lower. Slaughter cows steady to 5.00	
lower and bulls steady to 4.00 lower. <u>FEEDER STEERS:</u> Medium and Large 1 FEEDER HEIFERS: Medium and Large 1	sold 2.00-6.00 lower. <u>FEEDER STEERS:</u> Medium and Large 1 Medium and Large 1
300-400 lbs.276.00-325.00300-400 lbs.240.00-297.00400-500 lbs.265.00-320.00400-500 lbs.223.00-282.00500-600 lbs.246.00-295.00500-600 lbs.211.00-259.00600-700 lbs.237.00-270.50600-700 lbs.220.00-236.00700-800 lbs.219.00-254.00700-800 lbs.204.00-239.25800-900 lbs.226.00-236.00800-900 lbs.207.50-221.00	300-400 lbs. 278.00-335.00 300-400 lbs. 224.00-264.00 400-500 lbs. 275.00-316.00 400-500 lbs. 239.00-260.00 500-600 lbs. 246.00-314.50 500-600 lbs. 224.00-253.50 600-700 lbs. 235.00-269.00 600-700 lbs. 216.00-247.50 700-800 lbs. 224.00-241.75 700-800 lbs. 194.00-237.00 800-850 lbs. 224.75-235.00 8800-900 lbs. 209.00-210.00 900-950 lbs. 216.50-227.85 104.0000 lbs. 209.00-210.00
600-700 lbs.237.00-270.50600-700 lbs.220.00-236.00700-800 lbs.219.00-254.00700-800 lbs.204.00-239.25	700-800 lbs. 224.00-241.75 1700-800 lbs. 194.00-237.00 800-850 lbs. 216.50-227.85 209.00-210.00 SLAUGHTER_BULLS: Yield SLAUGHTER_COWS: Breaking Grade 1-2 1285-2045 lbs 111.50- and Boning (70-88% lcan) 77.50- 122.50; high dressing 107.50- 114.00 low dressing 50.00-86.00. Lang (85-90%) 64.00-83.00 BRED COWS: Medium and Large COW & CALF PAIRS: Medium 1-2 5-8 yrs 1347 lbs 2nd to 3rd and Large 1.5-8 yrs 1450 lbs with 150-300 bb calves 1935.00 per pair 150-300 bc laves 1935.00 per pair Receipts: 6.294 Week ago: 5,155 Year ago: 4,378 Compared to last week, steers and heffers carly week steady to 5.00 lower except spots 5.00 to 8.00 lower on heifers. Late week feeders mostly 10.00 to 20.00 lower. Slaughter cows: breaking cows mostly 6.00 to 12.00 lower, boning and lean cows steady to 5.00 lower. FEEDER STEERS: Medium and Large 1 400-500 lbs. 221.00-246.00 600-700 lbs. 221.00-246.01 600-700 lbs. 229.00-243.75 600-600 lbs. 220.00-246.02 600-700 lbs. 221.00-246.01 600-700 lbs.
BRED HEIFERS: Scarce	Grade 1-2 1470-2655 lbs 110.00- and Boning, (70-85% lean) 86.50- 132.00; low dressing 107.00- 105.00; high dressing 101.00- 117.00 low dressing 107.00- 113.50; low dressing 74.00-95.50. Lean (85-90%) 80.00-94.00 80.00-94.00 80.00-94.00 80.00-94.00
	BRED COWS: Scarce COW & CALF PAIRS: Scarce

SOUTHEAST MISSOURI WEEKLY SUMMARY (Jackson and Farmington)

Receipts: 1,621 Week ago: 1,430 Year ago: 1,864 Compared to last week, steers and heifers uneven from 12.00 lower to 10.00 higher. Slaughter cows 3.00 to 5.00 lower and slaughter bulls steady to 3.00 lower.

<u>FEEDER S</u> Medium and		<u>FEEDER HI</u> Medium and	
300-400 lbs. 400-500 lbs. 500-600 lbs. 600-700 lbs. 700-800 lbs. 17 hd 827 lbs.	245.00-292.50 247.00-295.00 235.00-269.00 230.00-249.00 216.00-228.00 218.00	400-500 lbs. 500-600 lbs. 600-650 lbs.	222.00-265.00 217.00-240.00 199.00-240.00 208.00-229.00 227.00-228.00

SLAUGHTER BULLS: Yield SLAUGHTER COWS: Breaking Grade 1-2 980-2140 lbs. 86.50-and Boning (75-85% lean) 73.00-105.00; high dressing 105.50-91.00; high dressing 90.00-97.00. 120.00

Lean (85-90% lean) 65.00-77.00

BRED COWS: Medium and Large COW & CALF PAIRS: Medium 2 2-8 yrs 995-1425 lbs 2nd to 3rd and Large 2 >8 yrs 1125 lbs with stage 1000.00-1310.00 per head 150-300 lb calves 1300.00 per pair

EAST CENTRAL MISSOURI WEEKLY SUMMARY

(Cuba, Vienna) Receipts: 4,003 Week ago: 1,207 Year ago: 3,773 Compared to last week, feeders mostly 10.00 lower, spots 15.00 lower. Slaughter cows 3.00 to 5.00 lower.

<u>FEEDER STEERS:</u> Medium and Large 1	:	<u>FEEDER HEIFERS</u> : Medium and Large 1		
400-500 lbs. 270.00-307 500-600 lbs. 261.00-293 600-700 lbs. 239.00-261 700-800 lbs. 230.00-240 12 hd 880 lbs. 222	.00 500- .00 600- .50 700-	-500 lbs. -600 lbs. -700 lbs. -800 lbs.	235.00-271.00 225.00-242.00 223.50-241.00 200.00-216.00	
Grade 1-2 1380-2225 lbs 109. 119.00; high dressing 127.	00- and 00- 99.50 00- low 0	Boning, (70-85); high dressin	<u>DWS:</u> Breaking 5% lean) 85.00- g 98.00-107.00; 85.50. Lean (85	
BRED COWS: Medium a Large 1-2 2-8 yrs 1065-1408 1st to 3rd stage 1275.00-1650 per head	lbs and l .00 rebre lb ca	Large 1 2-8 yr. ed 1st to 2nd s ilves 2400.00-2	<u>AIRS:</u> Medium s 1250-1350 lbs stage with >300 2900.00; >5 yrs a >300 lb calves	

NORTHWEST MISSOURI WEEKLY SUMMARY

2125.00-2150.00 per pair

(Tina) Receipts: 1,745 Week Ago: 422 Year Ago: 1,664 Compared to two weeks ago, feeder calves 2.00 to 5.00 higher, year-lings steady to firm. Slaughter cows and bulls mostly 2.00 to 4.00 lower.

<u>FEEDER STEERS:</u> Medium and Large 1		<u>FEEDER HEIFERS</u> : Medium and Large 1		
Pkg 394 lbs. 400-500 lbs. 500-600 lbs. 600-700 lbs. 700-800 lbs. 800-850 lbs.	319.25 282.50-308.50 273.00-298.00 247.00-277.00 240.00-255.00 230.00-248.00	500-600 lbs. 600-700 lbs. 700-800 lbs.	277.00-284.00 255.00-279.50 233.00-264.00 224.00-250.25 224.00-238.00 213.00 215.50	
Grade 1-2 1395-		and Boning, (7 106.00; high	<u>COWS:</u> Breaking 0-85% lean) 83.00- dressing 106.00- essing 62.00-77.00. 76.00-98.00.	
BRED COWS: S	carce	COW & CALF	PAIRS: Scarce	

AFTERNOON NATIONAL SLAUGHTER CATTLE REVIEW

So far for Friday negotiated cash trading has been at a standstill in the Southern Plains. In Nebraska negotiated cash trading has been limited on light demand. In the Western Cornbelt negotiated cash trading has been mostly inactive on very light demand. Not enough purchases in any region for a market trend. The last reported market in all regions was on Thursday. In the Texas Panhandle live FOB purchases traded at 181.00. In Kansas live FOB purchases traded at 180.00. In Nebraska live FOB purchases traded at 181.50 and dressed delivered purchases traded at 287.00. In the Western Cornbelt live FOB purchases traded from 178.00-180.00 and dressed delivered purchases traded from 283.00-287.00.

Negotiated Cash Sales:						
Confirmed:	2,631	Week Ago:	27,77	0	Year Ago	: 2,998
Week to date:	47,311	Week Ago:	34,46	4	Year Ago	: 99,410
Live Basis		<u>Steers</u>			Heife	ers
Over 80% Choice	e	-			174.0	00
65-80% Choice		-			-	
35-65% Choice					-	
0-35% Choice		-			-	
Total All Grades		-			174.0	00
Dressed Basis						
Over 80% Choice	e	-		- 276.00		00
65-80% Choice						
35-65% Choice		-			-	
0-35% Choice		-			-	
Total All Grades		-			276.0	00
<u>All Beef Type</u> <u>Steers/Heifers</u>	<u>Head</u>	<u>Avg Wt</u>	Price Range		Wtd Avg	
Live FOB	1,175	1410.1	174.00-182.00 178.2		178.25	
Live Del	281	1391.2	176.00-183.00 179.38		179.38	
Dressed Del	1,175	928.4	276.00-287.00 277.52		277.52	
Dressed FOB	-	-		-		-

WEEKLY COMMODITY FUTURES TRENDS

Compared to last week, Live Cattle 9.70 to 10.90 lower, Lean Hogs 0.10 to 0.80 higher, Feeder Cattle 10.88 to 13.85 lower.

	Daily Futures Closes					
	Mon.	Tues.	Wed.	Thu.	Fri.	
Cattle Dec Feb Apr Jun Aug	181.32 181.97 184.60 179.67 179.77	178.77 178.42 180.60 175.70 176.02	179.40 179.47 181.62 176.60 177.00	174.35 174.47 176.95 172.02 172.87	174.17 174.65 176.92 172.02 172.62	
Lean Hogs Dec Feb Apr May Jun	72.40 75.95 81.25 86.77 94.42	72.90 76.02 81.25 86.82 94.60	71.50 74.85 80.37 86.20 93.97	71.45 75.20 80.72 86.15 93.95	71.90 75.57 81.52 86.85 94.55	
Fdr Cat Nov Jan Mar Apr May	237.17 236.42 239.10 242.85 246.25	232.22 230.82 233.25 237.10 240.37	234.55 232.77 235.00 238.67 241.95	229.00 224.92 227.25 230.80 234.35	229.72 226.42 228.62 232.32 235.77	
Milk Nov Dec Jan	17.17 17.11 17.20	17.06 16.87 17.04	17.15 17.13 17.22	17.12 17.04 17.15	17.08 16.89 17.04	

WEEKLY COMMODITY GRAIN FUTURES TRENDS

Compared to last week, Soybeans Nov 0.06 higher, others 0.04 to 0.10 lower, Wheat Dec and Mar steady to 0.03 higher, others 0.02 to 0.04 lower, Corn 0.12 to 0.13 lower, KC Wheat 0.03 to 0.06 lower, Soybean Meal Dec and Jan 2.70 to 7.30 higher, others 0.30 to 6.50 lower.

Daily Grain Futures Closes

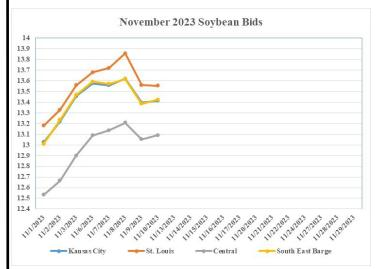
	Mon.	Tues.	Wed.	Thu.	Fri.
Soybeans Nov Jan Mar May Jul	1340 1/2 1364 1378 1/2 1391 1396 1/4	1348 3/4 1362 1374 1385 1389 1/4	1349 1365 3/41377 1387 1390	1327 3/4 1343 1/2 1357 1/2 1369 1/2 1373 1/2	1333 1/2 1347 1/2 1360 3/4 1371 1/2 1374
Wheat Dec Mar May Jul Sep	575 3/4 602 1/2 620 635 3/4 649 1/2	570 1/4 596 612 3/4 628 642 1/4	592 1/4 616 1/2 633 647 3/4 611 1/2	580 3/4 606 1/4 622 636 1/4 650 1/4	575 1/4 599 1/4 614 3/4 628 3/4 642 3/4
Corn Dec Mar May Jul Sep	477 1/4 492 1/4 502 510 1/4 512 3/4	468 1/2 483 1/2 493 1/4 502 1/2 505 1/4	476 490 499 1/4 507 3/4 509 3/4	468 482 3/4 491 1/2 500 1/2 503	464 479 488 1/2 497 3/4 500 1/4
KC Wheat Dec Mar May Jul Sep	645 3/4 656 3/4 664 3/4 671 1/2 681 1/2	632 1/2 643 1/2 651 1/2 659 669 1/4	655 664 1/2 671 1/4 678 1/4 688 1/2	647 1/4 658 1/4 665 672 682 1/4	640 650 3/4 657 1/4 663 3/4 673 3/4
SB Meal Dec Jan Mar May Jul	437.50 430.40 423.20 418.90 418.70	447.40 438.80 431.10 425.60 424.60	449.80 439.00 430.30 424.10 422.80	449.90 436.20 425.70 418.80 417.40	449.40 434.90 422.90 413.80 411.40

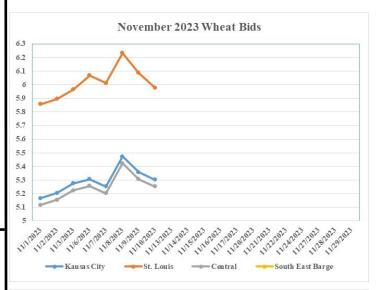
MISSOURI GRAIN WEEKLY TRENDS

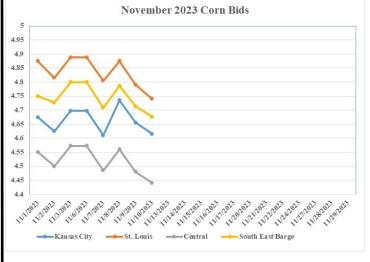
Compared to last week, Soybeans 0.05 lower to 0.05 higher, Wheat 0.13 lower to 0.15 higher, Corn 0.03 to 0.18 lower, Sorghum 0.13 lower.

Area	#1 Soybeans	#2 Soft Wheat	#2 Corn	#2 Grain Sorghum
<u>Kansas City</u> Friday** Monday Tuesday Wednesday Thursday Friday	13.32-13.72 13.44-13.84 13.42-13.82 13.46-13.96 13.24-13.74 13.28-13.68	5.28 5.31 5.25 5.47 5.36 5.30	4.62-4.77 4.62-4.77 4.54-4.69 4.61-4.86 4.53-4.78 4.49-4.74	5.12 5.12 5.04 5.11 5.03 4.99
<u>St. Louis</u> Friday** Monday Tuesday Wednesday Thursday Friday	13.55-13.57 13.67-13.69 13.66-13.78 13.82-13.90 13.54-13.59 13.52-13.60	5.81-6.13 5.96-6.18 5.90-6.12 6.12-6.34 6.01-6.17 5.95-6.00	4.87-4.90 4.87-4.90 4.79-4.83 4.86-4.89 4.77-4.81 4.72-4.76	5.52 5.52 5.44 5.51 5.43 5.39
<u>Central</u> Friday** Monday Tuesday Wednesday Thursday Friday	12.87-12.92 13.04-13.14 13.07-13.22 13.16-13.26 12.99-13.09 13.03-13.13	5.23 5.26 5.20 5.42 5.31 5.25	4.57 4.57 4.49 4.56 4.48 4.44	
<u>S.E. MO</u> Friday** Monday Tuesday Wednesday Thursday Friday	13.42-13.52 13.55-13.64 13.53-13.62 13.59-13.66 13.28-13.44 13.32-13.48 BUSHEL) *NEW		4.75-4.82 4.75-4.82 4.66-4.74 4.74-4.81 4.68-4.73 4.65-4.69	

MONTHLY GRAIN CROP







*Axis value ranges may be updated to reflect data points.

WHOLESALE FEEDSTUFFS PRICES (DOLLARS PER TON-BULK BASIS)					
Area	Sovbean Hulls PelletsSovbean Meal 46.5-48%Corn 				
Kansas City St. Louis	165.00 n/a	469.90 n/a	255.00 255.00	166.67 155.00	

(PRICES PER BUSHEL) *NEW CROP **PREVIOUS WEEK'S PRICES *Bids calculated using Kansas City, St. Louis, and St. Joseph bids

CROP PRODUCTION

Corn production for grain is forecast at a record high 15.2 billion bushels, up 1 percent from the previous forecast and up 11 percent from 2022. Based on conditions as of November 1, yields are expected to average 174.9 bushels per harvested acre, up 1.9 bushels from the previous forecast and up 1.5 bushels from last year. Area harvested for grain, forecast at 87.1 million acres, is unchanged from the previous forecast but up 10 percent from the last year. **Soybean production** for beans is forecast at 4.13 billion bushels, up 1 percent from the previous forecast but down 3 percent from last year. Based on conditions as of November 1, yields are expected to average 49.9 bushels per acre, up 0.3 bushel from both the previous forecast and 2022. Area harvested for beans in the United States is forecast at 82.8 million acres, unchanged from the previous forecast but down 1 percent from 2022. Based on conditions as of November 1, yields are expected to average 783 pounds per harvested acre, up 16 pounds from the previous forecast but down 167 pounds from 2022. Upland cotton production is forecast at 354,000 bales, down 1 percent from the previous forecast at 354,000 bales, down 1 percent from the previous forecast at 8.02 million acres, unchanged from the previous forecast at 8.02 million acres, unchanged from the previous forecast but down 9 percent from 2022. All cotton area harvested is forecast at 8.02 million acres, unchanged from the previous forecast but down 10 percent from 1022. Direcent from 10

and down 25 percent from 2022. All cotton area narvested is forecast at 8.02 million acres, unchanged from the previous forecast but up 10 percent from 2022. WASDE OILSEEDS: The U.S. soybean outlook for 2023/24 includes increased production and ending stocks. Soybean production is forecast at 4.13 billion bushels, up 25 million on higher yields. The largest production changes are for Wisconsin, Tennessee, North Dakota, South Dakota, and Ohio. With crush and exports unchanged, soybean ending stocks are raised to 245 million bushels. The U.S. season-average soybean price for 2023/24 is forecast at \$12.90 per bushel, unchanged from last month. The soybean oil price is reduced 2.0 cents to 61.0 cents per pound. The soybean meal price is unchanged at \$380.00 per short ton.

COARSE GRAINS: This month's 2023/24 U.S. corn outlook is for larger production, domestic use, exports, and ending stocks. Corn production is forecast at 15.2 billion bushels, up 170 million from last month on a 1.9-bushel increase in yield to 174.9 bushels per acre. With larger supplies, feed and residual use is raised 50 million bushels to 5.7 billion and corn used for ethanol is raised 25 million bushels to 5.3 billion. Exports are raised 50 million bushels to 2.1 billion. With supply rising more than use, corn ending stocks are up 45 million bushels to 2.2 billion. The season-average corn price received by producers is lowered 10 cents to \$4.85 per bushel.

WHEAT: The outlook for 2023/24 U.S. wheat this month is for larger supplies, decreased domestic use, unchanged exports, and higher ending stocks. Supplies are raised on increased imports, up 10 million bushels to 145 million, on a strong pace to date and expectations for the rest of the marketing year. Total domestic use is projected 4 million bushels lower to 1,155 million, all on a reduction in food use following the release of the latest NASS Flour Milling Products report. July-September wheat used in milling is the smallest for this quarter since at least 2014 when NASS began reporting this series. With no other changes to the U.S. balance sheet, projected ending stocks are raised 14 million bushels to 684 million. The projected 2023/24 season-average farm price is lowered \$0.10 per bushel to \$7.20 on lower expected prices for the remainder of the marketing year.

MISSOURI CROF PROGRESS AND CONDITION								
	,	2018-2022						
	11/05/23	10/29/23	11/05/22	Average				
Corn harvested	89	84	89	86				
Soybeans harvested	84	75	84	69				
Cotton harvested	84	79	89	73				
Winter wheat planted	78	66	81	70				
Winter wheat emerged	55	36	54	48				

MISSOURI CROP PROGRESS AND CONDITION

MISSOURI WEEKLY HAY SUMMARY 11/09/23

Following a hard freeze last week temperatures have been well above normal this week. This has kept a few folks out in the fields and still baling hay. The warm weather and sun combined with a lack of frost or dew has actually made for some pretty good hay curing weather as far as late season hay making goes. Grain harvest is in the final stretches for those who aren't already done this is well ahead of average pace. Hay movement is good, prices are steady, the supply of hay is light to moderate and demand is moderate.

Alfalfa - Supreme 250.00-300.00, small square 10.00-15.00 per bale

Alfalfa - Premium 200.00-250.00

Alfalfa - Good 150.00-200.00, small square 5.00-10.00 per bale

Alfalfa - Fair 125.00-150.00

Alfalfa/grass mix - Good/Premium small square 5.00-10.00 per bale Mixed grass - Good/Premium 150.00-225.00

Mixed grass - Fair/Good 100.00-175.00, small square 5.00-8.00 per bale Mixed grass - Fair 50.00-100.00 per large round bale

Wheat straw - 4.00-7.00 per small square bale

Please Note: The above volumes (tonnage, acres, and bales) listed are for confirmed trades only, it does not include estimated volume (tonnage) for bids or offers to the trade. List your hay for sale at: <u>Hay Listing Online Form</u>. Explanation of Hay Quality Guidelines: <u>Hay Quality Designation Guidelines</u>. Glossary of Terms:<u>Livestock</u>, <u>Poultry</u>, <u>& Grain Hay Terms</u>

MISSOURI WEEKLY SHEEP/GOAT AUCTION SUMMARY

Receipts: 2,363 Week Ago: 1,134 Last Year: 350 SHEEP: Feeder lambs Small and Medium 1-2 hair 18 hd 25 lbs 220.00;

30-40 lbs 280.00-325.00, thin240.00-255.00; 40-50 lbs 235.00-285.00, thin200.00.

Slaughter lambs Choice and Prime 1-3 w/s pkg 122 lbs 105.00. Choice and Prime 1-3 hair 45-60 lbs 235.00-287.50; 60-70 lbs 225.00-265.00; 70-90 lbs 200.00-235.00; 100-140 lbs 145.00-185.00. Choice 1-3 hair 60-70 lbs 230.00-242.50; pkg 73 lbs 220.00; pkg 123 lbs 140.00.

Ibs 230.00-242.50; pkg 73 lbs 220.00; pkg 123 lbs 140.00. Slaughter ewes Utility and Good 1-2 125-180 lbs 76.00-82.00. Utility and Good 1-3 21 hd 201 lbs 85.00. Utility 1-2 130-150 lbs 61.00-70.00. Good 2-3 hair pkg 125 lbs 130.00. Utility and Good 1-3 110-165 lbs 70.00-80.00. Cull and Utility 1-2 pkg 135 lbs 45.00. Slaughter bucks 1-2 250 lbs 95.00. Bucks 1-2 hair pkg 155 lbs 85.00.

Replacement ewes Medium 1-2 hair 1-2 yrs 95-120 lbs exp 105.00-119.00; 2-4 yrs 95-105 lbs exp 125.00-137.50; 4-6 yrs 100-130 lbs exp 86.00-91.00. Small and Medium 1-2 hair 1-2 yrs 95 lbs fall 150.00/hd; 2-4 yrs 125-130 lbs exp 190.00-280.00/hd; 120-160 lbs fall 200.00-260.00/hd; 4-6 yrs 120 lbs fall 125.00/hd. Families Small and Medium 1-2 2-4 yrs 110-125 lbs exp with <20 lb lambs 170.00-420.00/fam.

GOATS: Feeder kids Selection 1 30-40 lbs 265.00-295.00. Selection 2 25-35 lbs 230.00-235.00, pygmies 200.00; 40-50 lbs 215.00-250.00, pygmies 230.00. Selection 3 pkg 35 lbs pygmies171.00. Slaughter kids Selection 1 50-70 lbs 275.00-325.00. Selection 1-2 40-65

Slaughter kids Selection 1 50-70 lbs 275.00-325.00. Selection 1-2 40-65 lbs 230.00-260.00. Selection 2 40-85 lbs 200.00-250.00. Selection 3 40-85 lbs 180.00-185.00.

Slaughter nannies/does Selection 1-2 11 hd 63 lbs pygmies 80.00; pkg 70 lbs 84.00; 80-95 lbs 90.00-110.00; 100-160 lbs 85.00-122.50.

Slaughter bucks/billies Selection 1-2 60-80 lbs pygmies 95.00-97.50; 110-130 lbs 160.00-190.00.

Slaughter wethers Selection 1-2 70-80 lbs 220.00-225.00; 90-100 lbs 240.00-245.00. Wether kids Selection 1 pkg 67 lbs 265.00. Replacement nannies/does Selection 1-2 <1 yrs 135 lbs exp 300.00/hd; 1-2

Replacement nannies/does Selection 1-2²<1 yrs 135 lbs exp 300.00/hd; 1-2 yrs pkg 130 lbs exp 160.00/hd; 2-4 yrs 95-110 lbs exp 150.00-370.00/hd.

Explanatory Notes: Stage - Represents estimated lambing/kidding period (Open, Exp=exposed, Bred, Fall = Sep-Nov, Win = Dec-Feb, Spr = Mar-May, Sum=Jun-Aug; w/s = wooled and shorn; /hd= per head; /fam=per family All price CWT unless otherwise noted.

MISSOURI DROUGHT MONITOR

Date	None	<u>D0</u>	<u>D1</u>	<u>D2</u>	<u>D3</u>	<u>D4</u>	
11/07/23	24.98	23.11	34.16	16.84	0.91	0	
10/31/23	25.05	24.96	33.30	14.89	1.80	0	
11/08/22	13.41	35.75	28.94	19.16	2.74	0	
D.C.	. C.) ('		. 11 1	1. 00.41	11 D	D11(1	

Reflects percentage of Missouri impacted by drought. D0 Abnormally Dry; D1 Moderate Drought; D2 Severe Drought; D3 Extreme Drought; D4 Exceptional Drought

NATIONAL DIRECT DELIVERED FEEDER PIG REPORT 11/10/23 Receipts: 119,637 Week ago: 113,593 Year Ago: 82,3

11/10/23 Receipts: 119,637 Week ago: 113,593 Year Ago: 82,386 Early weaned pigs steady. Feeder pigs 1.00 per head higher. Early weaned pigs 10-12 lbs. basis: Cash 75,109 head 15.00-34.00, weighted average 25.48

weighted average 25.48 Formula 17,775 head 26.69-50.33, weighted average 37.17 Feeder pigs 40 pounds basis: Cash 26,753 head 28.00-45.00, weighted average 38.27

NATIONAL DAILY DIRECT PRIOR DAY HOG REPORTS FOR 11/10/23

BARROWS AND GILTS (Carcass Basis): 2,093 head Base Carcass Price 62.00-71.00, weighted average 67.40

SOWS (Live Basis): 6,269 head 300-500 lbs. 26.00-72.00 Over 500 lbs. 47.03-71.00

MISSOURI WEEKLY DIRECT SLAUGHTER CATTLE REPORT 11/10/23 Weekly Receipts: 520 Week ago: 120 Year ago: 320

Weekly Receipts: 520 Week ago: 120 Year ago: 320 Trading as of Friday morning, trade is light to moderate. Flat dressed sales 5.00 lower with grid dressed sales inactive. Live sales 5.00 lower.

IVE STEERS & HEIFERS:

3 loads 180.00 FOB

DRESSED STEERS & HEIFERS: 10 loads Wed morn 287.00 flat

<u>GRADE AND WEIGHT (Grid</u>): No sales reported

Click here for the current <u>National Crop Progress</u> Click here for the current <u>Missouri Crop Progress</u> The current hay directory can be found at: <u>Hay Directory</u>.