# Weekly Market Summary

Published by: Missouri Department of Agriculture Ag Business Development Division Market News Program



Chris Chinn, Director Jill Wood, Division Director Tony Hancock, Editor <u>agmarketnews.mo.gov</u> http://www.ams.usda.gov/marketnews.htm

Michael L. Parson, Governor

Volume XLIII, Number 48 ♦ P.O. Box 630, Jefferson City, MO 65102 ♦ (573) 751-4211 ♦ Mon, Dec 4, 2023

#### **MISSOURI WEEKLY FEEDER CATTLE WEIGHTEDAVERAGE REPORT**

Receipts: 31,796 Week ago: 21,488 Year ago: 49,343 Steers and Heifers Medium and Large 1—Weighted average weights and prices

STEERS: Medium and Large 1

HEIFERS: Medium and Large 1

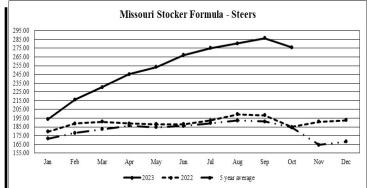
		-					-	
			:					
272 lbs. 263.09 471 lbs. 28	91 18 676 lbs	225 70 88/1h	215 02 222 lbc	260 75 5241	$h_{0} = 227.60$	725 lbs 2	16 17 013 lbs	182 80
2/2/08. 203.09 4/1/08. 20	.01.10 070105.	255.79 00410	$5. 215.02 \pm 525 108.$	200.75 5241	227.00	723 IUS. Z	10.17 915 108.	105.09
325 lbs. 300.01 521 lbs. 27	70.27 721.1%	220.26 021.16	211 06 260 lbs	255 20 5701	12 222 60	775 11- 20	06.00 1120 11-2	150 00
525 IDS. 500.01 521 IDS. 2	2/0.5/ /21 lbs.	250.20 92110	5. 211.00 : 509 10s.	233.39 3701	IDS. 225.00	//JIDS. 2	1159 IDS.	130.00
204 11- 202 04 575 11- 24	55 (0 775 11-	220.06	407 11-	244.21 (211	11- 222.05	00(11-1)	05 52	
384 lbs. 302.04 575 lbs. 25	.33.09 //310s.	230.90	:42/10S.	244.21 6211	10S. 222.05	820 IDS. 1	95.52	
	0171	222.05	1 7 9 11	<b>2</b> 40 40 660 1		07011 1	00 (0	
430 lbs. 289.86 621 lbs. 24	241.09 817/lbs.	222.85	:4/2 lbs.	240.49 668 1	lbs. 217.47	8/0 lbs. 1	83.68	

MISSOURI STEER (HEIFER) STOCKER FORMULA 12/04/2023 Monday's Missouri Stocker formula consists of **5011** (5341) head with a weighted average weight of **545.18** (536.27) lbs. and a price value of **251.01** (220.78), 12.39 lower (13.31 lower) than last week. This a rolling seven day calculated weighted value which combines all Feeder Steers reported by MDA/USDA Market News Service weighing from 400-649 lbs. in the Medium and Large 1 and Medium and Large 1-2 frame and muscle classifications, including all comment cattle except Brahman X. Heifer values are in parentheses.

#### **MISSOURI WEEKLY CATTLE AUCTION SUMMARY**

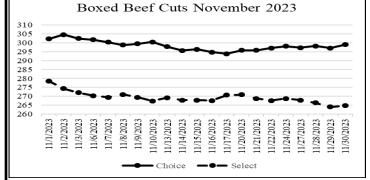
Compared to last test which was two weeks ago in most locations, markets were extremely volatile and uneven, however most sales were 5.00 to 15.00 lower. The supply of feeders was moderate. Extremely volatile futures markets continue to cause confusion to buyers and sellers at the auction barns as big daily swings for no fundamental reasons leaves everyone scratching their heads. In the last two weeks the Dec. Live Cattle contract has lost near 6.50 dollars and Jan. Feeder Cattle has lost near 15.00 dollars. Moisture in wheat country has helped to provide a spark to the lighter weight calf market. However buyers are only interested in those calves that are weaned with shots which can be turned out immediately. The first snow of the year fell over the holiday weekend across much of the northern half of the state and much of the southern half managed to get around an inch of rain. The moisture is very welcome although the growing season is over and what little grass that was stockpiled is disappearing fast. Several reports of folks already feeding hay which in the southern part of the state often doesn't start till around Christmas rather than Thanksgiving. Some of the better load lots of 8 wt. steers this week topped out at 228.85 which was 18.00 lower than the top last week however quality was also a factor in play when compared to the special sales last week. Some load lots of 7 wt. heifers topped at 225.25 which was 13.00 lower than the top from some of last week's special sales. Several heavy 8 wt. and especially into the 9 wt. steers are now seeing a 1 rather than a 2 at the start of the price now. Still a few small packages of 4 or 5 wt. steers that may number 10 or 15 head which manage to find the 3.00 market but that has by far become an exception and those calves have to have all the bells and whistles as the average for 5 wt. steers has fallen into the mid 2's now. Boxed beef cutouts were lower for the week. On Friday choice closed at 297.46, down 0.57 and select closed at 265.49, down 3.27 compared to last week. Negotiated feedlot sales as of the Friday afternoon came in 66K head. Live sales were reported from 173.00-175.00 and dressed sales at 275.00. Missouri Stocker formula consists of 5011 head with a weighted average weight of 545.18 lbs. and a price value of 251.01, 12.39 lower than a week ago. The steer/heifer spread is 30.23.

The Weekly Market Summary, as well as historical summaries, are available on our website <u>https://agmarketnews.mo.gov/summaries</u> Market News Hotline: 1-573-522-9244



#### \*Graph is updated the first Monday of each month. Axis value ranges may be updated to reflect data points.

NATIONAL BOXED BEEF CUTOUT/BOXED BEEF CUTS					
DATE	<u>CHOICE</u>	<u>SELECT</u>	TOTAL LOADS		
11/27	297.25	267.80	106		
11/28	298.17	266.35	164		
11/29	297.03	264.09	137		
11/30	299.02	264.75	181		
12/1	297.46	265.49	159		
5 Day Simple Average	297.79	265.70			



WEEKLY LIVESTOCK SLAUGHTER 12/02/23						
<u>CATTLE</u> <u>HOGS</u> <u>SHEEP</u>						
Week to Date:	635,000	2,704,000	42,000			
Last Week:	538,000	2,225,000	26,000			
Last Year:	660,000	2,583,000	35,000			

SOUTHWEST MISSOURI WEEKLY SUMMARY (Joplin and Springfield) Receipts: 11,761 Week ago: 12,000 Year Ago: 20,051 Compared to last week, feeders early week 8.00 to 17.00 lower, late week unevenly steady. Slaughter cows and bulls 2.00 to 6.00 higher.	lower to 5.00 higher, over 550 lbs steady to 5.00 lower, spots 10.00 lower. Slaughter cows steady to 4.00 higher.
FEEDER STEERS: Medium and Large 1FEEDER HEIFERS: Medium and Large 1 $300-400$ lbs. $293.00-322.00$ $400-500$ lbs. $300-400$ lbs. $248.00-282.00$ $400-500$ lbs. $300-400$ lbs. $272.00-315.00$ $400-500$ lbs. $300-400$ lbs. $248.00-282.00$ $400-500$ lbs. $500-600$ lbs. $240.50-282.00$ $500-600$ lbs. $212.00-238.00$ $600-700$ lbs. $210.0-234.50$ $700-750$ lbs. $205.00-211.50$ $800-900$ lbs. $900-950$ lbs. $210.50-230.00$ $203.00-214.00$ $800-850$ lbs. $194.00-197.50$ $39$ hd 914 lbs.FEEDER HOLSTEIN STEERS 	
1150.00-1300.00 per head   BRED HEIFERS: Medium and Large 1 2-4 yrs 1145-1198 lbs 2nd/3rd stage 1575.00-1700.00.   Medium and Large 1-2 <2 yrs 920	400-500 lbs. 260.00-298.00 450-500 lbs. 238.00-250.00   500-600 lbs. 238.00-253.00 500-600 lbs. 216.50-229.00   600-700 lbs. 229.25-248.50 600-700 lbs. 209.00-224.50   700-800 lbs. 207.25-227.00 15 hd 712 lbs. 215.00   SLAUGHTER BULLS: Yield Grade 1-2 1480-2275 lbs 114.50-   123.00; low dressing 100.00- 15 hd 712 lbs. 215.00   111.50 102.50; high dressing 96.00- 121.00; low dressing 80.00-92.00.   Lean (85-90%) 81.50-89.00 SLAUGHTER STEERS: Choice 2 SLAUGHTER HEIFERS: Choice 2   -3 170.50-175.00. Select and 162.00-163.00   BRED COWS: Scarce COW/CALF PAIRS: Scarce
300-400 lbs. 285.00-319.50 400-500 lbs. 222.50-277.00   400-500 lbs. 250.00-288.00 600-700 lbs. 215.00-239.00   600-700 lbs. 195.00-259.00 700-800 lbs. 201.50-212.50   700-800 lbs. 223.00-244.00 820 lbs. 180.00-187.00   800-900 lbs. 208.00-225.25 820 lbs. 180.00-187.00   Scarce	$\begin{tabular}{ c c c c c c c c c c c c c c c c c c c$

#### SOUTHEAST MISSOURI WEEKLY SUMMARY

(Jackson and Farmington)

Receipts: 1,691 Two Weeks ago: 1,186 Year ago: 2,667 Compared to last week, steers and heifers uneven from 1.00 lower to 5.00 higher. Slaughter cows and bulls steady to 2.00 lower.

<u>FEEDER</u> Medium an			<u>HEIFERS</u> : and Large 1
300-400 lbs. 400-500 lbs. 500-600 lbs. 600-700 lbs.	247.50-290.00 240.00-270.00 230.00-268.00 210.00-250.00	400-500 lbs. 500-600 lbs.	227.00-260.00 214.00-240.00 212.00-225.00 190.00-214.00
700-800 lbs. 950-1000 lbs.	200.00-220.00 <sup>+</sup> 165.00-185.00		182.00-204.00 170.00-186.00

SLAUGHTER Grade 1-2 109.00; high dressing 110.00- 88.00; high dressing 88.00-104.00. 117.00

head

ER BULLS: Yield <u>SLAUGHTER COWS</u>: Breaking 1325-2265 lbs. 89.00- and Boning (75-85% lean) 75.00-Lean (85-90% lean) 59.00-79.00

BRED COWS: Medium and Large COW & CALF PAIRS: Scarce 2 2-8 yrs 1005-1550 lbs 1st to 3rd stage 900.00-1300.00 per head

### EAST CENTRAL MISSOURI WEEKLY SUMMARY (Cuba, Vienna) Receipts: 2,730 Two Weeks ago: 2,562 Year ago: 3,814

Compared to last week, steers steady to 12.00 lower, except several under 550 lbs steady to 3.00 higher. Heifers steady to 8.00 lower. Slaughter cows steady to 3.00 higher.

	<u>STEERS:</u> and Large 1	<u>FEEDER HEIFERS</u> : Medium and Large 1		
Grade 1-2 128	219.00-255.00 212.00-233.50 205.50-227.50 <u>BULLS:</u> Yield 0-2160 lbs 98.00-	800-900 lbs. SLAUGHTER and Boning, (70	231.00-275.00 215.00-249.00 210.25-229.00 187.50-209.50 182.50-196.50 <u>COWS:</u> Breaking 0-85% lean) 86.50- ssing 95.50-107.00; .50-87.00. Lean (85 .00	
Large 1-2 2-8	: Medium and yrs 1080-1315 lbs 50.00-1625.00 per	COW & CALF	PAIRS: Scarce	

#### AFTERNOON NATIONAL SLAUGHTER CATTLE REVIEW

Thus far for Friday in the Texas Panhandle negotiated cash trade has been at a standstill. The most recent live FOB purchases were Monday at 175.00. In Kansas negotiated cash trade has been mostly inactive on light demand. The most recent market was Tuesday with live FOB purchases at 174.00. In Nebraska negotiated cash trade has been slow on light demand. The most recent market in Nebraska was Thursday with live FOB pur-chases from 174.00-175.00 and dressed delivered purchases at 275.00. In the Western Cornbelt negotiated cash trade has been slow on light demand. The most recent live FOB purchases were on Thursday from 174.00-175.00 and dressed delivered at 275.00.

Negotiated Cash	Sales:						
Confirmed:	4,821	Week Ago:	10,82	2	Year A	go:	8,418
Week to date:	66,554	Week Ago:	46,80	4	Year A	go:	64,289
Live Basis		<b>Steers</b>		H		ifers	
Over 80% Choic	e 173.00	)-175.00 avg 1	73.75	17.	3.00-175.	00 av	g 173.84
65-80% Choice		-				-	
35-65% Choice		-				-	
0-35% Choice		-				-	
Total All Grades	s 173.00	)-175.00 avg 1	73.75	17.	3.00-175.	00 av	g 173.84
Dressed Basis							
Over 80% Choic	e 272.00	272.00-273.00 avg 272.73		-			
65-80% Choice	273.00	273.00-273.00 avg 273.00		-			
35-65% Choice		-				-	
0-35% Choice		-				-	
Total All Grades	s 272.00	0-273.00 avg 2	272.86			-	
<u>All Beef Type</u> Steers/Heifers	Head	<u>Avg Wt</u>	Price Range		inge	W	td Avg
Live FOB	3970	1507.0	173.00-175.00		75.00	1	73.77
Live Del	52	1453.8	175.00-177.00		77.00	1	76.38
Dressed Del	765	940.6	272.00-275.00		75.00	2	73.45
Dressed FOB	-	-					

### WEEKLY COMMODITY FUTURES TRENDS

Compared to last week, Live Cattle 0.98 to 1.98 lower, Lean Hogs 1.10 to 1.75 higher, Feeder Cattle 4.90 to 5.57 lower.

	Daily Futures Closes					
	Mon.	Mon. Tues. Wed. Thu. H				
Cattle Dec Feb Apr Jun Aug	168.77 168.82 170.67 166.67 167.27	171.65 172.82 174.87 170.67 170.77	171.90 173.47 175.92 171.55 171.47	170.87 171.82 174.42 170.20 170.40	169.27 169.12 171.62 167.55 168.07	
Lean Hogs Dec Feb Apr May Jun	67.87 66.92 73.62 81.15 89.87	68.92 69.02 75.00 82.07 90.52	68.97 70.10 76.47 83.67 92.15	68.77 71.47 77.35 84.27 92.50	68.60 70.10 76.37 83.77 92.22	
Fdr Cat Jan Mar Apr May Aug	212.80 216.30 220.22 223.87 238.00	221.05 223.50 227.42 231.20 245.22	222.20 224.27 228.32 232.12 246.05	219.95 222.57 226.67 230.50 244.20	214.42 217.22 221.17 224.90 238.97	
Milk Nov Dec Jan	17.15 16.36 16.35	17.13 16.22 16.33	17.15 16.11 16.22	16.10 16.19	16.12 16.31	

## NORTHWEST MISSOURI WEEKLY SUMMARY (Tina) (w/e 11/25/23) Receipts: 2,653 Week Ago: 714 Year Ago: 1,960

Compared to last week, steers and heifers sold 5.00 to 10.00 higher, with some spots sharply higher, with unweaned, less attractive calves sold steady to firm.

FEEDER STEERS: Medium and Large 1	FEEDER HEIFERS: Medium and Large 1		
400-500 lbs.275.00-301.00500-600 lbs.254.00-275.00600-700 lbs.245.50-256.00750-800 lbs.230.00-231.5067 hd 811 lbs.228.25	500-600 lbs.222.00-249.00600-700 lbs.217.00-244.75		
<u>SLAUGHTER BULLS:</u> Yield Grade 1-2 1470-2350 lbs 115.00- 119.00	<u>SLAUGHTER COWS:</u> Breaking and Boning, (70-85% lean) 77.00- 100.00; high dressing 102.00- 110.00; low dressing 70.00-77.00. Lean (85-90%) 78.00-94.00		
BRED COWS: Medium and Large 1 2-8 yrs 1158-1533 lbs 2nd/3rd stage 1700.00-2350.00; >5 yrs 1550 lbs 2nd/3rd stage 1550.00. Medium and Large 1-2 2-8 yrs 1035-1564 lbs 2nd/3rd stage 1300.00-1850.00, 1st stage 1275.00-1310.00 per head	<u>COW &amp; CALF PAIRS:</u> Medium and Large 1 5-8 yrs 1475-1700 lbs with 150-300 lb calves 2950.00- 3000.00. Medium and Large 1-2 2-8 yrs 1025-1700 lbs with <150 to >300 lb calves 2200.00-2950.00 per pair		

### WEEKLY COMMODITY GRAIN FUTURES TRENDS

Compared to last week, Soybeans nearby 0.01 to 0.05 lower distant 0.00 to 0.02 higher, Wheat 0.24 to 0.26 higher, Corn 0.02 to 0.03 higher, KC Wheat 0.31 to 0.43 higher, Soybean Meal 8.80 to 31.10 lower.

Daily Grain Futures Closes

	Mon.	Tues.	Wed.	Thu.	Fri.
Soybeans Jan Mar May Jul Aug	1329 3/4 1348 1/4 1361 3/4 1367 1/2 1345	1346 1/2 1364 3/4 1378 1/4 1383 3/4 1360	1347 1365 1/2 1378 3/4 1383 3/4 1360 1/4	1342 3/4 1362 1/4 1375 1/4 1380 3/4 1358 1/4	1325 1345 1/2 1360 1/2 1367 1345 1/2
Wheat Dec Mar May Jul Sep	534 1/4 561 576 1/4 589 603 1/4	543 3/4 572 588 601 3/4 616	556 585 3/4 600 3/4 613 1/2 627 1/2	570 1/4 598 612 3/4 624 3/4 638 3/4	577 602 3/4 617 628 1/4 642
Corn Dec Mar May Jul Sep	455 1/2 475 1/4 486 3/4 496 498 1/4	451 1/2 473 1/2 486 495 3/4 498 1/2	449 3/4 475 3/4 488 1/2 498 1/4 501	461 3/4 482 3/4 495 504 1/4 506 1/2	464 1/2 484 3/4 496 3/4 506 508 1/4
KC Wheat Dec Mar May Jul Sep	590 596 1/2 603 1/4 610 1/4 623	613 617 3/4 623 629 1/4 641	640 634 1/4 639 1/4 644 1/4 655 1/4	643 1/4 643 647 1/2 652 1/2 664	645 646 3/4 651 1/2 656 667 1/2
SB Meal Dec Jan Mar May Jul	458.70 436.60 422.60 411.90 408.60	450.30 430.50 419.00 410.10 407.60	444.30 427.00 416.90 409.60 407.60	442.20 424.00 414.20 408.00 406.80	425.30 412.70 404.60 400.60 400.80

#### **MISSOURI GRAIN WEEKLY TRENDS**

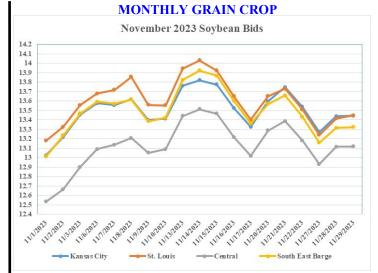
Compared to last week, Soybeans 0.28 to 0.31 lower, Wheat 0.22 to 0.57 higher, Corn unch to 0.09 higher, Sorghum 0.06 lower to 0.11higher.

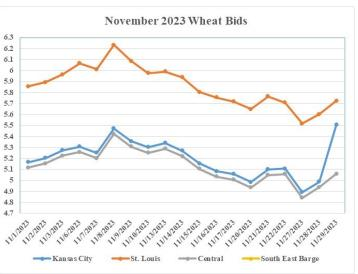
Area	#1 Soybeans	#2 Soft Wheat	#2 Corn	#2 Grain Sorghum			
<u>Kansas City</u> Friday** Monday Tuesday Wednesday Thursday Friday	Holiday 13.10-13.45 13.27-13.62 13.27-13.62 13.22-13.57 13.05-13.40	4.89 4.99 5.51 5.63 5.67	4.41-4.71 4.37-4.67 4.35-4.68 4.46-4.79 4.64-4.83	4.91 4.87 5.06 5.12 5.14			
<u>St. Louis</u> Friday** Monday Tuesday Wednesday Thursday Friday	Holiday 13.24-13.25 13.42 13.45 13.40-13.42 13.21-13.23	5.49-5.54 5.59-5.62 5.71-5.74 5.88 5.92-5.97	4.58-4.62 4.54-4.59 4.57-4.58 4.62 4.73-7.75	5.08 5.04 5.02 5.13 5.14			
<u>Central</u> Friday** Monday Tuesday Wednesday Thursday Friday	Holiday 12.85-13.00 13.07-13.17 13.07-13.17 13.02-13.12 12.85-12.95	4.84 4.94 5.06 5.38 5.42	4.36-4.41 4.32-4.39 4.30-4.41 4.52 4.54				
S.E. MO Friday** Monday Tuesday Wednesday Thursday Friday	Holiday 13.09-13.20 13.26-13.37 13.25-13.37 13.32-13.33 13.12-13.20 BUSHEL) *NEW	   (CROP **PREV	4.46-4.51 4.44-4.47 4.43-4.45 4.56-4.62 4.59-4.74 ZIOUS WEEK 2	S PRICES			
5							

4.3 11/6/2023 11/12023 11/8/2023 11/2/2023 113/2023 11112023 Kan sas City

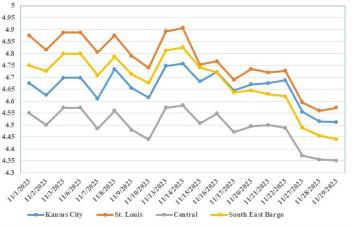
\*Axis value ranges may be updated to reflect data points.

WHOLESALE FEEDSTUFFS PRICES (DOLLARS PER TON-BULK BASIS) 12/01/23					
Area	<u>Sovbean</u> Hulls Pellets	<u>Corn</u> <u>Gluten</u> <u>Pellets</u> 21%	<u>Wheat</u> <u>Middlings</u>		
Kansas City St. Louis	195.00 n/a	460.30 n/a	267.50 247.50	181.67 170.00	





November 2023 Corn Bids



#### **MISSOURI WEEKLY SHEEP/GOAT AUCTION SUMMARY** Receipts: 967 Week Ago: 1,828 Last Year: 1,302 SHEEP: Feeder lambs Small and Medium 1-2 10 hd 28 lbs 215.00; 40-**GRAIN CRUSHINGS AND CO-PRODUCTS PRODUCTION** 50 lbs 250.00-270.00. Total corn consumed for alcohol and other uses was 511 million bush-Slaughter lambs Choice and Prime 1-3 w/s pkg 90 lbs 172.00; pkg 103 lbs els in October 2023. Total corn consumption was up 7 percent from 159.00. Choice and Prime 1-3 hair 55-70 lbs 250.00-274.00; 70-85 lbs September 2023 and up 1 percent from October 2022. October 2023 232.00-251.00; 90-100 lbs 170.00-182.50; pkg 113 lbs 200.00. Choice 1-3 hair 50-60 lbs 230.00-249.00; 60-70 lbs 220.00-232.00; 70-80 lbs 207.00usage included 92.5 percent for alcohol and 7.5 percent for other purposes. Corn consumed for beverage alcohol totaled 6.42 million bush-208.00; 100-115 lbs 140.00-167.00. Good 1-2 hair 50 lbs 185.00-220.00; els, up 19 percent from September 2023 and up 40 percent from Octopkg 88 lbs 157.00. Slaughter ewes Utility and Good 1-3 hair 80-140 lbs 80.00-85.00. Cull and Utility 1-2 hair 100-125 lbs 64.00-75.00. Slaughter bucks 1-2 pkg 145 lbs 142.00; 170-195 lbs 112.00-122.00. ber 2022. Corn for fuel alcohol, at 461 million bushels, was up 7 percent from September 2023 and up 3 percent from October 2022. Corn Replacement ewes Small and Medium 1-2 hair 1-2 yrs 77-85 lbs exp 180.00-207.00; 2-4 yrs 88 lbs exp 169.00; 2-4 yrs 108 lbs spr 126.00. consumed in October 2023 for dry milling fuel production and wet milling fuel production was 92.0 percent and 8.0 percent, respectively. GOATS: Feeder kids Selection 1 30-50 lbs 255.00-310.00. Selection 2 Dry mill co-product production of distillers dried grains with solubles 30-45 lbs 217.00-245.00. Selection 3 20-45 lbs 135.00-185.00, pygmies (DDGS) was 1.80 million tons during October 2023, up 6 percent 135.00-187.00. from September 2023 and up 3 percent from October 2022. Distillers Slaughter kids Selection 1 50-70 lbs 254.00-272.50. Selection 2 50-60 lbs 207.00-242.00; 60-70 lbs 237.00-250.00; 70-80 lbs 202.50-210.00. wet grains (DWG) 65 percent or more moisture was 1.38 million tons in October 2023, up 5 percent from September 2023 but down 1 per-Slaughter nannies/does Selection 1-2 pkg 39 lbs pygmies 170.00; 60-70 lbs 112.00-125.00, pygmies 102.00-122.00; pkg 70 lbs 130.00, thin 50.00; cent from October 2022. 80-145 lbs 87.00-131.00. Slaughter bucks/billies Selection 1-2 pkg 52 lbs pygmies 110.00; 80-90 lbs 150.00-205.00; 130 lbs 110.00-142.00; pkg 175 lbs 205.00. Wethers Wet mill corn gluten feed production was 265,908 tons during October 2023, up 8 percent from September 2023 but down 1 percent from Selection 1-2 pkg 102 lbs 240.00; Wether kids Selection 2 70-80 lbs 230.00-240.00. October 2022. Wet corn gluten feed 40 to 60 percent moisture was 212,424 tons in October 2023, up 8 percent from September 2023 and Replacement nannies/does Selection 1-2 >6 yrs 143 lbs exp 155.00. up 2 percent from October 2022 Families Selection 1-2 4-6 yrs 82 lbs exp with <20 lb kids 250.00 per family. Explanatory Notes: Stage - Represents estimated lambing/kidding period (Open, Exp=exposed, Bred, Fall = Sep-Nov, Win = Dec-Feb, Spr = Mar-May, Sum=Jun-Aug; w/s = wooled and shorn; /hd= per head; /fam=per family All price CWT unless otherwise noted. **MISSOURI DROUGHT MONITOR** D0 D1 D2 <u>D3</u> **D4** Date None 11/28/23 13.70 19.83 42.15 23.41 0.91 0.0 11/21/23 17.23 23.83 36.44 21.59 0.91 0.0 11/29/22 18.97 40.83 31.31 8.41 0.48 0.0 Reflects percentage of Missouri impacted by drought. D0 Abnormally Dry; D1 Moder-ate Drought; D2 Severe Drought; D3 Extreme Drought; D4 Exceptional Drought **MISSOURI CROP PROGRESS AND CONDITION** Week Ending 2018-2022 NATIONAL DIRECT DELIVERED FEEDER PIG REPORT 12/01/23 Receipts: 107,793 Week ago: 98,497 Year Ago: 110, Average 11/26/23 11/19/23 11/26/22 Year Ago: 110,866 92 91 Winter wheat emerged 81 82 Early weaned pigs and Feeder pigs steady. Early weaned pigs 10-12 lbs. basis: Cash 45,189 head 18.00-36.00, weighted average 30.39 Formula 50,531 head 32.75-64.91, weighted average 44.46 This is the final weekly Missouri Crop Progress and Condition report Feeder pigs 40 pounds basis: Cash 12,073 head 36.00-49.00, weighted for 2023. Monthly reports will be released January through March. average 43.66 with weekly reports resuming in April 2024. NATIONAL DAILY DIRECT PRIOR DAY HOG REPORTS FOR 12/01/23 **MISSOURI WEEKLY HAY SUMMARY 11/30/23** The first snow of the season fell over the northern half of the state this BARROWS AND GILTS (Carcass Basis): 3,571 head

past week unofficially kicking of the feeding season for many producers. Despite the few inches of snow the state continues to remain dry with near 87 percent of the state in drought status. Hay movement has picked up a bit with trucks being a common sight on the roads again. Hay prices are steady, the supply of hay is light to moderate and demand is moderate. The Missouri Department of Agriculture has a hay

MISSOURI WEEKLY DIRECT SLAUGHTER CATTLE REPORT 12/01/23 Weekly Receipts: 240 Week ago: 0 Year ago: 36

Weekly Receipts: 240 Week ago: 0 Year ago: 360 Trading as of Friday morning, flat dressed sales 5.00 lower and grid dressed sales 3.00 lower.

<u>LIVE STEERS & HEIFERS:</u> No sales reported

Click here for the current <u>National Crop Progress</u> Click here for the current <u>Missouri Crop Progress</u> The current hay directory can be found at: <u>Hay Directory</u>.

DRESSED STEERS & HEIFERS: 2 loads flat Thu 275.00

<u>GRADE AND WEIGHT (Grid</u>): 2 loads late late Fri 282.00; 2 loads Thu 283.00

Mixed grass - Fair 50.00-100.00 per large round bale Wheat straw - 4.00-7.00 per small square bale

Mixed grass - Good/Premium 150.00-225.00

Alfalfa - Premium 200.00-250.00

Alfalfa - Fair 125.00-150.00

Please Note: The above volumes (tonnage, acres, and bales) listed are for confirmed trades only, it does not include estimated volume (tonnage) for bids or offers to the trade. List your hay for sale at: <u>Hay Listing Online Form</u>. Explanation of Hay Quality Guidelines: <u>Hay Quality Designation Guidelines</u>. Glossary of Terms: <u>Livestock</u>, <u>Poultry</u>, <u>& Grain Hay Terms</u>

Mixed grass - Fair/Good 100.00-175.00, small square 5.00-8.00 per bale

directory at https://apps.mda.mo.gov/haydirectory or visit the University

of Missouri Extension feed stuff finder at https://feedstufffinder.org

Alfalfa - Supreme 250.00-300.00, small square 10.00-15.00 per bale

Alfalfa/grass mix - Good/Premium small square 5.00-10.00 per bale

Alfalfa - Good 150.00-200.00, small square 5.00-10.00 per bale